

New York State Department of Taxation and Finance

Resident Income Tax Return

New York State ● City of New York ● City of Yonkers

IT-201-I Instructions

Instructions for Form IT-201

(for full-year New York State residents only)

New for 2002

(see page 4 for more detailed information)

- Standard deduction for filing status 2 and filing status 5 increased to \$14,200
- Earned income credit increased
- College tuition credit or itemized deduction increased
- Tax relief for victims of the 9/11 terrorist attacks
- Government deferred compensation plans eligible for pension and annuity income exclusion

- Add-back of QEZE credit for real property taxes
- Residential fuel oil storage tank credit extended one year; requirements for claiming credit revised
- New long-term care insurance credit available
- Designate someone (third-party designee) to discuss your tax return with the Tax Department
- New location for your peel-off label



Think e-file... It's easy, fast, and safe.

See page 10 and log on to **www.tax.state.ny.us/elf** for more information.

This booklet also contains:

- Instructions for Form IT-201-ATT, Itemized Deduction, and Other Taxes and Tax Credits
- Instructions for Form IT-200, Resident Income Tax Return (see pages 47 through 53)
- Instructions for Form IT-214, Claim for Real Property Tax Credit for Homeowners and Renters
- Instructions for Form IT-215, Claim for Earned Income Credit
- Instructions for Form IT-216, Claim for Child and Dependent Care Credit
- Instructions for Form IT-272, Claim for College Tuition Credit for New York State Residents
- Form IT-2104, Employee's Withholding Allowance Certificate and Instructions

From Commissioner Arthur J. Roth:

During the last year, New Yorkers have faced a series of challenges that has shown the indomitable spirit of the Empire State. We should all be proud of the way we have worked together to weather those challenges and move ahead.

At the Department of Taxation and Finance, those challenges have served to strengthen our resolve to provide you, our customers, with the highest level of service possible as we work to administer the tax policies that have done so much for the economic resurgence of New York State.

Those policies have resulted in the creation of hundreds of thousands of new, private sector jobs in the state and historic tax cuts that will result in tax savings of \$100 billion when fully implemented.

Included in the most recent tax cuts are an expansion of the earned income credit, an increase in the college tuition credit, and a continued reduction in the personal income tax "marriage penalty."

In recognizing the special challenges faced by the families of the victims of the terrorist attacks of September 11, 2001, New York State is also offering special tax relief for the estates of those victims. Specific information concerning that tax relief is available on the Department's Web site – www.tax.state.ny.us – or by calling our toll-free hotline — 1 800 CALL TAX — to speak with one of our customer service representatives.

We have also continued to upgrade the level of electronic services that we are able to provide to taxpayers. I believe our Web site is among the

best of any state taxing entity in the nation. We have also seen the number of tax returns filed electronically continue to grow, increasing to more than 1.8 million returns in the 2001 filing season. I urge you to consider electronically filing your return this year; it's quicker and easier than filing a paper return and is nearly error-free. You will also receive your refund in about half the time than if you had filed a paper return. For the first time electronic filers this year will also be able to sign their return electronically, eliminating the need to file a separate paper signature.

Finally, I am proud to inform you that we will once again this year be including Publication 40, *Missing Children and Young Adults*, inside our IT-200-P and IT-201-P resident tax packets. That publication, conceived last year in partnership with the New York State Division of Criminal Justice Services, has already received accolades from across the country and contains important tips and information to help protect our vulnerable youth. If you would like to order a copy of Publication 40, see *Need help?* in these instructions. Please take a moment to read this special insert. The information it contains could help save a life.

Sincerely

Arthur J. Roth Commissioner

How to avoid mistakes that slow down the processing of your return and refund:

- Use your preprinted peel-off label.
 The peel-off label located inside your income tax packet is designed to speed processing and prevent common errors that may delay refund checks. But do not attach the label until you have completed and checked your return. See Step 5 on page 37 of these instructions.
- Make sure you enter your social security number(s) in the boxes to the right of your name(s) on the front of the return.

The peel-off label no longer displays your social security number(s). You (and if married, your spouse, whether filing a joint return or married filing separately) must enter your social security number(s) in the boxes in the top right corner of Form IT-201, whether or not you are using the preprinted peel-off label.

- Be sure to mark an X in either the Yes or No box at item B.
 - Item B asks whether or not you can be claimed as a dependent on another taxpayer's federal return. Be sure to mark an \boldsymbol{X} in either the \boldsymbol{Yes} or \boldsymbol{No} box, especially if you are single, since the answer determines the amount of standard deduction allowed.
- Public employee 414(h) retirement contributions must be entered on line 20.

If you are a Tier 3 or Tier 4 member of the New York State and Local Retirement Systems (including the New York State Employees' Retirement System and the New York State Police and Fire Retirement System), New York State Teachers' Retirement System, or an employee of the State or City University of New York who belongs to the Optional Retirement Program or any tier member of the New York City

Employees' Retirement System, the New York City Teachers' Retirement System, the New York City Police Pension Fund, the New York City Fire Department Pension Fund, or a member of the Manhattan and Bronx Surface Transit Operating Authority (MABSTOA) pension plan, you must enter the amount of public employee 414(h) retirement contributions you made in 2002 on line 20.

 New York City IRC 125 flexible benefits program must be entered on line 22.

IRC section 125 amounts deducted or deferred from your salary under a flexible benefits program established by the city of New York and certain other New York City public employers must be entered on line 22 of Form IT-201.

Check the New York standard deduction table on page 26 and make sure that you have claimed the correct standard deduction for your filing status on line 34.

For example, do not claim a head of household filing status and then claim a standard deduction for a single or married filer.

exemption worksheet on page 26 and enter the line e number on line 36.

Some taxpayers make the mistake of entering the number of exemptions that they claimed on their federal return on line 36 of their Form IT-201. In general, federal exemptions include both personal and dependent exemptions. However, only dependent exemptions are allowed on your New York State return. The value of each New York dependent exemption is \$1,000. To ensure that you receive credit for the

correct number of New York dependent exemptions, complete the worksheet on page 26 of these instructions before making an entry at line 36 of your return.

- Use the correct New York tax table.

 Be sure you are using the correct tax table to look up your tax; some taxpayers erroneously use the city tax table to determine their state tax, and vice versa. (The state tax table is on red pages 65 through 72.)
- Enter your refund or amount you owe on the correct line of your return. Taxpayers sometimes enter the amount they owe on the refund line (line 70) instead of on the amount you owe line (line 72). The taxpayer then expects a refund, when in fact he or she owes tax. This will result in a bill for the tax owed plus interest and possible penalty. This situation can be avoided by making sure that if you owe tax, you enter the amount owed on the correct line and pay this amount when you file your return.
- Amount applied to 2003 estimated tax.

If you elect to apply all or part of the amount overpaid to your 2003 estimated tax, that election generally **cannot** be changed after April 15, 2003.

 Nonobligated spouses should attach Form IT-280 to their returns.

If you are a nonobligated spouse who is filing Form IT-280 to disclaim your spouse's debt, use the original Form IT-280. Do not use a photocopy. To order Form IT-280, see *Need help?* on the back cover.

• If you do not need a tax packet:

If you use a paid preparer, or if you use computer software to prepare your return, or if for any other reason you do not need a tax packet mailed to you for next year's taxes, please mark an **X** in the box at item C of your Form IT-201. By marking this box, you will help us reduce printing and mailing costs.

Americans with Disabilities Act

In compliance with the Americans with Disabilities Act, we will ensure that our lobbies, offices, meeting rooms and other facilities are accessible to persons with disabilities. If you have questions about special accommodations for persons with disabilities, please call the information numbers under *Need help?* on the back cover.

Table of contents 3

Commissioner's message front cov	
How to avoid mistakes (inside front cover	NYS
Liabliabte for tox year 2002	NYS
Highlights for tax year 2002	City
General information	5 Volunta
Who must file	5 Paymen
Residents of NY State, NY City, and Yonkers	5 NYS
Nonresidents of Yonkers	5 NYS
Partnerships/limited liability companies	5 Rea
Estates and trusts	5 Coll
Homeowners and renters	5 City
Farmers' school tax credit	5 Amount
College tuition credit	
Earned income credit	
Child and dependent care credit	
City of New York school tax credit	
· · · · · · · · · · · · · · · · · · ·	
Deceased taxpayers	
Innocent spouse relief Members of the armed forces	
	•
Nonresidents and part-year residents	
Resident, nonresident and	Steps 4 thi
part-year resident defined	7 Peel-off
Electronic services	taxp
Your rights under the Tax Law	
Which form to file	
E-file	
Other forms you may have to file	II NV State
When to file	12 Adii
Extension of time to file	College
Statute of limitations	Wo
Where to file	
Private delivery services	
Reminders	13 Other to
Interest and penalties	Non
Privacy notification	Refu
	— Clai
Steps 1, 2 and 3 for preparing your return	
Line instructions for Form IT-201	Line instr
	In alm alia
Filling in your tax return	10
Items A, C, D, and E	
Federal income and adjustments (lines 1-18)	1 11101140110
Simplified instructions with worksheet	1 1115111163110
NY adjustments/NY adjusted gross income	
New York additions (lines 19-22)	19 New York
Public employee 414(h) retirement	City of Ne
contributions (line 20)	'' ' ' ' ' ' ' ' ' ' ' ' ' ' ' ' ' '
College choice tuition savings distributions	
NY City IRC 125 amounts; A-19 (line 22)	
New York subtractions (lines 25-30)	
Pensions of NYS, local & federal govts	
Pension and annuity income exclusion	22 Index to i
College choice tuition savings deduction/	
earnings distributions	22 Nood bol
Tax computation, credits, and	Need help
other taxes (lines 34-54)	l Deceluie
Standard or itemized deduction	
Standard deduction table	26

	26
NYS tax computation: worksheets 1 and 2	
NYS household credit tables	
City of NY household credit tables Yonkers worksheet	
Voluntary gifts/contributions (line 56) 31 and	
Payments and refundable credits (lines 58-67)	
NYS child and dependent care credit (line 58)	
NYS earned income credit (line 59)	
Real property tax credit (line 60)	
College tuition credit (line 61)	32
City of NY school tax credit (line 62)	
Amount overpaid/Your refund (lines 69-73)	
Collection of debts from your refund (line 70)	
Disclaiming of spouse's debt (line 70)	
Direct deposit (lines 70a, b, and c)	
Estimated tax/estimated tax penalty 34/ Pay your taxes by credit card	
Amount you owe	
Third-party designee	
- Time party assignes	_
Steps 4 through 9 for preparing your return Peel-off label, social security numbers, death of taxpayer, receive your refund, sign your return Return assembly, checklist, preaddressed envelope	37
Line instructions for Form IT 201 ATT	_
Line instructions for Form IT-201-ATT NY State itemized deduction (lines 1-16)	
Adjustment worksheets 1, 2, 3, and 4	
College tuition itemized deduction (line 15)	
Worksheet 5	
WOIRSIICCE 5	41
Other New York State taxes (lines 17-36)	42
Other New York State taxes (lines 17-36) Other city of New York taxes (lines 37-41)	42 43
Other New York State taxes (lines 17-36) Other city of New York taxes (lines 37-41) Other tax credits (lines 42-82)	42 43 43
Other New York State taxes (lines 17-36)	42 43 43 43
Other New York State taxes (lines 17-36)	42 43 43 43 45
Other New York State taxes (lines 17-36)	42 43 43 43 45
Other New York State taxes (lines 17-36)	42 43 43 43 45 46
Other New York State taxes (lines 17-36)	42 43 43 45 46 47
Other New York State taxes (lines 17-36)	42 43 43 45 46 47
Other New York State taxes (lines 17-36)	42 43 43 45 46 47 54
Other New York State taxes (lines 17-36)	42 43 43 45 46 47 54 57
Other New York State taxes (lines 17-36)	42 43 43 45 46 47 54 57
Other New York State taxes (lines 17-36)	42 43 43 45 46 47 54 57 65 73
Other New York State taxes (lines 17-36)	42 43 43 45 46 47 54 57 65 73
Other New York State taxes (lines 17-36)	42 43 43 45 46 47 54 57 59 65 73 81
Other New York State taxes (lines 17-36)	42 43 43 45 46 47 54 57 59 63 65 73 81

4 Form IT-201 highlights for tax year 2002

Visit our Web site at www.tax.state.ny.us for up-to-the-minute information on New York State tax matters, including matters that may affect your New York State personal income tax return.

Standard deduction

The standard deduction for married filing jointly and qualifying widow(er) is increased to \$14,200. There is no change to the standard deduction for the other filing statuses.

New York State earned income credit increased
 The New York State earned income credit is increased from 25% of the federal earned income credit to 27.5% of the federal credit.

College tuition credit or itemized deduction increased

- The deduction is allowed for 50% of tuition payments made during the tax year. However, the deduction is limited to \$5,000.
- The credit amount is (1) 4% of the deduction amount, if the tuition expense is \$5,000 or more, or (2) 50% of the lesser of the deduction or \$200, if tuition expense is less than \$5,000.

Tax relief for victims of the September 11, 2001, terrorist attacks

The New York State, New York City, and Yonkers income tax liabilities of those who died as a result of the September 11, 2001, terrorist attacks against the United States are generally erased for tax years beginning in 2000 and all later years up to and including the year of death. For information regarding the tax relief provided for these victims, see new Publication 59, New York State Tax Relief for Victims of Terrorist Attacks.

Distributions from government (IRC section 457) deferred compensation plans

Distributions from government (IRC section 457) deferred compensation plans, after December 31, 2001, will be eligible for the pension and annuity income exclusion. See instructions for line 28 on page 22.

• Add-back of QEZE credit for real property taxes If a QEZEs eligible real property taxes are subsequently reduced, you must add back, in the year in which the order for the reduction is issued, the difference between the amount of the credit originally allowed for the taxable year and the amount of the credit determined based upon the reduced eligible real property taxes. For more information, see page 42 and Form IT-604, Claim for QEZE Credit for Real Property Taxes and QEZE Tax Reduction Credit.

Residential fuel oil storage tank credit

The residential fuel oil storage tank credit has been extended for an additional year (2003), and the requirements for claiming the credit for residential fuel oil storage tanks removed or permanently closed after March 31, 2002, have been changed.

If an unprotected fuel oil storage tank is removed or permanently closed after March 31, 2002, but before

January 1, 2003, the tank that was removed or permanently closed must be replaced with a new residential fuel oil storage tank in order to qualify for the credit. The credit is equal to the lesser of the total cost of tank removal or permanent closure **and** replacement, or \$500. For more information, see page 45 and Form IT-254, Claim for Residential Fuel Oil Storage Tank Credit.

Long-term care credit

A new long-term care insurance credit is available for tax years beginning on or after January 1, 2002. The credit is equal to 10% of the premiums paid during the tax year for the purchase of or for continuing coverage under a qualifying long-term care insurance policy. The credit may be carried over to future tax years. The subtraction modification previously allowed has been repealed. For more information, see new Form IT-249, *Claim for Long-Term Care Insurance Credit*.

Third-party designee

If you want to authorize a friend, family member, or any other person (third-party designee) you choose to discuss your 2002 tax return with the New York State Tax Department, mark an \boldsymbol{X} in the Yes box in the Third-party designee area on the back page of your Form IT-201 and enter the information requested. For more information, see page 36.

New location for your peel-off label

If you received a 2002 income tax packet in the mail, you'll notice that the location of your personalized preprinted peel-off label has been changed. It can now be found on a new insert located inside your income tax packet. Please use your peel-off label; it is designed to speed processing and to prevent common errors that could delay your refund check.

Who must file

New York residents

You must file a New York State resident return if you meet any of the following conditions:

- You have to file a federal return.
- You did not have to file a federal return but:

your federal filing status would have been: and you had federal adjusted gross income (plus New York additions)* of more than:

single, and you can be claimed as a dependent on another taxpayer's federal return

..... \$3,000

single, and you cannot be claimed as a dependent on another taxpayer's federal return **or**

married filing joint return **or** married filing separate return **or**

head of household or

qualifying widow(er) \$4,000

*(New York additions are explained on pages 19 through 21 of these instructions; see the federal instructions to find your filing status and figure your federal adjusted gross income.)

- You want to claim a refund of any New York State, city of New York, or city of Yonkers income taxes withheld from your pay.
- You want to claim a refund of any of the following New York State, city of New York, or city of Yonkers credits:
 - New York State earned income credit;
 - New York State child and dependent care credit;
 - · Farmers' school tax credit;
 - Investment credit for new businesses;
 - Empire zone (EZ) investment tax credit and EZ employment incentive credit for new businesses;
 - Financial services industry (FSI) investment tax credit for new businesses;
 - Financial services industry EZ investment tax credit and EZ employment incentive credit for new businesses;
 - EZ wage tax credit for new businesses;
 - ZEA wage tax credit for new businesses;
 - Qualified emerging technology company (QETC) employment credit for new businesses;
 - Industrial or manufacturing business (IMB) credit for energy taxes;
 - College tuition credit;
 - QEZE credit for real property taxes; or
 - Claim of right credit (New York State, city of New York, and city of Yonkers).
- You are subject to the minimum income tax.
- You are subject to the separate tax on lump-sum distributions.

Did you use federal Form 8814 or federal Form 8615 to report your child's investment income?

If you elected to file federal Form 8814 with your federal return, the amount of your child's investment income over \$1,500 that was included in your federal gross income will be reported on your New York return and taxed at your rate. In this case, you will not file a New York return for your child. However, it will be to your advantage to file a New York return for your child since there will not be any New York tax on the first \$3,000 of your child's investment income. To qualify for filing a New York return for your child, you must first file a federal Form 8615 (instead of federal Form 8814) to report your child's investment income.

Residents of New York City and Yonkers

If you were a New York City or Yonkers resident for the tax year and you have to file a New York State return, report your New York City income tax or your Yonkers resident income tax surcharge on your state return.

Nonresidents of Yonkers

If you were not a Yonkers resident for 2002 but you earned wages or self-employment income from within the city of Yonkers, and you have to file a New York State income tax return, you must also file Form Y-203, City of Yonkers Nonresident Earnings Tax Return.

If you are married, you cannot file jointly on Form Y-203. If you each have taxable earnings, you must each file a separate Form Y-203. Form Y-203 is due at the same time as your state return and must be attached to it. For more information, see the instructions for Form Y-203.

Partnerships/limited liability partnerships or companies

Partnerships, limited liability partnerships (LLPs) and limited liability companies (LLCs), limited liability investment companies (LLICs) and limited liability trust companies (LLTCs) that are treated as partnerships for federal purposes are not subject to the New York State personal income tax, but individual members of the partnerships are.

If your partnership has a partner who is a New York State resident, or if the partnership has any income from New York State sources, it must file Form IT-204, *Partnership Return*. If you were a partner, transfer your share of income or loss, deductions and adjustments from Form IT-204 to your Form IT-201. If your partnership carried on a business in New York City, it may also be required to file Form NYC-204, *City of New York Unincorporated Business Tax Partnership Return*.

Since New York State does not administer the New York City unincorporated business tax, do not file your NYC-204 with your state return.

How to get New York City forms

If you need to get tax forms and instructions from the NYC Department of Finance, you can access the NYC government Web site at

http://www.nyc.gov/finance

You can also get forms by calling *New York City Tax Fax* at (718) 935-6114 from the telephone connected to your fax machine or modem (24 hours a day, 7 days a week); or by using the *Access Finance Kiosk* to print the forms you need (for hours and locations, call (718) 935-6736 and select message 143).

A CD-ROM is available for viewing and printing forms. To order, call (718) 935-6739 any time, or call *Taxpayer Assistance* at (718) 935-6000 weekdays from 9 a.m. to 4:30 p.m.

Estates and trusts

Estates and trusts are subject to the New York State personal income tax. The fiduciary for an estate or trust must file Form IT-205, Fiduciary Income Tax Return. Each beneficiary of an estate or trust must include his or her share of the estate or trust income on Form IT-201. For more information on responsibilities of beneficiaries, see Beneficiaries (estates and trusts) on page 18 of these instructions.

Homeowners and renters

If you are a New York State resident and if your household gross income was \$18,000 or less, you may be entitled to a state tax credit for part of the real property taxes or rent you paid during the year. Qualified persons 65 or older can claim a credit of up to \$375. For qualified persons under 65, the maximum credit is \$75. To claim the credit, complete Form IT-214, Claim for Real Property Tax Credit for Homeowners and Renters, and attach it to your return.

Even if you do not have to file an income tax return, you may still claim the real property tax credit by filing only Form IT-214. For more information, see Instructions for Form IT-214 on page 54 and Publication 22, General Information on New York State's Real Property Tax Credit for Homeowners and Renters.

Farmers' school tax credit

If you are engaged in the business of farming, you may be entitled to an income tax credit for the school district property taxes you paid. To see if you qualify and for more information, see the instructions for Form IT-217, Claim for Farmers' School Tax Credit, and Publications 51, Questions and Answers on New York State's Farmers' School Tax Credit, and 51.1, Update to Publication 51.

Who must file (continued)

Residents of New York State claiming the college tuition credit

If you paid qualified college tuition expenses, you may be eligible for either an itemized deduction or a credit on your New York State personal income tax return. For more information, see the instructions for line 61 on page 32 and the

Tuition Credit for New York State Residents.

Note: Tuition payments required for enrollment or attendance in a course of study leading to the granting of a post baccalaureate or other graduate degree do

instructions for Form IT-272, Claim for College

Residents of New York State claiming the earned income credit

not qualify for purposes of the college

tuition crédit or itemized deduction.

If you are a New York State resident and claimed a federal earned income credit, you may be entitled to a state earned income credit. To claim the credit, complete Form IT-215, Claim for Earned Income Credit, and attach it to your return. For more information, see page 57.

Residents of New York State claiming the child and dependent care credit

If you are a New York State resident and claimed the federal child and dependent care credit, you may be entitled to a state child and dependent care credit.

You may still be entitled to claim the state credit even if you did not claim the credit on your federal return or did not have to file a federal return. To be eligible to claim the credit,

complete Form IT-216, Claim for Child and Dependent Care Credit, and attach it to your return. For more information, see page 59.

New York City residents claiming the city of New York school tax credit

If you are a New York City resident or part-year resident and cannot be claimed as a dependent on another taxpayer's federal return, you are entitled to the city of New York school tax credit. The amount of the credit can be as much as \$125, depending on your filing status.

If you or your spouse (if married) are a part-year New York City resident and qualify to claim the city of New York school tax credit, you are allowed a portion of the above amounts.

See the instructions for line 62 on page 32.

Even if you do not have to file an income tax return, you may still claim the city of New York school tax credit by filing only Form NYC-210, Claim for City of New York School Tax Credit. For more information, see Form NYC-210. If you

are filing a tax return on Form IT-100, IT-200, IT-201, or IT-203, **do not** complete Form NYC-210; you claim the credit directly on your return (on Form IT-100, it is computed automatically for you).

Deceased taxpayers

If a taxpayer died before filing a return for 2002, the taxpayer's spouse or personal representative may have to file and sign a return for that taxpayer. A personal representative can be an executor, administrator or anyone who is in charge of the deceased taxpayer's property. If a taxpayer did not have to file a federal return but had New York State tax withheld, a New York return must be filed to get a refund. If a joint federal income tax return was filed for the deceased taxpayer and the surviving spouse, a joint New York State return can be filed on Form IT-200 or Form IT-201, depending on which federal form was filed. The filing due date is the same as if the taxpayer had lived. The person who files the return for the deceased taxpayer should write the taxpayer's first name and date of death in the area indicated at the top of the return.

If a fiduciary or court-appointed representative is filing a return claiming a refund for a deceased taxpayer, the fiduciary or representative must attach a copy of the certificate showing his or her appointment. If you are the surviving spouse, and the refund is not more than \$1,000, the refund will be issued to you. As the surviving spouse, if the refund is more than \$1,000, you must complete Form AU-281.17, Survivor's Affidavit. Others, such as a child, father or mother, brother or sister, or niece or nephew of the decedent, must attach Form AU-281.17 regardless of the refund amount. Call or write us for this form. See Need help? on the back cover of these instructions.

Innocent spouse relief

You may qualify for relief from full or partial tax liability on a joint return as an innocent spouse, if (1) there is an understatement of tax on a joint return because of an omission or error involving income, deduction, credit, or basis, (2) you can show that when you signed the return you did not know and had no reason to know of the understatement, and (3) taking into account all the facts and circumstances it would be unfair to hold you liable for the understated tax.

You may also request a separation of liability for any understated tax on a joint return if you and your spouse or former spouse are no longer married, or are legally separated, or have lived apart at all times during the 12-month period prior to the date of filing for relief. If you do not qualify as an innocent spouse or for separation of liability, you may qualify for equitable relief if you can show that, taking into account all the facts and circumstances, you should not be held liable for any understatement or underpayment of tax. See Form IT-285, Request for Innocent Spouse Relief (and Separation of Liability and Equitable Relief), for more information. Form IT-285 is used only for innocent spouse relief under the three circumstances stated above. Do not file Form IT-285 with your return.

If you want to disclaim your spouse's past-due support or a past-due legally enforceable debt

to the Internal Revenue Service (IRS) or a New York State agency because you do not want to apply your part of a joint refund or refundable credit to a debt owed solely by your spouse, use Form IT-280, Nonobligated Spouse Allocation. Form IT-280 must be completed and attached to the back of your original return when filed. (Also see Disclaiming of spouse's debt at line 70 on page 34.)

Members of the armed forces

If you are a member of the military and a New York State resident, the amount of your military pay that is subject to federal income tax is also subject to New York income tax.

If your permanent home (domicile) was in New York State when you entered the military but you were assigned to duty outside the state, you are still a New York State resident and must file a resident return even if you are presently serving outside New York State.

If your permanent home (domicile) was in New York State when you entered the military but you meet the conditions for nonresident status, your military pay is not subject to New York income tax.

If you are stationed in a foreign country when your return is due and you qualify for an automatic two-month extension of time to file your federal return, you are automatically granted a two-month extension of time to file your New York return. For more information, see Publication 361, New York State Income Tax Information for Military Personnel and Veterans.

City taxes — If you were a New York City or Yonkers resident when you entered the military and if your military pay is subject to New York State income tax, it is also subject to New York City or Yonkers taxes. However, if you meet the conditions for nonresident status, your military pay is not subject to the Yonkers nonresident earnings tax.

Nonresidents and part-year residents

If you were a nonresident of New York State and received income in 2002 from New York State sources, or if you moved into or out of New York State in 2002 (see *Resident, nonresident and part-year resident defined* on page 7), you must file Form IT-203, *Nonresident and Part-Year Resident Income Tax Return.* For more information, see the instructions for Form IT-203.

City taxes — If you changed your New York City or Yonkers resident status during the year, you must complete Form IT-360.1, *Change of City Resident Status*, and pay the New York City resident tax or a Yonkers resident income tax surcharge for the part of the year that you lived in New York City or Yonkers. For more information, see Form IT-360.1-I, *Instructions for Form IT-360.1*.

If you earned wages in the city of Yonkers or conducted a trade or business there (either as an individual or a member of a partnership) during the part of the year that you were not a Yonkers resident, you must complete Form Y-203, City of Yonkers Nonresident Earnings Tax Return, and pay any tax due. For more information, see Form Y-203-I, Instructions for Form Y-203.

Who must file (continued)

Resident, nonresident and part-year resident defined

You may have to pay income tax as a New York State resident even if you are not considered a resident for other purposes. For income tax purposes, your resident status depends on where you were domiciled and where you maintained a permanent place of abode during the taxable year.

In general, your domicile is the place you intend to have as your permanent home. Your domicile is, in effect, the state where your permanent home is located. It is the place you intend to return to whenever you may be away (as on vacation abroad, business assignment, educational leave, or military assignment)

You can have only one domicile. Your New York domicile is not changed until you can demonstrate that you have abandoned your New York domicile and established a new permanent domicile outside New York State.

A change of domicile must be clear and convincing. Easily controlled factors such as where you vote, where your driver's license and registration are issued, where your will is located or similar items are not the primary factors to be taken into consideration in determining where you are domiciled. To properly determine whether you have changed your domicile, you should first consider a comparison of your primary ties in both locations. For example, compare (1) the size, value, and nature of use of your first residence to the size, value, and nature of use of your newly acquired residence; (2) your employment and/or business connections in both locations; (3) the amount of time spent in both locations; (4) the physical location of items that have significant sentimental value to you in both locations; and (5) your close family ties in both locations. A change of domicile is clear and convincing only when your primary ties are clearly **greater** in the new location. When weighing your primary ties keep in mind that depending upon your overall lifestyle, some may weigh more heavily than others. It is the responsibility of the taxpayer to make available, if required by the Tax Department, documentation showing the necessary intention to effect a change of domicile.

If you move to a new location but intend to stay there only for a limited amount of time (no matter how long), your domicile does not change. For example, Mr. Green of ABC Electronics in Elmira, New York was temporarily assigned to the Atlanta, Georgia branch office for two years. After his stay in Atlanta, he returned to his job in New York. His domicile did not change during his stay in Georgia; it remained New York State.

If your domicile is New York State and you go to a foreign country because of a business assignment by your employer, or for study, research or any other purpose, your domicile does not change unless you show that you definitely do not intend to return to New York.

A permanent place of abode is a residence (a building or structure where a person can live) you permanently maintain, whether you own it or not, and usually includes a residence your husband or wife owns or leases. A place of abode is not permanent if you maintain it only during a temporary or limited period of time for a particular purpose.

Resident — You are a New York State resident if:

- a) Your domicile is not New York State but you maintain a permanent place of abode in New York and spend 184 days or more in New York during the taxable year.
 - However, if you are a member of the armed forces, and your domicile is not New York State, you are not a resident under this definition; or
- b) Your domicile is New York State. However, even if your domicile is New York, you are not a resident if you meet all three of the conditions in either Group A or Group B as follows:

Group A

- You did not maintain any permanent place of abode in New York State during the taxable year; and
- 2) You maintained a permanent place of abode outside New York State during the entire taxable year; and
- You spent 30 days or less in New York State during the taxable year.

Group B

- 1) You were in a foreign country for at least 450 days during any period of 548 consecutive days; and
- You spent 90 days or less in New York State during this 548-day period, and your spouse (unless legally separated) or minor children spent 90 days or less in New York during this 548-day period in a permanent place of abode maintained by you; and
- 3) During the nonresident portion of the taxable year in which the 548-day period begins, and during the nonresident portion of the taxable year in which the 548-day period ends, you were present in New York State for no more than the number of days which bears the same ratio to 90 as the number of days in such portion of the taxable year bears to 548. This condition is illustrated by the following

Number of days in the nonresident portion × 90 = 548

Maximum number of days allowed in New York State

Nonresident — You are a New York State nonresident if you were not a resident of New York State for any part of the year.

Part-year resident — You are a New York State part-year resident if you meet the definition of resident or nonresident for only part of the year.

For the definition of a New York City or Yonkers resident, nonresident, and part-year resident, see the definitions of a New York State resident, nonresident, and part-year resident above, and substitute New York City or Yonkers in place of New York State.

For more information on nonresidents and part-year residents, see the instructions for Form IT-203.

Electronic Services

We invite you to visit our Web site at www.tax.state.ny.us to learn about our growing list of Electronic Services.

E-file your income tax return.



- Determine which income tax form to file.
- Find forms and instructions.
- Pay your income taxes by credit card.
- Apply for an income tax installment payment agreement.
- Apply for an automatic extension of time to file your return.
- Check the status of your income tax refund.
- Review your estimated tax account balance.
- Receive updates from our subscription service.

Stay tuned for more innovative Electronic Services from the New York State Tax Department ...

www.tax.state.ny.us

Your rights under the -Tax Law

The Taxpaver Bill of Rights requires, in part, that the Tax Department advise you, in writing, of your rights and obligations during an audit, when appealing a Tax Department decision and when your appeal rights have been exhausted and you need to understand enforcement capabilities available to the Tax Department to obtain payment. For a complete copy of the information contained in all of these statements, you may request Publication 131, Your Rights and Obligations Under the Tax Law. For a copy of Publication 131, see Need help? on the back cover of these

Federal/state tax agreement

Under authority of federal and New York State laws, the New York State Department of Taxation and Finance and the Internal Revenue Service have entered into a federal/state agreement for the mutual exchange of tax information.

Which form to file



You may be eligible for free *e-file*!!

E-file is faster and more accurate than paper filing, and now, if you qualify, it may be free. Several tax preparers and tax preparation software providers are offering free or

discounted e-filing. You may also be able to file your return over the Internet. For more details, visit our e-filing Web site at:

www.tax.state.ny.us/elf

If the federal income tax return you filed was:

And you were a full-year resident of New York State, file your New York income tax return on:

Form... 1040EZ or you used Telefile Form IT-100 if you want us to figure your tax and, if applicable, the earned income credit, the New York State child and dependent care credit, or the city of New York school tax credit,

Form IT-200 if you want to figure your tax yourself or claim the real property tax credit (see Homeowners and renters on page 5) or you want to disclaim a spouse's debt (see Collection of debts from your refund, page 34) or you want to claim the New York State earned income credit (see page 32), the city of New York school tax credit (see page 32), the New York State child and dependent care credit (see page 32), or the college tuition credit (see page 32).

Form . . . 1040A

Form IT-100 if you want us to figure your tax and, if applicable, the earned income credit, the New York State child and dependent care credit, or the city of New York school tax credit, and you did not have IRA distributions, pension or annuity income, social security benefits, or capital gain distributions included in your federal adjusted gross income. (You must use Form IT-200 if you are married and filing a separate federal return and you did not have IRA distributions, pension or annuity income, social security benefits, or capital gain distributions included in your federal adjusted gross income.)

or

Form IT-200 if you want to figure your tax yourself and you did not have IRA distributions, pension or annuity income, social security benefits, or capital gain distributions included in your federal adjusted gross income, or you want to claim the real property tax credit (see Homeowners and renters on page 5) or you want to disclaim a spouse's debt (see Collection of debts from your refund, page 34) or you want to claim the New York State earned income credit (see page 32), the New York State child and dependent care credit (see page 32), the city of New York school tax credit (see page 32), or the college tuition credit (see page 32).

Form 1040

Form IT-201 (but see Can you file Form IT-200 instead of Form IT-201? to the right).

_	П		
_	_	_	

Can you file Form IT-200 instead of Form IT-201?

Even though you filed federal Form 1040, you should file New York's shorter return, Form IT-200, instead of Form IT-201 if:

you itemized your deductions on federal Form 1040, but your New York standard deduction is larger than your New York itemized deduction (use the worksheet below) and you do not elect to claim the college tuition itemized deduction (see **Worksheet 5**, College tuition itemized deduction, on page 41); and



Worksheet for figuring which deduction is larger

b.

a. Total itemized deductions from federal Schedule A, line 28 a. -

b. State, local, and foreign income taxes from federal Schedule A, lines 5 and 8

c. Subtract line b from line a

d. Enter the standard deduction that applies to your filing status:

 Single and can be claimed as a dependent \$3,000

• Single and **cannot** be claimed as a dependent 7,500

Married filing joint return 14,200Married filing

separate return 6,500

• Head of

household 10,500
• Qualifying

than line d, your tax will be less if you file Form IT-201 and take the itemized deduction. If you itemize your deductions on federal Form 1040, fill in lines 1 through 16 of Form IT-201-ATT. If any of the other adjustments to federal itemized deductions apply to you (see pages 39 and 40 of these instructions), adjust line c appropriately.

your income was only from wages, interest, dividends, taxable refunds, credits or offsets of state and local income taxes or unemployment compensation; and

your adjustments to income are only for IRA deductions, public employee 414(h) retirement contributions, IRC 125 amounts deducted or deferred from your salary under a flexible benefits program established by the city of New York and certain other New York City public employers, interest income on U.S. government bonds or taxable refunds, credits or offsets of state and local income taxes; and

your taxable income is less than \$65,000; and

your only New York State tax credits are the child and dependent care, household, earned income, college tuition, or real property tax credits; and

your only city of New York credits are the city of New York household credit and the city of New York school tax credit; **and**

your only other income taxes are full-year New York City or Yonkers income taxes;

you did not make estimated tax payments, you do not need to extend the time to file your return, and you are a calendar-year filer.

Which form to file (continued)

No matter which federal form you filed, you must use New York Form IT-201 if:
You have IRA distributions, pension or annuity income, social security benefits, or capital gain distributions included in your federal adjusted gross income.
You have any of the following New York adjustments to income: subtractions for taxable social security benefits, pension and annuity income exclusion, allowable contributions to a tuition savings account established under the New York State college choice tuition savings program, and any withdrawal from a New York State college choice tuition savings program account (the subtraction for interest income on U.S. government bonds can be made on all New York returns); additions to income for interest income on state and local bonds and obligations (but not those of New York State and local governments within the state), a nonqualified withdrawal from a New York State college choice tuition savings program account, and the accelerated cost recovery system (ACRS) deduction. For information on all New York adjustments on page 18.
☐ You can claim any of these New York State tax credits: — resident credit — accumulation distribution credit
defibrillator credit OEZE tax reduction credit
investment credits
special additional mortgage recording tax credit carryover
 solar and wind energy credit carryover
 empire zone (EZ) credits (including zone equivalent areas)
historic barns credit
 farmers' school tax credit QETC employment credit and capital tax credit
IMB credit for energy taxes
— claim of right credit
 employment of persons with disabilities credit
alternative fuels credit
solar electric generating equipment credit
fuel oil storage tank credit
green building credit
 low income housing credit long-term care insurance credit
 — Represent the control of the control
You can claim the credit for city of New York unincorporated business tax paid. The New York State household credit, earned income credit, child and dependent care credit, city of New York household credit, and city of New York school tax credit can be claimed on all

returns. The real property tax credit can be claimed only on Forms IT-200

and IT-201.

nued)
You are subject to any of these taxes: — minimum income tax
 separate tax on lump-sum distributions
 add-back of investment credit on early dispositions
 part-year city of New York resident tax
 part-year city of Yonkers resident income tax surcharge
 add-back of EZ investment tax credit
 add-back of financial services industry investment tax credit on early dispositions
 add-back of financial services industry EZ investment tax credit and EZ employment incentive credit on early dispositions
 add-back of EZ capital tax credit
 add-back of resident credit for taxes paid to a province of Canada
 add-back of farmers' school tax credit
 add-back of alternative fuels credit
 add-back of QETC capital tax credit on early dispositions
 add-back of QEZE credit for real property taxes.
You are claiming a 2002 estimated tax payment or an overpayment credit from your 2001 return.
You want to apply any part of your 2002 overpayment to your estimated tax for 2003.
You were a New York State resident for all of 2002, but a New York City or Yonkers resident for only part of the year. For more information on change of city resident status, see IT-360.1-I, <i>Instructions for Form IT-360.1</i> .
You are filing for a taxable period other than the calendar year January 1, 2002, through December 31, 2002.

If you did not have to file a federal return but you must file a New York return, use your federal instructions to choose the federal form you would have filed if one had been required. Then use these instructions to choose your New York form. You will also need your federal instructions to determine your filing status, your income, adjustments to income, and the number of exemptions you may claim. If you need help, see *Need help?* on the back cover of these instructions.

☐ You need an extension of time to file your

return.

If you did not have to file a federal return but are required to file a New York State return, you may qualify for simplified filing. See page 17 of these instructions.

Separate returns are required for some married taxpayers who file a joint federal return. If one of you was a New York State resident and the other was a nonresident or part-year resident, you must each file a separate New York return. The New York State resident must use Form IT-200 or Form IT-201. The nonresident or part-year resident, if required to file a New York return, must use Form IT-203. However, if both of you choose to file as New York residents, you may file a joint New York State return; use Form IT-200 or Form IT-201. For the definition of resident, nonresident and part-year resident, see page 7. Some federal Form 1040 filers can use Form IT-200. See Can you file Form IT-200 instead of Form IT-201? on page 8.

Also, if you filed a joint federal return but are unable to file a joint New York return because the address or whereabouts of your spouse is unknown, you may be able to file a separate return. See *Line Instructions for Form IT-201*, Item A, on page 16.

Which form to file (continued)



Think e-file ... It's easy, fast, and safe.

E-file provides the fastest and most accurate processing of your return, an electronic acknowledgment that your return has been received, and the quickest way to get your refund, especially when

you use the direct deposit option. You can also *e-file* now and pay electronically later by electronic funds withdrawal from your bank account or by credit card. *E-file* is available through a paid preparer, from your home computer using New York State approved tax preparation software, or through the Internet (*e-file* may be offered as a free Internet service to certain filers). See below and log on to www.tax.state.ny.us/elf for more information.



You can file your income tax return electronically (e-file), using your personal computer and one of the many commercially available software packages, or you can choose to have a tax professional e-file your return for you.

E-filing is the fastest way to receive your refund, if you are entitled to one. The speed and accuracy of computers allow electronic returns to be processed faster than paper returns, and since all electronic returns are prepared using software programs that have been approved by the Tax Department, the possibility of errors and delays is greatly reduced. To receive your refund even faster, you can choose to have it deposited directly into your savings or checking account.

New for 2002

Taxpayers who e-file their 2002 New York State personal income tax returns may now fulfill their signature requirement by using a personal identification number (PIN), which is the equivalent of the handwritten signature used on a paper return. Using a PIN eliminates the need to file Form IT-201-E, Declaration for E-filing of Income Tax Return, and any accompanying wage and tax statements. Taxpayers can receive a PIN by going to the Tax Department's Web site at www.tax.state.ny.us and clicking on Electronic Services. You will be asked to enter your social security number and your federal adjusted gross income from a previous tax filing. If you are married filing a joint return, you and your spouse will each need a PIN to enter as your electronic signature when directed by your software provider or paid preparer.

The following forms may be e-filed:

- IT-200, Resident Income Tax Return
- IT-201, Resident Income Tax Return
- IT-201-ATT, Itemized Deduction, and Other Taxes and Tax Credits
- IT-203, Nonresident and Part-Year Resident Income Tax Return
- IT-203-ATT, Income Allocation and Itemized Deduction
- IT-203-B, Other New York State and City of New York Taxes and Tax Credits
- IT-203-C, Nonresident or Part-Year Resident Spouse's Certification
- IT-112-R, New York State Resident Credit
- IT-112.1, New York State Resident Credit Against Separate Tax on Lump-Sum Distributions
- IT-212, Investment Credit
- IT-212-ATT, Claim for Historic Barn
 Rehabilitation and Employment Incentive
 Credit
- IT-214, Claim for Real Property Tax Credit for Homeowners and Renters
- IT-215. Claim for Earned Income Credit
- IT-216, Claim for Child and Dependent Care Credit
- IT-217, Claim for Farmers' School Tax
 Credit
- IT-219, Credit for City of New York Unincorporated Business Tax
- IT-220, Minimum Income Tax
- IT-230, Separate Tax on Lump-Sum Distributions
- IT-272, Claim for College Tuition Credit for New York State Residents
- IT-280, Nonobligated Spouse Allocation

- IT-360.1, Change of City Resident Status
- IT-370, Request for Extension of Time to File
- IT-2105.9, Underpayment of Estimated Income Tax by Individuals and Fiduciaries
- Y-203, City of Yonkers Nonresident Earnings Tax Return.

Note: Not all software packages and preparers may be able to e-file these forms for 2002, so you should verify that the one you select can file the forms you need.

E-filed returns with a balance due may be paid by submitting a check or money order with Form IT-201-V, Payment Voucher for E-Filed Income Tax Returns, by credit card (see instructions on page 35), or by authorizing the Tax Department to withdraw the payment from your bank account (electronic funds withdrawal). Authorization and account information for electronic funds withdrawal must be included with your electronic return and cannot be changed once it is transmitted. To avoid interest and penalties, your check or money order must be mailed, credit card payment authorized, or electronic funds withdrawal made, by the filing deadline. The electronic funds withdrawal payment will be withdrawn on the date you indicated on your electronic return. If paying by check or money order, Form IT-201-V will be provided to you by your electronic tax professional or may be printed from your software.

For more information about New York State *e-file*, log on to **www.tax.state.ny.us/elf**

Other forms you may have to file

Form IT-2105, Estimated Income Tax Payment Voucher

The total amount you must pay for 2003 through withholding and estimated tax is the lesser of:

- 1. 90% of the tax shown on the 2003 return,
- 100% of the tax shown on the 2002 return (110% of that amount if you are not a farmer or fisherman and the New York adjusted gross income shown on that return is more than \$150,000 or, if married filing separately, more than \$75,000).
 - However, if you do not file a 2002 tax return, or your 2002 return did not cover all 12 months, item 2 above does not apply.

For more information, see the instructions for Form IT-2105.

You must pay estimated tax if you expect to owe at least \$300 of New York State or New York City or Yonkers tax after deducting tax withheld and credits you are entitled to

If you paid estimated tax for 2002 and filed a 2001 New York State income tax return, you will automatically receive a 2003 estimated tax packet in the mail. Included in your packet will be your account statement for tax year 2002. It will show the total amount recorded in your account as of the date shown on the statement. You can also check your account by accessing our Web site at

www.tax.state.ny.us and clicking on Electronic Services. Review this statement carefully. If you disagree with any of the information, complete Form IT-2105.1 and fax or mail it immediately. Fax: (518) 457-2249 or mail: NYS Tax Department, Estimated Tax Unit, Building 8, Room 200, W A Harriman Campus, Albany NY 12227. Do not use a pre-addressed peel-off label for this form.

If you do not receive your 2003 estimated tax packet by the date your first payment is due (generally April 15), call or write us for forms and instructions. See Need help? on the back

Estimated income tax for estates and trusts - Estates and trusts are required to make estimated tax payments. However, estates (and certain grantor trusts that receive the residue of the decedent's estate under the decedent's will) are exempt from paying estimated tax for the first two years after the decedent's death. Generally, an estate or trust must pay estimated tax if the estate or trust is expected to owe at least \$300 of New York State or New York City or Yonkers tax after deducting tax withheld and credits the estate or trust is entitled to claim for 2003.

A fiduciary of an estate or trust who makes an election to allocate any portion of the estate's or trust's estimated tax payment among the beneficiaries must file Form IT-205-T. For more information, see the instructions for Form IT-205

Notice to estimated tax filers

The Tax Department plans to begin mailing estimated tax vouchers in mid-February. Estimated tax filers can expect to receive their IT-2105 payment vouchers in late February or early March.

Form IT-201-ATT, *Itemized* Deduction, and Other Taxes and Tax Credits

Complete this form if you claimed itemized deductions on your federal return or are subject to any other New York State or New York City taxes. You must also use this form if you are claiming any New York State, New York City, or Yonkers credits other than the household credit(s), the child and dependent care credit, the earned income credit, the real property tax credit, the college tuition credit, or the city of New York school tax credit. For more information, see the Instructions for Form IT-201-ATT on page 39.

Form IT-220, Minimum Income

Complete this form if you have New York State tax preference items totaling more than your specific deduction of \$5,000 (\$2,500 if you are married and filing separately). The tax preference items are depreciation (pre-1987), intangible drilling costs, IRC section 1202 exclusion, and New York addition for restoration of net operating loss deduction. You may have to file Form IT-220 even if you are not required to file federal Form 6251, Alternative Minimum Tax - Individuals. For more information, see the instructions for Form IT-220.

Form IT-221, Disability Income Exclusion

Complete this form to figure the amount of your disability income that may be excluded from income on Form IT-201. To qualify, you must have retired due to permanent and total disability and you must not have reached age 65 when your tax year ended. If you claim this exclusion, the Physician's statement at the bottom of Form IT-221 may also have to be completed and signed by your doctor. For more information, see Form IT-221.

Form IT-230, Separate Tax on Lump-Sum Distributions

Complete Form IT-230 if you used federal Form 4972 to figure your federal tax on a lump-sum distribution from a qualified retirement plan. For more information, see the instructions for Form IT-230.

Form IT-399, New York State Depreciation Schedule

Complete this form if you are an individual, partnership, estate or trust to figure your New York depreciation deduction for property placed in service during taxable years beginning in 1981, 1982, 1983, and 1984. New York State does not allow ACRS depreciation for property placed in service (whether inside or outside New York State) during these years.

For property placed in service outside New York State for taxable years beginning after December 31, 1984, but before January 1, 1994, see addition A-13 on page 20.

Form IT-201-X, Amended Resident Income Tax Return

Generally, an amended return claiming credit for, or a refund of, an overpayment must be filed within three years of the date that the original return was filed, or within two years of the date the tax was paid, whichever is later. However, if you file an amended federal return showing a change in your taxable income, tax preference items, total taxable amount or capital gain or ordinary income portion of a lump-sum distribution, the amount of your earned income credit or credit for child and dependent care expenses, or the amount of your foreign tax credit affecting the computation of the resident credit for taxes paid to a province of Canada, you must also file an amended New York State return within 90 days from the date you amend your federal return.

You must also file an amended return to correct any error on your original state return and to report changes made by the Internal Revenue Service (IRS).

If the IRS changes the

- · taxable income,
- tax preference items,
- · total taxable amount or capital gain or ordinary income portion of a lump-sum distribution.
- · amount of your earned income credit, or
- · amount of any claim of right adjustment,

or if the IRS disallows

- your refund claim,
- · your credit for child and dependent care expenses, or
- the amount of your foreign tax credit affecting the computation of the resident credit for taxes paid to a province of Canada that you reported on your federal return,

you must report these changes to the New York State Tax Department within 90 days from the date the IRS makes its final determination.

For more specific information regarding the timeliness of filing a refund claim, making changes to your original New York State return, or reporting changes made by the IRS, see Form IT-201-X-I, *Instructions for* Form IT-201-X.

To amend your 2002 return, you must use 2002 Form IT-201-X. Since we cannot process your amended return until we have completed the processing of all original returns, there may be some delay in completing the review of your amended return. If you need forms, see Need help? on the back cover.

When to file

File your return as soon as you can after January 1, 2003, but not later than the filing deadline, April 15, 2003. If you file late, you may have to pay penalties and interest. See *Interest and penalties* on page 14.

Extension of time to file —
If you know that you cannot
meet the filing deadline, ask for an extension
of time by filing New York State Form IT-370,
Application for Automatic Extension of Time to
File for Individuals. The time to file will be
automatically extended for four months if you
file Form IT-370 on time and, if required, pay
any tax you owe with it.

Extension requests may also be filed via the Internet; access the Tax Department's Web site for information or to submit an extension request. See *Need help?* on the back cover for the Web site address.

If you expect to receive a refund or anticipate having no amount of New York State, New York City or Yonkers income tax remaining unpaid as of the due date of the return, we will accept a copy of federal Form 4868, Application for Automatic Extension of Time to File U.S. Individual Income Tax Return. Send us a copy of federal Form 4868 on or before the due date of the return. Attach another copy to your return when you file it. Write New York State Copy at the top of the form.

If you are enclosing a payment with your extension request, mail Form IT-370 with your payment to:

EXTENSION REQUEST PO BOX 15106 ALBANY NY 12212-5106

If the balance due with your extension request is "0," or if you intend to pay by credit card,

mail Form IT-370 (or the copy of your federal Form 4868) to:

EXTENSION REQUEST - NR PO BOX 15105 ALBANY NY 12212-5105

If you use a private delivery service to file your extension, use the *Private delivery services* address shown in the instructions for filing Form IT-370.

When you file, you must use Form IT-201; you cannot file Form IT-100 or Form IT-200.

If you qualify for an automatic two-month extension of time to file your federal income tax return because (1) you are a U.S. citizen or resident and live outside the U.S. and your main place of business or post of duty is outside the U.S. and Puerto Rico or (2) you are in the military service outside the U.S. and Puerto Rico when your 2002 return is due, you are entitled to a similar two-month automatic extension to file your New York income tax return. The time to pay your New York State, New York City and city of Yonkers tax is similarly automatically extended. You must attach to your New York State return a statement showing that you qualify for the federal automatic two-month extension.

If you cannot file on or before the end of this automatic two-month extension, file Form IT-370 and pay any tax due with it to receive an additional two months to file. If you still need more time, you must file Form IT-372, Application for Additional Extension of Time to File for Individuals.

Statute of limitations

Generally, a claim for a credit or refund of an overpayment of income tax must be filed within three years from the time the return was filed or two years from the time the tax was paid, whichever period expires later. If no return was filed, the claim for a credit or refund must be filed within two years from the time the tax was paid.

Where to file

Use the preaddressed envelope that came with your tax packet. If you do not have one, address your envelope as follows:

STATE PROCESSING CENTER PO BOX 61000 ALBANY NY 12261-0001

Private delivery services

If you choose, you may use a private delivery service, instead of the U.S. Postal Service, to file your return and pay tax. However, if, at a later date, you need to establish the date you filed your return or paid your tax, you cannot use the date recorded by a private delivery service unless you used a delivery service that has been designated by the U.S. Secretary of the Treasury or the Commissioner of Taxation and Finance. If you have used a designated private delivery service and need to establish the date you filed your return, contact that private delivery service for instructions on how to obtain written proof of the date your return was given to the delivery service for delivery. If you use any private delivery service, whether it is a designated service or not, address your return to: State Processing Center, 101 Enterprise Drive, Kingston NY 12401.

The current designated private delivery services are:

- Airborne Express (Airborne):
 Overnight Air Express Service
 Next Afternoon Service
 Second Day Service
- DHL Worldwide Express (DHL): DHL Same Day Service DHL USA Overnight
- Federal Express (FedEx):
 FedEx Priority Overnight
 FedEx Standard Overnight
 FedEx 2 Day
 FedEx International Priority
 FedEx International First
- 4. United Parcel Service (UPS):
 UPS Next Day Air
 UPS Next Day Air Saver
 UPS 2nd Day Air
 UPS 2nd Day Air A.M.
 UPS Worldwide Express
 UPS Worldwide Express Plus

Reminders



Available New York tax credits

You may be eligible for one or more of the following New York State, New York City, or Yonkers tax credits.

Credits that reduce tax but cannot be carried over to future years:

- NY State household credit (see page 28)
- Resident credit (page 43)
- Resident credit against separate tax on lump-sum distributions (page 42)
- Defibrillator credit (page 43)
- QEZE tax reduction credit (page 43)
- NY State accumulation distribution credit (page 43)
- City of New York household credit (page 29)
- City of New York UBT credit (page 45)
- City of New York accumulation distribution credit (page 45).

Credits that reduce tax, and any excess may be carried over to future years (see pages 43 through 45):

- Solar electric generating equipment credit
- Investment credit
- Financial services industry (FSI) investment tax credit
- Empire zone (EZ) investment tax credit and EZ employment incentive credit
- FSI EZ investment tax credit and EZ employment incentive credit
- EZ wage tax credit
- ZEA wage tax credit
- EZ capital tax credit
- Qualified emerging technology company (QETC) employment credit
- QETC capital tax credit
- Special additional mortgage recording tax credit carryover
- Solar and wind energy credit carryover
- Employment of persons with disabilities credit
- Alternative fuels credit
- Residential fuel oil storage tank credit
- Green building credit
- Low-income housing credit
- Long-term care insurance credit.

Credits that may be refunded to you:

- NY State child and dependent care credit (see page 32)
- NY State earned income credit (page 32)
- Real property tax credit (page 32)
- College tuition credit (page 32)
- City of New York school tax credit (page 32)
- Farmers' school tax credit (page 45)
- Investment credit for new businesses (page 45)
- FSI investment tax credit for new businesses (page 45)
- EZ investment tax credit and EZ employment incentive credit for new businesses (page 45)

- FSI EZ investment tax credit and EZ employment incentive credit for new businesses (page 45)
- EZ wage tax credit for new businesses (page 46)
- ZEA wage tax credit for new businesses (page 46)
- QETC employment credit for new businesses (page 46)
- Industrial or manufacturing business (IMB) credit for energy taxes (page 46)
- QEZE credit for real property taxes (page 46)
- NY State claim of right (page 46)
- City of New York claim of right (page 46)
- City of Yonkers claim of right (page 46).



Refunds and refundable credits

Even if you do not have to file a return, you should file to get a refund if New York State, New York City or Yonkers income taxes were withheld from your pay, or you are eligible to claim a credit that may be refunded (see Credits that may be refunded to you above).

Name and social security number

You must enter your name and social security number on all forms you send to us. If you are making a payment, write your social security number and 2002 Income Tax on your check or money order.

You (and if married, your spouse, whether filing a joint return or married filing separately) must enter your social security number(s) in the boxes in the top right corner of Form IT-201, even when using the preprinted peel-off label.

Whole dollar amounts

You may round all money items on your return to the nearest dollar. For example, round \$10.49 to \$10.00; round \$10.50 to \$11.00. If you round to the nearest dollar, round for all

Wage and tax statements

Your employer must give you a wage and tax statement, federal Form W-2. This statement shows your total earnings and the amount of New York State, New York City and Yonkers taxes withheld from your pay during the year.

If you received periodic annuity, pension, retired pay or IRA payments and income tax was withheld, the payer must give you a statement, federal Form 1099-R. This statement shows the amount of your gross and taxable retirement plan payments, and the New York State, New York City and Yonkers tax withheld from your payments during the year.

If you received payments of lottery distributions and income tax was withheld from those payments, you will receive federal Form W-2G. This statement shows your total payments and the amount of New York State, New York City and Yonkers taxes withheld during the year.

You must staple your wage and tax statement(s), federal Form W-2 (Copy 2), to the front of your return as shown in Step 7 on page 38 of these instructions. If you have not received your wage and tax statement(s) by February 17, 2003, or if the statement(s) you received is incorrect, contact your employer.

Estimated tax paid

Enter the amount of estimated tax payments made for New York State, city of New York and Yonkers. Before completing this section of your return, review the account statement that was included with your estimated tax packet. Report any discrepancies by completing Form IT-2105.1 provided in your packet and fax or mail it immediately. Fax: (518) 457-2249 or mail: NYS Tax Department, Estimated Tax Unit, Building 8, Room 200, W A Harriman Campus, Albany NY 12227.

You can check your balance and reconcile your estimated tax account by accessing our Web site at www.tax.state.ny.us and clicking on Electronic Services.

Paid preparers must sign your return

Anyone you pay to prepare your return must sign it and fill in the other blanks in the paid preparer's area of your return. The preparer required to sign your return must sign it by hand; signature stamps or labels are not acceptable. If someone prepares your return and does not charge you, that person should not sign it.

Paid preparers may be subject to a penalty for failure to comply with certain requirements. For more information, see Interest and penalties on page 14.

Computer filled-in returns

If you use a computer to fill in your return, be sure you meet these requirements:

If you do not use the official income tax
forms that we provide, any
computer-generated form you use must
comply with the guidelines in
Publication 75, Specifications for
Reproduction of Nonscannable New York
State Income Tax Forms, for tax year 200

 \sqcup Your software must conform to current federal and state income tax laws.

Check your withholding for 2003

If, after completing your 2002 tax return, you want to change the amount of tax withheld from your paycheck, complete Form IT-2104, Employee's Withholding Allowance Certificate, and give it to your employer. Form IT-2104 is included in this booklet.

Keep copies of your tax records

Please remember to keep a copy of your completed income tax return. Also keep copies of any books, records, schedules, statements or other related documents.

You may be asked by the Tax Department to provide copies of these records after you have filed your income tax returns.

Interest and penalties

Interest — Interest will be charged on income tax that is not paid on or before the due date of your return, even if you received an extension of time to file your return. Interest is a charge for the use of money and in most cases may not be waived. Interest is compounded daily and the rate is adjusted quarterly.

If you are due a refund, you may also be entitled to receive interest on your overpayment. Interest is compounded daily and the rate is adjusted quarterly. If the refund is made within 45 days after the due date of your return, no interest will be paid. If you file your return after the due date (including extensions), no interest will be paid if the refund is made within 45 days after the date you filed. If the refund is not made within this 45-day period, interest will be paid from the due date of the return or from the date you filed, whichever is later. However, interest will not be paid to you:

- on the portion of your refund that is attributable to the real property tax credit, the earned income credit, the child and dependent care credit, the farmers' school tax credit, the college tuition credit, or the city of New York school tax credit; or
- if your return cannot be processed.

To be processed, your return must show your name, address, social security number, signature and the information needed to mathematically verify your tax liability.

Late filing penalty — If you file late, you will be charged a penalty of 5% of the tax due for each month, or part of a month, the return is late, up to a maximum of 25%, unless you extend the time to file or attach to your return an explanation showing reasonable cause for the delay. If your return is more than 60 days late, this penalty will not be less than the lesser of \$100 or 100% of the amount required to be shown as tax due on the return, reduced by any tax paid and by any credit that may be claimed. For information on getting an extension of time to file your return, see When to file on page 12 of these instructions.

Late payment penalty — If you do not pay your tax when due, you will be charged a penalty of ½ of 1% of the unpaid amount for each month or part of a month it is not paid, up to a maximum of 25%. This penalty is in addition to the interest charged for late payments.

This penalty may not be charged if you attach to your return an explanation showing reasonable cause for paying late.

If you figure your tax incorrectly — You may have to pay a penalty if the tax you report on your return is **less** than your correct tax. If you are off by more than 10% or \$2,000, whichever is more, you may have to pay this penalty. The penalty is 10% of the difference between the tax you reported and the tax you actually owe.

Underpayment of estimated tax penalty —

If your 2002 withholding and estimated tax payments do not equal at least 90% of the tax shown on your return for the taxable year or 100% of the tax shown on your return for the preceding taxable year (110% of that amount if you are not a farmer or fisherman and the New York adjusted gross income shown on

that return is more than \$150,000 or, if married filing separately, more than \$75,000) based on a return covering 12 months, you may be subject to a penalty for underpayment of estimated income tax.

You will **not** be subject to underpayment of estimated tax penalty if you owe less than \$300 of New York State, New York City, or Yonkers tax after deducting tax withheld, estimated tax payments, and credits you are entitled to claim.

For more information, see Form IT-2105.9, Underpayment of Estimated Tax by Individuals and Fiduciaries, and its instructions, to see if you owe the penalty, how to figure the penalty and which exceptions to the penalty apply.

Negligence penalty — If your return does not show all of the tax imposed under the Tax Law, its rules or regulations, due to negligence or intentional disregard but not with intent to defraud, you will be charged a penalty of 5% of any deficient amount. In general, a deficiency is the difference between the correct tax and the tax shown on your return. In addition, 50% of the interest due on any underpayment resulting from negligence will be added to your tax.

Fraudulent returns — If any part of a deficiency is due to fraud, you will be charged a penalty of 50% of the deficiency.

In general, a deficiency is the difference between the correct tax and the tax shown on your return. In addition, 50% of the interest due on any deficiency resulting from a fraudulent act will be added to your tax.

Frivolous returns — A penalty of up to \$500 will be imposed on any person who files a frivolous tax return. A return is considered frivolous when it does not contain information needed to judge the correctness of the tax return, or reports information that is obviously and substantially incorrect, and intended to delay or impede the administration of Article 22 of the Tax Law or the processing of the return.

This penalty is added to any other penalty provided by law.

Requirements for paid preparers —

A penalty of \$50 per return or claim for refund will be assessed a paid preparer for failure to comply with any of the following requirements:

- Sign the tax return or claim for refund;
- Include the identifying number of the paid preparer (if an individual paid preparer is an employee of a paid preparer or is a partner in a partnership that is a paid preparer, the return or claim for refund must also include the identifying number of the employer or partnership);
- Furnish a completed copy of the tax return or claim for refund to the taxpayer not later than the time that the return is presented for the taxpayer's signature;
- Keep a completed copy of the return or claim for refund for each taxpayer, or keep the name and identification number of each taxpayer for whom a return or claim for refund was prepared on a list, and make the copy or list available for inspection upon request.

A paid preparer must keep a completed copy of the return or information on the list for a period of three years after the due date of the return (without regard to extensions) or three years after the date the return was presented to the taxpayer for signature, whichever is later.

A paid preparer must keep a completed copy of a claim for refund for a period of three years from the time the claim for refund was presented to the taxpayer for signature.

A paid preparer may be subject to a maximum penalty of \$25,000 for failure to comply with any of the requirements listed above.

Privacy notification

The Commissioner of Taxation and Finance may collect and maintain personal information pursuant to the New York State Tax Law, including but not limited to, sections 171, 171-a, 287, 308, 429, 475, 505, 697, 1096, 1142, and 1415 of that Law; and may require disclosure of social security numbers pursuant to 42 USC 405(c)(2)(C)(i).

This information will be used to determine and administer tax liabilities and, when authorized by law, for certain tax offset and exchange of tax information programs as well as for any other lawful purpose.

Information concerning quarterly wages paid to employees is provided to certain state agencies for purposes of fraud prevention, support enforcement, evaluation of the effectiveness of certain employment and training programs and other purposes authorized by law.

Failure to provide the required information may subject you to civil or criminal penalties, or both, under the Tax Law.

This information is maintained by the Director of Records Management and Data Entry, NYS Tax Department, W A Harriman Campus, Albany NY 12227; telephone 1 800 225-5829. From areas outside the United States and outside Canada, call (518) 485-6800.

Steps for preparing your return

Prepare your federal return first; much of the information on your New York State return will be the same. In many cases when New York State and federal tax laws are similar, the New York instructions do not repeat all the requirements, but instead, explain the differences.

If you used federal Form 8814 or 8615 to report your child's investment income, see page 5 for more information.

Step 1

Get all forms and publications you need.

If you need any forms or publications, see Need help? on the back cover.

Step 2

Get your tax records together.

If you received a salary or wages, get all your 2002 wage and tax statements, federal Form(s) W-2, together. Only your employer can issue or correct these forms. If you have not received your wage and tax statements by February 17, 2003, or if the form you received is incorrect, contact your employer.

If you had tax withheld from annuities, pensions, retired pay or IRA payments, get together all of your federal Form(s) 1099-R.

If you had tax withheld from your lottery distributions, you will need your federal Form W-2G.

If you paid income taxes to another state, a local government within another state, the District of Columbia or province of Canada, get a copy of the income tax return you filed with that taxing authority.

If you made payments during the year for New York State, New York City or Yonkers estimated tax, compare your account statement (included in your estimated tax packet) with your records. You can also check your account by accessing our Web site at www.tax.state.ny.us and clicking on Electronic Services.

If you plan to take any credits or deductions, get all the supporting information and records you will need.

Step 3

Fill in your return.

Fill in your return using the line instructions for Form IT-201 that begin on page 16. Then continue with Step 4 on page 37.

ine instructions for Form IT-201

All information on your return, except for your mailing address, should be for the calendar year January 1, 2002, through
December 31, 2002, or for your fiscal year. If you are filing for a fiscal year, enter the month and day your tax year began, and the month,

day and year that it ended at the top of the front page.

Filling in your tax return

You may notice that Form IT-201, its attachment Form IT-201-ATT, and other selected forms and attachments (Forms IT-200, 214, 215, etc.), are designed to let us use the latest scanning and image-processing equipment.

New for 2002

If you are using a software package that prints a two-dimensional (2D) bar code as page one of Form IT-201, be sure to include that 2D bar code page when you file your Form IT-201.

Boxes have been printed on the forms to guide you in making your handwritten entries. This will enable our scanning equipment to read your return more accurately and let us process it more efficiently. Please spend a moment reviewing the method below for making your

- Please print (using a blue or black ballpoint pen; no pencils, please) or type all **X** marks and money amounts in the boxes and spaces provided.
- Write your numbers and X marks like this:

- Do not use dollar signs (\$), commas (,), decimal points (.), or any other punctuation marks or symbols. We have already printed the appropriate commas and the decimal points to assist you.
- If you show a loss on lines 1 through 16 or on lines 18, 23 or 32, place a negative sign — in the box immediately to the left of the loss amount. Do not use brackets or parentheses. For example, a business loss of \$1,024.81 on line 6 should look as follows:

-1024.81

- Carefully enter your money amounts so that the dollar amount ends in the box immediately to the left of the decimal point and the cents amount starts in the box immediately to the right of the decimal point.
- Make your money amount entries in the boxes allowing one numeral for each box.
- Leave **blank** any entry areas that do not apply to you, and treat these blanks as zeros. Do not enter zeros in these areas unless instructed to do so.

Example: If your total amount of Wages salaries, tips, etc. for line 1 of Form IT-201 is \$32,406.18, your money field entry on line 1 of your Form IT-201 should look like this:

32406.18

If you are rounding all money items on your return (see Whole dollar amounts on page 13) to the nearest dollar, it should look like this:

1312,41016.010 1.

 When rounding or when entering a whole dollar amount, please enter "00" in the cents boxes. Do not leave the cents boxes blank.

Name and address box, and social security numbers

Do not attach your label or write in the name and address box, or enter your social security number(s) until you have completed and checked ýour return.

You (and if married, your spouse, whether filing a joint return or married filing separately) must enter your social security number(s) in the boxes in the top right corner of Form IT-201, even when using the preprinted peel-off label.

Step 5 on page 37 of these instructions will tell you how to complete this section of your return.

After you have completed and checked your return, be sure to use your preprinted label; if you do not, it may cause a delay in processing your return and your refund, if you are entitled

Deceased taxpayers

Enter the first name of the deceased taxpayer and, in the boxes provided, list the date of death in month, day, and last 2 digits of year

Item A

Filing status

Show your filing status by marking an X in only one box. In nearly all cases, you must use the same filing status on your state return that you used on your federal return. If you did not have to file a federal return, use the same filing status that you would have used for federal income tax purposes.

The only exceptions to this rule apply to married individuals who file a joint federal return and:

- (1) one spouse is a New York State resident and the other is a nonresident or part-year resident. In this case you must either:
 - (a) file separate New York returns using filing status 3; or
 - (b) file jointly, as if you both were New York State residents, using filing status 2.
- (2) are unable to file a joint New York return because the address or whereabouts of your spouse is unknown or your spouse refuses to sign a joint New York return. In this case, you may file a separate New York return using filing status 3.

Caution A separate return may be filed using exception (2) above only if you meet at least one of the following conditions:

you can demonstrate that the address or whereabouts of your spouse is unknown, reasonable efforts have been made to

locate your spouse and good cause exists for the failure to file a joint New York return;

reasonable efforts have been made to have your spouse sign a joint return, there exists objective evidence of alienation from your spouse such as judicial order of protection, legal separation under a decree of divorce or separate maintenance, or living apart for the twelve months immediately preceding application to file a separate return or commencement of an action for divorce or commencement of certain family court proceedings, and good cause exists for the failure to file a joint return.

Joint and several tax liability — If you file a joint return, both you and your spouse are generally responsible for the tax and any interest or penalties due on the return. This means that if one spouse does not pay the tax due, the other may have to. However, see Innocent spouse relief on page 6.

Item C

If you do not need a tax packet (IT-201-P) sent to you next year:

If you use a paid preparer, or if you use computer software to prepare your return, or if for any other reason you do not need a tax packet mailed to you for the next year's taxes, please mark an X in the box at Item C of your Form IT-201. By marking this box, you will help us reduce printing and mailing costs.

Item D New for 2002

If you or your spouse maintained or had use of an apartment or other living quarters in New York City during any part of 2002, mark an **X** in the box at Item D of your Form IT-201.

Living quarters include a house, apartment, co-op, or any other living quarters maintained or paid for by you or your spouse. Living quarters also include any New York City living quarters maintained for your primary use by another person, family member, or employer.

For example, if a company were to lease an apartment for the use of the company's president or chief executive officer, and the dwelling was principally available to that individual, the individual would be considered as maintaining living quarters in New York City even though others might use the apartment on an occasional basis.

Note: You may be considered a city of New York resident if you spend 184 days or more in New York City. See the definition of Resident, nonresident and part-year resident under Who must file on page 7 of these instructions. If you meet the definition of a resident of New York City, complete the New York City resident taxes and credits lines (45-51) on Form IT-201. See the instructions on pages 29 and 30.

Item E

City of New York residents and part-year residents only:

If you enter an amount on line 62, City of New York school tax credit, answer question 1 and, if applicable, question 2.

- (1) Number of months you lived in New York City in 2002 Enter in the box the number of months during 2002 that you lived in New York City.
- (2) Number of months your spouse lived in New York City in 2002 - If you were married and marked an X in box 2 of Item A (Married filing joint return), and your spouse lived in New York City in 2002, enter in the box the number of months during 2002 that your spouse lived in New York City.

We need this information to help verify your New York City school tax credit.

All other taxpayers should leave the boxes at Item E blank.

For up-to-the-minute information on New York State tax matters, including matters that may affect your New York State personal income tax return, visit our Web site at

www.tax.state.ny.us

Federal income and adjustments

Simplified instructions for resident taxpayers who do not have to file a federal return but may have to file a New York State return. Even if you did not have to file a federal return, you do have to file a New York State return if: your federal filing status and you had federal adjusted gross would have been: income (plus New York additions)* of more than: single, and you can be claimed as a dependent on another taxpayer's federal return \$3,000 single, and you cannot be claimed as a dependent on another taxpayer's federal return or married filing joint return or married filing separate return or head of household or qualifying widow(er) \$4,000 If your income consists only of wages, salaries, tips, interest, dividends and unemployment compensation, you may qualify for simplified filing. To see if you qualify, answer the following questions: Yes Are you required to file a federal return? Did you have New York State, New York City, or Yonkers tax withheld from your wages? Are you claiming the earned income tax credit? Are you claiming the child and dependent care credit? Are you claiming the college tuition credit or deduction? Does your income consist only of wages, salaries, tips, interest, dividends, [alimony, pensions and annuities, and unemployment compensation? If you checked a **shaded box, stop**; you do not qualify for this simplified filing method. You must file Form IT-100, Form IT-200, or Form IT-201 in its entirety. If you did **not** check any shaded box, continue with the worksheet below. Worksheet Enter on Form Amount IT-201, line # Wages, salaries, tips, etc. Taxable interest income 2 3 Ordinary dividends Alimony Pensions and annuities 10 Unemployment compensation 13 Total. This is your federal adjusted gross income 18 Enter from the table below the standard deduction amount that applies to your filing status Filing status Standard deduction amount Single (and can be claimed as a dependent on another taxpayer's return) \$ 3,000 Single (and cannot be claimed as a dependent on another taxpayer's return) ... 7,500 Married filing joint return 14,200 Married filing separate return Head of household 10,500 Qualifying widow(er) with dependent child If your federal adjusted gross income (plus New York additions*) is less than your standard deduction amount, all you have to do is enter the amounts from the above

If you are a New York City resident and cannot be claimed as a dependent on another taxpayer's federal return, we will compute your city of New York school tax credit and send you a refund.

worksheet on the corresponding lines of your Form IT-201, sign the return, and mail it. You do not owe any New York State tax.

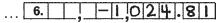
If your federal adjusted gross income (plus New York additions*) is more than your standard deduction amount, you must complete Form IT-100, IT-200, or Form IT-201 in its entirety.

* New York additions are explained on pages 19 through 21 of these instructions.

Lines 1 through 18

Note The amounts on lines 1 through 18 must be the same as the income, losses, total adjustments and adjusted gross income reported on your federal return. If you show a loss on lines 1 through 16 or on lines 18, 23, or 32, place a negative sign — in the box immediately to the left of the loss amount. Do not use brackets or parentheses.

Example:



If you did not have to file a federal return, report the same income you would have reported for federal income tax purposes.

If you filed your federal return by telephone, report the same information on Form IT-201 that you would have reported had you filed a federal paper return.

(Be sure to carefully enter your money amounts in the boxes on lines 1 through 73. See *Filling in your tax return* on page 16 for more information.)

Line 1

Wages, salaries, tips, etc.

Enter the total of all wages, salaries, fees, commissions, bonuses, tips, fringe benefits, etc., reported on your 2002 federal return. Include all of these items even if they were not reported by your employer on a wage and tax statement or other income statement.

Line 6

Business income or loss

Enter your business income or loss reported on your federal return and attach a copy of your federal Schedule C or C-EZ.

How to get New York City forms

If you are self-employed and carry on a trade, business or profession in New York City, you may also be required to file Form NYC-202, City of New York Unincorporated Business Tax Return. If you need to get tax forms and instructions from the NYC Department of Finance, you can access the NYC government Web site at

http://www.nyc.gov/finance

You can also get forms by calling *New York City Tax Fax* at (718) 935-6114 from the telephone connected to your fax machine or modem (24 hours a day, 7 days a week); or by using the *Access Finance Kiosk* to print the forms you need (for hours and locations, call (718) 935-6736 and select message 143).

A CD-ROM is available for viewing and printing forms. To order, call (718) 935-6739 any time, or call *Taxpayer Assistance* at (718) 935-6000 weekdays from 9 a.m. to 4:30 p.m.

Since New York State does not administer the New York City unincorporated business tax, do not file your Form NYC-202 with your state return.

Line 7

Capital gain or loss

Enter your capital gain or loss from the sale or exchange of property, including securities, as reported on your federal return, and attach a copy of federal Schedule D, if one was required to be completed for federal purposes, and any related schedules.

Line 8

Other gains or losses

Enter the other gains or losses from the sale or exchange of assets used in a trade or

business, as reported on your federal return, and attach a copy of federal Form 4797.

Line 14

Taxable amount of social security benefits

Enter the amount of taxable social security benefits (and tier 1 railroad retirement benefits) reported on your federal return. Also enter this amount on line 26.

Line 15

Other income

Enter the total other income reported on your federal return. Write each type of income and its amount in the white area on line 15. If you need more room, make a list showing each type of income and its amount and attach the list to your New York return.

Line 17

Total federal adjustments to income

Enter the total adjustments to income reported on federal Form 1040, line 34, or Form 1040A, line 20. Write each adjustment and its amount in the white area on line 17. If you need more room, make a list showing each adjustment and its amount and attach the list to your New York return.

If you did not have to file a federal return, claim the same adjustments to income you would have claimed for federal income tax purposes.

Line 18

Federal adjusted gross income

Subtract line 17 from line 16 and enter the result on line 18. This amount must be the same as the adjusted gross income from your federal return.

New York adjustments / New York adjusted gross income

Lines 19 through 30

Certain items of income not taxed by the federal government are taxed by New York State. These *New York Additions* must be added to your federal adjusted gross income. Enter any of the listed additions on lines 19 through 22. There are also certain items of income taxed by the federal government but not taxed by New York State. These *New York Subtractions* must be deducted from your federal adjusted gross income. Enter any of the listed subtractions on lines 24 through 30. See the instructions for these lines to identify any additions and subtractions that apply to you.

Partners — If you have income from a partnership, include any New York additions and subtractions that apply to that income. Determine your share of partnership additions and subtractions from the partnership return, Form IT-204.

Beneficiaries (estates and trusts) — If you have income from an estate or trust, any New York additions and subtractions that apply to that income, as well as any additions to or subtractions from federal itemized deductions, will be shown in your share of a single fiduciary adjustment. If the adjustment is a net addition, enter this amount on line 22; if the

adjustment is a net subtraction, enter this amount on line 30. Identify this item as a *fiduciary adjustment*.

If you filed federal Form 4970, *Tax on Accumulation Distribution of Trusts*, the income you reported on line 1 of Form 4970 is not included on Form IT-201, line 11. The Internal Revenue Code (IRC) considers the distribution part of federal gross income. Therefore, you must include on line 22 the amount of income you reported on Form 4970, line 1, less any interest income on state and local bonds and obligations of New York State and its local governments (that was included on Form 4970, line 5). Be sure to identify the source of this income as *Form 4970 income.*

S corporation shareholders — If you are a shareholder of a federal S corporation for which the election to be a New York S corporation was in effect for the taxable year, include any of the following additions and subtractions that apply to your pro rata share of S corporation items of income, loss or deduction. Additions A-16, A-17, and A-18, and subtraction S-20 do **not** apply to you since they apply only to nonelecting S corporations. If the election to treat the corporation as a New York S corporation terminated during the taxable year, you must allocate those items. Obtain your share of S corporation items of income, loss and deduction from the S corporation.

If you are a shareholder of an S corporation that was eligible to make the election to be a New York S corporation for the taxable year but did not make the election, include additions A-16, A-17, and A-18, and subtraction S-20 only.

If you were not eligible to make the election to treat your corporation as a New York S corporation because the corporation was not subject to Article 9-A, general business corporation franchise tax, or Article 32, banking corporation franchise tax, include any of the following additions and subtractions that apply to your pro rata share of S corporation items of income, loss or deduction. Additions A-15, A-16, A-17, and A-18, and subtractions S-19 and S-20 do not apply to you since they apply only to electing and nonelecting New York S corporations.

If gain or loss is recognized on your federal income tax return due to the disposition of stock or indebtedness of an S corporation that did not elect to be a New York S corporation for any taxable year after December 31, 1980, make addition A-18 or subtraction S-19, whichever applies to you.

You must make the adjustments for the taxable year of the S corporation that ends in your taxable year.

New York additions

Line 19

Interest income on state and local bonds and obligations (but not those of New York State or its local governments)

Enter any interest income on obligations of other states or political subdivisions of those states that you received or that was credited to you during 2002 that was **not** included in your federal adjusted gross income. This includes interest income on state and local bonds (but not those of New York State and local governments within the state), interest and dividend income from tax-exempt bond mutual funds and tax-exempt money market funds that invest in obligations of states other than New York.

Line 20

Public employee 414(h) retirement contributions

Enter the amount of 414(h) retirement contributions shown on your wage and tax statement(s), federal Form W-2 (Copy 2), made by:

- a Tier 3 or Tier 4 member of the New York State and Local Retirement Systems, which include the New York State Employees' Retirement System and the New York State Police and Fire Retirement System; or
- a Tier 3 or Tier 4 member of the New York State Teachers' Retirement System; or
- an employee of the State or City University of New York who belongs to the Optional Retirement Program; or
- any tier member of the New York City Employees' Retirement System, the New York City Teachers' Retirement System, the New York City Board of Education Retirement System, the New York City Police Pension Fund or the New York City Fire Department Pension Fund.
- members of the Manhattan and Bronx Surface Transit Operating Authority (MABSTOA) Pension Plan.

Do not enter on line 20 contributions to a section 401(k) deferred arrangement, section 403(b) annuity or section 457 deferred compensation plan.

Line 21

College choice tuition savings distributions

If you made a nonqualified withdrawal from a New York State college choice tuition program account, then include the amount from line 7 of the worksheet below.

A withdrawal is nonqualified if the funds are used for purposes other than the higher education of the designated beneficiary. However, nonqualified withdrawals do not include any withdrawals made in tax year 2002 as a result of the death or disability of the designated beneficiary, regardless of how the funds are used.

Include on lines 1 through 7 of the worksheet below the applicable amounts from all existing accounts of which you are the account owner. Do not include amounts applicable to accounts that were closed in a prior taxable year. If you are filing a joint return, include the applicable

amounts from all existing accounts of which you and your spouse are the account owners.

Please note: Before completing the worksheet below, you must first compute your Form IT-201, line 29, subtraction for college choice tuition savings deduction for 2002. See page 22 of these instructions.

Worksheet
1. Total current and prior years' nonqualified withdrawals from your account(s)
Total current and prior years' contributions to your account(s) 2
3. Total current year's subtraction modification (from line 1 of worksheet for line 29 on page 22) and prior years' subtraction modifications*
4. Subtract line 3 from line 2 4
5. Total prior years' addition modifications** 5
6. Add lines 4 and 5 6.
7. Subtract line 6 from line 1. This is your current year addition modification. Enter this amount on Form IT-201, line 21

- 1998, 1999, and 2000 Form IT-201 (S-26 subtraction modification), and from Form IT-201-I, line 29 worksheet, line 1, for tax year 2001.

 ** These amounts are included in line 21 of your
- ** These amounts are included in line 21 of your 1998, 1999 (A-23 addition modification), and 2000 (A-22 additional modification) Form IT-201, and on line 21 of your 2001 Form IT-201.

Keep this worksheet with your tax return.

Line 22

Other additions

Some additions that are not as common as those identified on Form IT-201 are reported on line 22 as *Other* additions. The requirement for these additions to federal adjusted gross income is provided for in New York State Tax Law sections 612(b)(1) through 612(b)(35).

Identify any of the following additions (below and on pages 20 and 21) that apply to you by writing the item number (A-1 through A-22) and the amount of each addition in the white area on line 22. Enter the total amount of these other additions on line 22 in the money column.

A-1 Investment income from certain obligations of U.S. government agencies or affiliations — Federal laws specifically exempt investment income from certain obligations of U.S. government agencies or affiliations from federal taxation but not from state taxation.

If, during 2002, you received or were credited with any interest or dividend income from any United States authority, commission or instrumentality that federal laws exempt from federal income tax but do not exempt from state income tax, then include that income on line 22. If you are uncertain whether a particular federal bond or obligation is subject

to state income tax, contact the New York State Tax Department (see *Need help?* on the back cover of these instructions).

A-2 Personal income taxes and unincorporated business taxes deducted in determining federal adjusted gross income — No personal income taxes or unincorporated business taxes can be deducted in the computation of New York taxable income.

If you included a deduction for state, local or foreign income taxes, including unincorporated business taxes, when figuring your federal adjusted gross income, **then** you must include the amount of that deduction on line 22. For example, if you operated a business and deducted New York City unincorporated business tax on your federal Form 1040, Schedule C, as an expense of doing business, include this tax on line 22.

Partners — Include on line 22 your distributive share of state, local or foreign income taxes, including unincorporated business taxes, deducted in figuring net income.

S corporation shareholders — If you are a shareholder of a federal S corporation for which the election to be a New York S corporation was in effect, and if that corporation deducted taxes imposed by Article 9-A, general business corporation, or Article 32, banking corporation franchise tax, of the New York State Tax Law, then include your pro rata share of those taxes on line 22. (However, no state or local taxes of another state, political subdivision of another state, or the District of Columbia need be included.)

- A-3 Interest expense on loans used to buy obligations exempt from New York State tax, amortized bond premium on bonds that are exempt from New York State tax and other expenses relating to the production of income exempt from New York State tax—
- (a) If your federal adjusted gross income includes a deduction for interest expense used to buy bonds, obligations or securities whose interest income is taxable for federal purposes but exempt from New York State tax, then include that interest expense on line 22.
- (b) If your federal adjusted gross income includes a deduction for the amortization of bond premiums on bonds whose interest income is taxable for federal purposes but exempt from New York State tax, then include that amortized premium on line 22.
- (c) If your federal adjusted gross income includes a deduction for expenses relating to the production of income which is taxable for federal purposes but exempt from New York State tax, then include that interest expense on line 22.

A-4 Special additional mortgage recording tax deduction — If you excluded or deducted special additional

If you excluded or deducted special additional mortgage recording tax in figuring your federal adjusted gross income and you were previously allowed a New York State personal income tax credit for that tax, then include on line 22 the amount excluded or deducted.

New York additions (continued)

A-5 Special additional mortgage recording tax basis adjustment —

If property on which you paid a special additional mortgage recording tax is sold or disposed of, and you claimed the New York State credit in a prior year for the special additional mortgage recording tax paid on that property, and the federal basis of the property was not adjusted to reflect the amount of the credit allowed, **then** include on line 22 the amount of the basis that was not adjusted for the amount of the credit claimed.

A-6 Special depreciation — If you made an election for tax years beginning before 1987 for:

- special depreciation
- research and development expenditures,
- · waste treatment facility expenditures,
- air pollution control equipment expenditures, or
- acid deposition control equipment,

then include on line 22 the amount of depreciation or expenditures relating to these items that was deducted in determining your federal adjusted gross income. Also see subtraction S-12 on page 24 of these instructions.

A-7 Percentage depletion — If you claimed a deduction on your federal

return for percentage depletion on mines, oil and gas wells, and other natural deposits, **then** include on line 22 the amount deducted in figuring your federal adjusted gross income. Also see subtraction S-11 on page 24 of these instructions.

A-8 Sales or dispositions of assets acquired from decedents — In certain cases involving assets of decedents, the assets can acquire different bases for state and federal tax purposes. In those cases, adjustments in the gains or losses on the sales or disposition of those assets must eventually be made.

If, during the tax year, there was a sale or other disposition of any stocks, bonds, property or other assets that had been either inherited or sold or disposed of directly by the estate of a decedent, and if the estate of the decedent who left behind those assets was not large enough to require the filing of a federal estate tax return, and if the executor or administrator of that estate had valued those assets for New York State purposes at less than their value for federal purposes, **then** include on line 22 the difference between (a) the gain or loss on that sale or disposition that you figured into your federal adjusted gross income for the tax year and (b) the gain or loss that would have resulted if the executor or administrator had valued the assets for federal purposes at the same value that he or she valued them for New York State purposes.

This adjustment is no longer required for property acquired from decedents who died on or after February 1, 2000.

A-9 Disposition of solar and wind energy systems — In certain cases, because the federal government did not have a similar credit to adjust the basis of the system being acquired, New York State credits taken for the purchase and installation of a solar and wind energy system have to be added to federal adjusted gross income when the system is sold or disposed of.

If in any tax year beginning on or after January 1, 1981, you took a New York State solar and wind energy credit on property, and if that property was sold or otherwise disposed of in 2002, and if a reportable gain resulted for federal income tax purposes from that sale or disposition, and if you had included the cost of the energy system in the federal basis of the property but did not reduce the federal basis by the state credit, then include on line 22 the amount of the credit you had previously claimed.

A-10 New business investment; deferral recognition —

If, in any tax year beginning on or after January 1, 1982, and before 1988, you chose to subtract all or a portion of a long term capital gain from your federal adjusted gross income because that amount had been reinvested in a new New York business, and if that reinvestment was sold in 2002, then include on line 22 the amount that you had previously subtracted.

A-11 Deductions attributable to safe harbor leases (Such a lease is a financial arrangement between either a corporation, partnership, or certain grantor trusts and a person, firm, estate, or trust to acquire and use an asset; the arrangement is allowed for federal tax purposes, but is not allowed for state tax purposes unless it involves mass transit vehicles.) —

If, in figuring your federal adjusted gross income, you took deductions attributable to a safe harbor lease (except for mass transit vehicles) made under an election provided for by section 168(f)(8) of the Internal Revenue Code as it was in effect for agreements entered into prior to January 1, 1984, then include those deductions on line 22, and see A-12, S-15, and S-16.

A-12 Safe harbor leases; election for qualified leased property (see A-11 above for a definition of safe harbor leases) — If your financial matters in 2002 involved a safe harbor lease (except for mass transit vehicles) made under an election provided for by section 168(f)(8) of the Internal Revenue Code as it was in effect for agreements entered into prior to January 1, 1984, then you must include on line 22 the income that you would have included in your federal adjusted gross income if such an election had not been made. Also see A-11, S-15, and S-16

A-13 Accelerated cost recovery system (ACRS) deduction — New York State does not allow ACRS depreciation for property placed in service inside or outside New York State during tax years 1981, 1982, 1983, and 1984. You must figure your New York depreciation by using one of the methods provided for in section 167 of the Internal

Revenue Code as it was in effect on December 31, 1980 (e.g., straight line, declining balance, etc.).

For property (except for property classified as IRC section 280F property) placed in service outside New York State for tax years beginning after 1984 but before 1994, New York did not allow ACRS or MACRS depreciation under section 168 of the IRC. Instead, New York allowed the depreciation deduction that would have been allowed under IRC section 167 as it was in effect on December 31, 1980.

However, **if** you claimed ACRS depreciation on your federal return for property not classified as IRC section 280F property and that property was placed in service **outside** New York State in tax years beginning after December 31, 1984, but before January 1, 1994 (including property on which ACRS depreciation was figured in accordance with the Federal Tax Reform Act on 1986), **then** you may:

- continue using the pre-1981 IRC section 167 depreciation on that property, making the applicable depreciation addition and subtraction; or
- choose to switch to the IRC section 168 depreciation deduction.

If you choose to switch to the IRC section 168 depreciation deduction, you are no longer responsible for making the New York depreciation addition and subtraction adjustments since you will now be allowed to claim the same depreciation as was claimed on the federal tax return for property placed in service outside New York State during tax years 1985 through 1993. If you switch to IRC section 168 depreciation, you must use IRC section 168 depreciation from this taxable year forward, and you must use it for all subject property owned by the taxpayer. For more information concerning this property, see TSB-M-99(1)I. This TSB-M is available on the Department Web site (see *Need help?* on the back cover of these instructions).

If you claimed ACRS depreciation on your federal return for:

- property placed in service during tax years 1981 through 1984 (other than 280F property); or
- property placed in service outside New York State for 1985 through 1993 (other than 280F property) and you elect to continue using IRC 167 depreciation;

then include on line 22 the amount that was deducted in figuring your federal adjusted gross income. You must complete and attach Form IT-399, *New York State Depreciation Schedule.*

A-14 Accelerated cost recovery property; year of disposition adjustment —

If you disposed of property which was depreciated for federal purposes using ACRS, and if ACRS depreciation was not allowed for state purposes, then you must complete Part II of Form IT-399, New York State Depreciation Schedule, to figure the amount to include on line 22.

New York additions (continued)

Additions A-15, A-16, A-17, and A-18 apply to S corporation shareholders only. For additional information, see New York State Publication 35, New York Tax Treatment of S Corporations and Their Shareholders.

A-15 S corporation shareholders; reduction for taxes —

If you are a shareholder of an S corporation for which the election to be a New York S corporation is in effect for the taxable year, then include on line 22 your pro rata share of the S corporation's reductions for taxes imposed on built-in gains and reductions for taxes imposed on excess net passive income as described in sections 1366(f)(2) and (3) of the Internal Revenue Code.

A-16 S corporation shareholders; pass-through loss or deduction items — If you are a shareholder of an S corporation for which the election to be a New York S corporation was not in effect for the taxable year, then include on line 22 any S corporation pass-through items of loss or deduction taken into account in figuring your federal adjusted gross income, pursuant to section 1366 of the Internal Revenue Code.

A-17 S corporation shareholders; distributions relating to stock, cash distributions during post termination transition period, and distributions of undistributed taxable income—

If you had S corporation distributions that were not included in federal adjusted gross income due to the application of Internal Revenue Code sections 1368, 1371(e) or 1379(c), and if these distributions were not previously subject to New York personal income tax because the election to be a New York S corporation was not in effect, then include these distributions on line 22.

A-18 S corporation shareholders; disposition of stock or indebtedness with increased basis —

If you had a gain or loss reported on your federal income tax return because of the disposition of stock or indebtedness of an S corporation, and if that S corporation did not have an election to treat the corporation as a New York S corporation in effect for any taxable year beginning, in the case of a corporation taxable under Article 9-A, general business corporation, after December 31 1980, and, in the case of a corporation taxable under Article 32, banking corporation franchise tax, beginning after December 31, 1996, **then** include on line 22 the increase in basis of stock or indebtedness that is due to the application of Internal Revenue Code sections 1376(a) (as it was in effect for taxable years beginning before January 1, 1983) and 1367(a)(1)(A) and (B) for each taxable year that the New York election was not in effect. **Note:** The Internal Revenue Code sections referenced above pertain to S corporation undistributed taxable income that was required to be included in the shareholder's federal adjusted gross income.

A-19 New York City flexible benefits program (IRC 125) —

If your wage and tax statement(s), federal Form W-2 (Copy 2, Box 14), show(s) that an amount was deducted or deferred from your salary under a flexible benefits program established by the city of New York or certain other New York City public employers on your behalf, then include this amount on line 22.

Note: For purposes of this addition, certain other New York City public employers include:

- City University of New York;
- New York City Health and Hospitals Corporation;
- New York City Transit Authority;
- New York City Housing Authority;
- New York City Off-Track Betting Corporation;
- New York City Board of Education;
- New York City School Construction Authority;
- New York City Rehabilitation Mortgage Insurance Corporation;
- Manhattan and Bronx Surface Transit Operating Authority; and
- Staten Island Rapid Transit Authority.

A-20 Health insurance and the welfare benefit fund surcharge —

If you were a career pension plan member of the New York City Employees' Retirement System or the New York City Board of Education Retirement System, and if you have an amount shown on your wage and tax statement(s), federal Form W-2 (Copy 2), that was deducted from your salary for health insurance and the welfare benefit fund surcharge, then include this amount on line 22.

A-21 Farmers' school tax credit —

If you claimed the farmers' school tax credit on your 2001 New York State tax return, and if you deducted your school taxes in figuring your federal adjusted gross income on your 2001 federal return, then you must include the amount of the credit claimed for 2001 on line 22 of this year's return. However, do not make this modification if you were required to report the amount of the credit as income on your 2002 federal return.

A-22 Qualified emerging technology investments (QETI) —

If you elected to defer the gain from the sale of QETI, then you must add to federal adjusted gross income the amount previously deferred when the reinvestment in the New York qualified emerging technology company which qualified you for that deferral is sold. See subtraction S-27 on page 25.

For up-to-the-minute information on New York State tax matters, including matters that may affect your New York State personal income tax return, visit our Web site at

www.tax.state.ny.us

New York subtractions

Line 25

Pensions of New York State and local governments and the federal government

Any pension you received, or distributions made to you from a pension plan which represents a return of contributions in a year prior to retirement, as an officer, employee, or beneficiary of an officer or employee of:

- State and City University of New York and New York State Education Department employees who belong to the Optional Retirement Program; and
- Manhattan and Bronx Surface Transit Operating Authority (MABSTOA); and
- Long Island Railroad Company.

Local governments within the state;

the United States, its territories or possessions, political subdivisions of these territories or possessions, the District of Columbia or any agency or instrumentality of any of the above (including the military) that was included in your federal adjusted gross income (section 612(c)(3) of the Tax Law).

Caution — In the case of the Optional Retirement Program, only that portion of the pension payments or return of contributions that is attributable to your employment with the State or City University of New York or New York Education Department would qualify for the above subtraction.

The portion of pension payments or return of contributions that was attributable to your employment by an employer other than a New York public employer, such as a private university, and any portion attributable to contributions you made to a supplemental annuity plan which was funded through a salary reduction program do not qualify for the subtraction. However, if these payments are periodic and the individual is 59½ or older, those payments, up to a maximum amount of \$20,000, would qualify for the pension and annuity income exclusion under section 612(c)(3-a) of the Tax Law. For more information, see the instructions for line 28 below.

Line 27

Interest income on U.S. government bonds

Enter the amount of interest income from U.S. government bonds or other U.S. government obligations that is included in the amount you reported on line 2. (This may be all or part of the line 2 amount, or it may be zero. Check your interest income records to determine the correct amount to enter on line 27.) Interest income on bonds or other obligations of the U.S. government is **not** taxed by New York State.

Dividends you received from a regulated investment company (mutual fund) that invests in obligations of the U.S. government and meets the 50% asset requirement each quarter qualify for the subtraction at line 27. Once this requirement is met, the portion of the dividends you receive that may be

subtracted is based upon the portion of taxable income received by the mutual fund that is derived from federal obligations (section 612(c)(1) of the Tax Law).

Further information relating to meeting the 50% asset requirement and figuring your allowable subtraction (if any), can be obtained from the mutual fund.

If you include an amount on line 27 from more than one line on Form IT-201, attach a schedule showing the breakdown from each line.

Do not list the same interest more than once on lines 27 and 30; see the instructions for line 30, subtractions S-1 and S-3 on page 23.

Line 28

Pension and annuity income exclusion

If you were age 59½ before January 1, 2002, enter the qualifying pension and annuity income included in your 2002 federal adjusted gross income, **but not more than \$20,000.** If you became 59½ during 2002, enter only the amount received after you became 59½, **but not more than \$20,000.**

Do **not** enter any pension income you received from New York State, local governments within the state, and the United States here; see the instructions for line 25 on this page.

Qualifying pension and annuity income includes:

- periodic payments for services you performed as an employee before you retired:
- periodic and lump-sum payments from an IRA, but **not** payments derived from contributions made after you retired;
- distributions from government (IRC section 457) deferred compensation plans, after December 31, 2001;
- periodic payments from an HR-10 (Keogh) plan, but **not** payments derived from contributions made after you retired;
- lump-sum payments from an HR-10 (Keogh) plan, but only if federal Form 4972 is not used. Do **not** include that part of your payment that was derived from contributions made after you retired;
- distributions of benefits from a cafeteria plan (IRC section 125) or a qualified cash or deferred profit-sharing or stock bonus plan (IRC section 401(k)), but not distributions derived from contributions made after you retired.

If you and your spouse both qualify, each of you can subtract up to \$20,000 of your own pension and annuity income. However, you cannot claim any unused part of your spouse's exclusion.

If you received the pension and annuity income of a decedent, you may make this subtraction if the decedent would have been entitled to it, had the decedent continued to live, regardless of the age of the beneficiary. If

the decedent would have become 59½ during 2002, enter only the amount received after the decedent would have become 59½, but not more than \$20,000.

The maximum exclusion allowable, from the total of all sources that qualify for the exclusion, may not exceed \$20,000.

If you are also claiming the disability income exclusion, the total of your pension and annuity income exclusion and disability income exclusion cannot exceed \$20,000.

For more information, see Publication 36, General Information for Senior Citizens and Retired Persons.

Line 29

College choice tuition savings deduction / earnings distributions

If you made contributions as the account owner to one or more tuition savings accounts established under the New York State College Choice Tuition Program, and the contributions were not deductible or eligible for a credit for federal income tax purposes, then enter that amount, up to \$5,000 for an individual, head of household, or married taxpayers filing separately, or up to \$10,000 for married taxpayers filing a joint return, on line 1 of the worksheet below.

Also, if you made a withdrawal from a New York State college choice tuition savings program account and part of the withdrawal was included in your federal adjusted gross income, then enter the amount included in your federal adjusted gross income (see federal Form 1099-Q, box 2) on line 2 of the worksheet below.

College choice tuition savings deduction / earnings distributions

Worksheet	
Contributions to New York State College Choice Tuition Savings Program	1
2. Amount reported on federal Form 1099-Q, box 2	2
3. Add lines 1 and 2. Enter here and on Form IT-201, line 29	3.

Note: Keep this worksheet for future-year computations of the college choice tuition savings deduction worksheet.

New York subtractions (continued)

Line 30

Other subtractions

Some subtractions that are not as common as those identified individually on Form IT-201 are reported on line 30 as *Other* subtractions. The requirement for these subtractions from federal adjusted gross income is provided for in New York Tax Law sections 612(c)(1) through 612(c)(36).

Identify any of the following subtractions (below and on pages 24 and 25) that apply to you by writing the item number (S-1 through S-27) and the amount of each subtraction in the white area on line 30. Enter the total amount of these other subtractions on line 30 in the money column.

S-1 Certain investment income from U.S. government agencies —

If you included in your federal adjusted gross income any interest or dividend income on bonds or securities of any United States authority, commission or instrumentality that is exempt from state income taxes under federal laws, then include that income on line 30. If you are uncertain whether a particular federal bond or security is exempt from state income tax, contact the New York State Tax Department (see Need help? on the back cover of these instructions).

S-2 Certain railroad retirement income and railroad unemployment insurance benefits —

If you included in your 2002 federal adjusted gross income either:

- supplemental annuity or Tier 2 benefits received under the Railroad Retirement Act of 1974; or
- benefits received under the Railroad Unemployment Insurance Act;

and if those benefits are exempt from state income taxes under Title 45 of the United States Code, then include that income on line 30.

S-3 Certain investment income exempted by other New York State laws —

If you included in your federal adjusted gross income any interest or dividend income from any obligations or securities authorized to be issued by the laws of New York State, and if that income is exempt from state taxation by those laws (such as income received from bonds, mortgages, and income debenture certificates of limited dividend housing corporations organized under the Private Housing Finance Law), then include that income on line 30. If you are uncertain whether a particular obligation or security is exempt from state income tax, contact the New York State Tax Department at the number on the back cover of these instructions.

S-4 Trade or business interest expense on loans used to buy federally tax exempt obligations that are taxable to New York State — If investment income from an obligation is taxable to a trade or business, then interest expense incurred to buy that obligation is deductible when determining New York adjusted gross income.

If you are including, on either line 19 or line 22, interest income from bonds or other

obligations that are federally tax exempt but taxable to New York State, **and if** that interest expense is attributable to a trade or business carried on by you (as opposed to personal investments), **then** include that interest expense on line 30.

S-5 Trade or business expenses (other than interest expense) connected with federally tax-exempt income that is taxable to New York State — If income from an obligation is taxable to a trade or business, then expenses incurred to acquire or maintain that income is deductible when determining New York adjusted gross income.

If you are including, on either line 19 or line 22, income that is federally tax exempt but taxable to New York State, and if you incurred expenses to either produce or collect that income or manage, conserve or protect the assets that produce that income that were not deducted for federal purposes, and if those expenses are attributable to a trade or business carried on by you (as opposed to personal investments), then include that expense on line 30.

S-6 Amortizable bond premiums on bonds that are owned by a trade or business and the interest on which is federally tax-exempt income but taxable to New York State — If investment income from an obligation is taxable to a trade or business, then expenses incurred to buy that obligation are deductible when determining New York adjusted gross income.

If you are including, on either line 19 or line 22, interest income that is federally tax exempt but taxable to New York State, and if those bonds were bought for more than their face value (i.e., at a premium), and if you did not reduce your federal adjusted gross income by deducting the amortization of that premium attributable to 2002, and if those bonds were owned by a trade or business carried on by you in 2002 (as opposed to personal investments), then include that amortization on line 30.

S-7 Professional service corporation shareholders — Between 1969 and 1988, New York State did not allow certain expenses of professional service corporations that were deductible on federal returns. When income attributable to those expenses is eventually received, it is not taxable to New York State.

If you received or were credited with pension or annuity income or other income or gain from a plan acquired through a professional service corporation (PSC) that was both

- based on membership in that PSC, and
- included in your federal adjusted gross income for 2002,

and if, in a taxable year ending after 1969 and beginning before 1988, you included deductions made by that PSC for contributions to plans that produced that pension, annuity or other income, then include on line 30 the portion of those previously added deductions that can be allocated to the income you included in your 2002 federal adjusted gross income.

S-8 Wage and salary expenses allowed as federal credits but not as federal expenses —The federal government allows certain wage and salary payments to others to be taken as credits against taxes instead of as expenses against income. New York State does not have comparable credits, but does allow the expenses.

If you are entitled to take either a federal Indian employment credit, a work opportunity credit, or an empowerment zone employment credit for wages and salaries paid in 2002 to one or more people in certain groups, then include the amount of wages not deducted on line 30

S-9 Sales or dispositions of assets acquired before 1960 with greater state than federal bases — When federally taxable gains are realized from the sale of certain assets that have higher adjusted bases for state tax purposes, subtraction adjustments must be made to reduce the gain for state tax purposes. State income tax laws prior to 1960 and currently existing state income tax laws about depletion can cause these differences in adjusted bases.

If your federal adjusted gross income included gain that was from either:

- property that had a higher adjusted basis for New York State income tax purposes than for federal tax purposes on December 31, 1959 (or on the last day of a fiscal year ending during 1960); or
- property that was held in connection with mines, oil or gas wells, and other natural deposits and that had a higher adjusted basis for New York State income tax purposes than for federal tax purposes when sold:

then include on line 30 of your return the **lesser of**:

- the gain itself; or
- the difference in the adjusted bases.

Note: If you divide the gain on the sale or other disposition of jointly owned property between you and your spouse, then you must also divide any subtraction for different adjusted bases between you and your spouse as well.

S-10 Income earned before 1960 and previously reported to New York State — Due to a different set of state income tax laws for any tax year ending before 1960 (and any fiscal tax year ending during 1960), income that is reportable for federal purposes for 2002 that was reported for New York State tax purposes then, is not subject to New York State tax again.

If you included any income (including annuity income) or gain in your 2002 federal adjusted gross income that was properly reported as income to New York State prior to 1960 (or during a fiscal year ending in 1960) by either:

- yourself; or
- the decedent or estate or trust from whom you acquired that income or gain;

then include that income or gain on line 30.

New York subtractions (continued)

S-11 Cost depletion — New York State does not allow percentage depletion of natural resource holdings (see A-7 on page 20) but does allow cost depletion.

If you are making addition number A-7, for any percentage depletion deducted for property in determining your federal adjusted gross income, then:

- compute the cost depletion that would be allowed on that property by section 611 of the Internal Revenue Code without any reference to either section 613 or 613-a of that code; and
- include that amount on line 30 of your return

S-12 Special depreciation expenditures — The excess expenditures incurred in taxable years beginning before 1987 in connection with depreciable, tangible business property located in New York State may be carried over to the following taxable year or years and subtracted from federal adjusted gross income for that year(s) if those expenses exceeded your New York adjusted gross income before the allowance of those expenditures.

If you incurred such expenditures, then complete Form IT-211, *Special Depreciation Schedule*, to figure the amount to include on line 30.

S-13 Loss from the sale or disposition of property that would have been realized if a federal estate tax return had been required — If you acquired property from a decedent and the property was valued by the executor of the estate in such a manner where the estate was insufficient to require the filing of a federal estate tax return, and a loss on the sale would have been realized if a federal estate tax return had been required, then include on line 30 the amount of the loss that would have been realized.

This adjustment is no longer required for property acquired from decedents who died on or after February 1, 2000.

S-14 Gain to be subtracted from the sale of a new business investment reported on your federal income tax return —

If you reported a capital gain on your federal income tax return from the sale of a new business investment that was issued before 1988 and was held at least six years, then include on line 30 one-hundred percent (100%) of that federal gain.

- S-15 Amount that was included in federal adjusted gross income because the IRC 168(f)(8) election was made (see A-11 for a definition of safe harbor leases) If an amount was included in federal adjusted gross income (except for mass transit vehicles) solely because you made the safe harbor election on your federal return for agreements entered into before January 1, 1984, then you must include that amount on line 30.
- S-16 Amount that could have been excluded from federal adjusted gross income had the IRC 168(f)(8) election not been made (see A-11 for a definition of safe harbor leases) If an amount could have been excluded from federal adjusted gross

income (except for mass transit vehicles) had the safe harbor election not been made on your federal return for agreements entered into before January 1, 1984, **then** you must include that amount on line 30.

S-17 New York depreciation allowed — New York does not allow ACRS depreciation for property placed in service inside or outside New York State during tax years 1981, 1982, 1983, and 1984. You must figure your New York State depreciation by using one of the methods provided for in section 167 of the Internal Revenue Code as it was in effect on December 31, 1980 (e.g., straight line, declining balance, etc.).

For property (except for property classified as IRC section 280F property) placed in service outside New York State for tax years beginning after 1984 but before 1994, New York did not allow ACRS or MACRS depreciation under section 168 of the IRC. Instead, New York allowed the depreciation deduction that would have been allowed under IRC section 167 as it was in effect on December 31, 1980.

However, if you claimed ACRS depreciation on your federal return for property not classified as IRC section 280F property and that property was placed in service outside New York State in tax years beginning after December 31, 1984, but before January 1, 1994 (including property on which ACRS depreciation was figured in accordance with the Federal Tax Reform Act of 1986), then you may:

- continue using the pre-1981 IRC section 167 depreciation on that property, making the applicable depreciation addition and subtraction; or
- choose to switch to the IRC section 168 depreciation deduction.

If you choose to switch to the IRC section 168 depreciation deduction, you are no longer responsible for making the New York depreciation addition and subtraction adjustments since you will now be allowed to claim the same depreciation as was claimed on the federal tax return for property placed in service outside New York State during tax years 1985 through 1993. If you switch to IRC section 168 depreciation, you must use IRC section 168 depreciation from this taxable year forward, and you must use it for all subject property owned by the taxpayer. For more information concerning this property, see TSB-M-99(1)I. This TSB-M is available on the Department Web site (see *Need help?* on the back cover of these instructions).

If you claimed ACRS depreciation on your federal return for:

- property placed in service during tax years 1981 through 1984 (other than 280F property); or
- property placed in service outside New York State for 1985 through 1993 (other than 280F property) and you elect to continue using IRC 167 depreciation;

then include on line 30 the amount that was deducted in figuring your federal adjusted gross income. You must complete and attach Form IT-399, *New York State Depreciation Schedule.*

S-18 Amount of ACRS deduction which is greater than depreciation claimed for New York State (year of disposition adjustment) —

If you dispose of property that was placed in service inside or outside New York State after December 31, 1980, but before January 1, 1985, or property that was placed in service outside New York State after December 31, 1984, but before January 1, 1994 (except for section 280F property), and your total federal ACRS deduction is more than your New York depreciation deduction for that property, then complete Part II of Form IT-399, New York State Depreciation Schedule, to figure the amount of the adjustment to enter on line 30. See addition A-14 on page 20.

Subtractions S-19 and S-20 apply to S corporation shareholders only. For additional information see New York State Publication 35, New York Tax Treatment of S Corporations and Their Shareholders.

S-19 S corporation shareholders; disposition of stock or indebtedness with a reduced basis/New York additions previously made for distributions relating to stock, cash distributions during post termination transition period, and distributions of undistributed taxable income —

If you had a gain or loss reported on your federal income tax return because of the disposition of stock or indebtedness of an S corporation, and if that S corporation did not have an election to treat the corporation as a New York S corporation in effect for any taxable year beginning, in the case of a corporation taxable under Article 9-A, general business corporation, after December 31, 1980, and, in the case of a corporation taxable under Article 32, banking corporation franchise tax, beginning after December 31, 1996, then include on line 30 the reduction in basis of stock or indebtedness that is due to the application of Internal Revenue Code sections 1376(b) (as it was in effect for taxable years beginning before January 1, 1983) and 1367(a)(2)(B) and (C) for each taxable year that the New York election was not in effect.

If you previously made any New York additions to federal adjusted gross income required under addition A-17 on page 21 (section 612(b)(20) of the New York Tax Law) that were made with respect to the stock described above, **then** include the total of those additions on line 30.

Note: The Internal Revenue Code (IRC) sections referenced above pertain to the shareholder's pro rata share of S corporation loss and deduction that was required to be taken into account in figuring the shareholder's federal adjusted gross income.

25

New York subtractions (continued)

S-20 S corporation shareholders - pass-through income —

If you are a shareholder of an S corporation for which the election to be a New York S corporation was **not** in effect for the taxable year, **then** include on line 30 any S corporation pass-through income that was included in your federal adjusted gross income pursuant to section 1366 of the Internal Revenue Code.

S-21 Certain disability income that could have been deducted under former IRC section 105(d) — Disability income included in your federal adjusted gross income may be subtracted when figuring your New York adjusted gross income.

If you were not yet 65 when your tax year ended and you retired on disability and were permanently and totally disabled when you retired, then complete Form IT-221, *Disability Income Exclusion*, to compute your disability income exclusion to enter on line 30.

S-22 Accelerated death benefits received that were includable in federal gross income —

If you included in your federal adjusted gross income an amount received by any person as an accelerated payment or payments of part or all of the death benefit or special surrender value under a life insurance policy or a payment received as a viatical settlement, as a result of terminal illness defined as life expectancy of 12 months or less, or of a medical condition requiring extraordinary medical care of treatment, regardless of life expectancy, then include that amount on line 30.

S-23 Contributions for Executive Mansion, natural & historical resources, not deducted elsewhere —

If you made contributions for the purpose of the preservation, improvement, and promotion of the Executive Mansion as a historical and cultural resource of the state of New York, or if you made contributions to the Natural Heritage Trust for the purpose of the preservation and improvement of the natural and historical resources constituting the natural heritage of the people of the state of New York in furtherance of their welfare and prosperity, and you did not deduct the amounts in determining federal adjusted gross income or New York itemized deductions, then include that amount on line 30 (sections 54.15 and 55.15 of the Arts and Cultural Affairs Law).

S-24 Long-term residential care deduction —

If you were a resident in a continuing care retirement community that was issued a certificate of authority by the New York State Department of Health to operate as a continuing care retirement community, then include in line 30 the portion of the fees you paid during the year that are attributable to the cost of providing long-term benefits to you under a continuing care contract. However, do not enter more than the premium limitation shown for your age in the table below. If you and your spouse both qualify, you may each take the subtraction. However, you cannot claim any unused part of your spouse's subtraction.

Limitation

If your age at the end of 2002 was:	You cannot claim more than:
40 or younger	\$ 240
at least 41 but not older than 50	450
at least 51 but not older than 60	900
at least 61 but not older than 70	2,390
71 or older	2,990

S-25 Distributions made to a victim of Nazi persecution —

If you included in your federal adjusted gross income amounts received from an eligible settlement fund or grantor trust as defined by section 13 of the Tax Law (because you were an individual who was persecuted or targeted for persecution by the Nazi regime because of race, religion, ethnicity, sexual orientation, national origin or physical or mental disability or handicap), or distributions received because of your status as a victim of Nazi persecution, or as a spouse or heir of the victim (successors or assignees, if payment is from an eligible settlement fund or grantor trust), then include that amount on line 30.

S-26 Items of income related to assets stolen from, hidden from, or otherwise lost to a victim of Nazi persecution —

If you received items of income attributable to, derived from, or in any way related to assets stolen from, hidden from, or otherwise lost to a victim of Nazi persecution immediately prior to, during, and immediately after World War II, including but not limited to interest on the proceeds receivable as insurance under policies issued to a victim of Nazi persecution by European insurance companies immediately prior to and during World War II, or as a spouse or heir of such victim, and that income was included in your federal adjusted gross income, then include on line 30 the amount of that income included in federal adjusted gross income.

However, do not include on line 30 income attributable to assets acquired with assets as described above or with the proceeds from the sale of any asset described above. Also, do not enter on line 30 any income if you were not the first recipient of the asset, or if you are not a victim of Nazi persecution, or a spouse or descendent of a victim.

- S-27 Qualified emerging technology investments (QETI) You may defer the gain on the sale of qualified emerging technology investments (QETI) that are:
 - (1) held for more than 36 months; and
 - (2) rolled over into the purchase of a QETI within 365 days.

Replacement QETI must be purchased within the 365-day period beginning on the date of sale. The gain is not deferred and must be recognized to the extent that the amount realized on the sale of the original QETI exceeds the cost of replacement QETI. The gain deferral applies to any QETI sold on or after March 12, 1998, that meets the holding-period criteria. The gain deferred must be added back in the year the replacement QETI is sold.

If you elect to defer the gain from the sale of QETI, then include on line 30 the amount of the gain deferral to the extent the gain was included in federal adjusted gross income. If purchase of the replacement QETI within the 365-day period occurs in the same taxable year as the sale of the original QETI, or in the following taxable year and before the date your personal income tax return is filed, then, take the deduction on that return. If purchase of the replacement QETI within the 365-day period occurs in the following taxable year and on or after the date your personal income tax return is filed, then you must file an amended return to claim the deduction (see Form IT-201-X, Amended Resident Income Tax Return, on page 11).

A QETI is an investment in the stock of a corporation or an ownership interest in a partnership or limited liability company (LLC) that is a qualified emerging technology company. A QETI is also an investment in a partnership or an LLC to the extent that such partnership or LLC invests in qualified emerging technology companies. The investment must be acquired by the taxpayer as provided in Internal Revenue Code (IRC) section 1202(c)(1)(B), or from a person who acquired it pursuant to this section. IRC section 1202(c)(1)(B) requires the acquisition to be original issue from the company, either directly or through an underwriter, and in exchange for cash, services, or property (but not in stock).

A qualified emerging technology company (QETC) is a company that is located in New York State, that has total annual product sales of 10 million dollars or less, and meets either of the following criteria:

- its primary products or services are classified as emerging technologies; or
- it has research and development activities in New York State and its ratio of research and development funds to net sales equals or exceeds the average ratio for all surveyed companies classified (as determined by the National Science Foundation in the most recently published results from its Survey of Industry Research and Development, or any comparable successor survey, as determined by the Tax Department).

Tax computation

The lines for entering your federal itemized deductions are on Form IT-201-ATT. If you itemized your deductions on federal Form 1040, fill in lines 1 through 16, Part I, of Form IT-201-ATT. Compare the line 16 amount to your allowable standard deduction amount from the Standard deduction table below and enter the larger amount on line 34.

If you claim the standard deduction on line 34 and if the only entries made on Form IT-201-ATT are in Part I, do not attach Form IT-201-ATT to Form IT-201.

Line 34

Standard or itemized deduction

The deduction you take on line 34 depends on which deduction you took on federal Form 1040.

☐ If you took the standard deduction on your federal return or you did not have to file a federal return, you must take the standard deduction on line 34. Find the correct amount for your filing status in the Standard deduction table below and be sure to mark an X in the standard deduction box on line 34:

Standard deduction table Standard deduction enter on Form IT-201, Filing status line 34 1 Single and you marked item B Yes\$ 3,000 1 Single and you marked item B *No* 7,500 2 Married filing joint return 14,200 3 Married filing separate return 6,500 4 Head of household (with qualifying person) 10,500 ⑤ Qualifying widow(er) with dependent child 14,200

If you itemized your deductions on federal Form 1040, compare the Form IT-201-ATT, line 16 amount to your standard deduction from the table above. Your tax will be less if you enter on line 34 the larger of these amounts (if you marked filing status ③, see *Caution* below). To show which deduction you are taking, be sure to mark an *X* in either the standard or the itemized deduction box on line 34.

Note: If you paid qualified college tuition expenses, your New York itemized deduction may be increased to an amount greater than your New York standard deduction as shown in the chart above. You should complete Form IT-201-ATT, Part I, lines 1 through 16, to determine if your allowable New York itemized deduction is greater than your standard deduction.

Caution If you are married and filing separate returns (filing status ③), both of you must take the standard deduction unless both of you itemized deductions on your federal returns and both of you elect to itemize deductions on your New York returns.

If you elect to claim the itemized deduction on line 34 of your New York return, you must attach your completed Form IT-201-ATT to your Form IT-201.

Line 36

Dependent exemptions

Enter on line 36 the number of your dependent exemptions from the *Dependent exemption worksheet*, line e, below.

Caution: Unlike on your federal return, personal exemptions for yourself and for your spouse are **not** allowed on your New York State return.

If you did not have to file a federal return, enter on lines a, b, and d of the worksheet the number of exemptions that would be allowed for federal income tax purposes.



Dependent exemption worksheet -

Personal exemptions for you and for your spouse are **not** allowed.

- below b. -
- c. Add lines a and b c.
- e. Subtract line d from line c.
 This is the number of your
 dependent exemptions to
 enter in the box(es)
 on Form IT-201, line 36
 (see Example below) e. -

Line b instructions – If on your federal return you were entitled to claim a dependent as an exemption but chose not to, include that dependent on line b.

For example, if you were entitled to claim a dependent on your federal return but chose not to in order to allow your dependent to claim the federal education credit on his or her federal tax return, you may still claim him or her as a dependent on your New York return.

Example — If the result on line e above was "2," the entry on Form IT-201, line 36 would be:

36. 2,000.00

Since the value of each dependent exemption is \$1,000, the total value of dependent exemptions in this example is \$2,000.

Line 37

Taxable income

Subtract line 36 from line 35. The result is your taxable income. Use this amount to find your tax on line 38. If line 36 is more than line 35, leave line 37 blank.

For up-to-the-minute information on New York State tax matters, including matters that may affect your New York State personal income tax return, visit our Web site at www.tax.state.ny.us

Tax computation (continued)

Line 38

New York State tax — Find your New York State tax by using either the red New York State Tax Table on pages 65 through 72, or, if applicable, Tax computation worksheet 1 or Tax computation worksheet 2 below.

Please note: Failure to use either the correct tax table amount or the applicable tax computation worksheet below may result in you having to pay a penalty if the tax you report on line 38 of your Form IT-201 is less than the correct tax.

☐ If line 33 is \$100,000 or less –

If your New York adjusted gross income (amount on Form IT-201, line 33) is \$100,000 or less, find your New York State tax on the amount on line 37 by using the New York State Tax Table on red pages 65 through 72 of these instructions. Be sure you use the correct column. After you have found the correct tax, enter that amount on line 38.

If line 33 is more than	\$100,000	but	not
more than \$150,000 -			

If the amount on Form IT-201, line 33, is more than \$100,000 but not more than \$150,000, you must compute your tax using Tax computation worksheet 1 below; do not use the New York State Tax Table

	If	line	33	is	more	than	\$150	,000 –
--	----	------	----	----	------	------	-------	--------

If the amount on Form IT-201, line 33, is more than \$150,000, you must compute your tax using Tax computation worksheet 2 below; do not use the New York State Tax Table.



Tax computation worksheet 1 -

1.	Enter your New York adjusted gross income from Form IT-201, line 33	1.	
2.	Enter your taxable income from Form IT-201, line 37	2.	
3.	Multiply line 2 by 6.85% (.0685)	3.	
4.	Enter your New York State tax on the line 2 amount above from the New York State Tax Table on red		

- pages 65 through 72 4. _______

 5. Subtract line 4 from line 3 5. ______

- 8. Multiply line 5 by line 7 8.
- 9. Add lines 4 and 8.

Enter here and on Form IT-201, line 38. .. 9. .

111.	١

Tax computation worksheet 2 —

- Enter your taxable income from
 Form IT-201, line 37 1._
- 2. Multiply line 1 by 6.85% (.0685).

Enter	here and on	
Form	IT-201, line 38	 2.

Credits and other taxes

New York State household credit

Enter your New York State household credit. You qualify to claim this credit if you marked the No box for item B on the front page of your Form IT-201 and if you marked

☐ filing status ① **only (Single)** and the amount on Form IT-201, line 18, is **not** over \$28,000; or

☐ filing status ②, ③, ④, or ⑤ and the amount on Form IT-201, line 18, is not over

Filing status ① only (Single) - Use Household credit table I below to find the amount of your New York State household credit.

Filing status 2, 4 and 5 - Use Household credit table II below to find the amount of your New York State household credit. Married 1040EZ filers use column 2.

Filing status 3 only (Married filing separate return) - Use Household credit table III below to find the amount of your New York State household credit.

New York State Household credit table I Filing status ① only (Single)

If Form IT-201, line 18 is:		
Over	but not	enter on Form IT-201, line 39:
	over	
\$	\$ 5,000*	\$ 75
5,000	6,000	60
6,000	7,000	50
7,000	20,000	45
20,000	25,000	40
25,000	28,000	20
28,000		No credit is allowed; do
		not make an entry on
		Form IT-201, line 39.

* This may be any amount up to \$5,000, including "0" or a negative amount. **New York State** Household credit table II Filing status 2, 4 and 5

If Form IT-201, line 18 is:

		I WO MONO	o.,o o,	baa.
Over	but not over	1 Enter o	2 n Form I	3 T-20
\$	\$ 5,000*	\$ 90	105	120
5,000	6,000	75	90	10
6,000	7,000	65	80	9!
7,000	20,000	60	75	90
20,000	22,000	60	70	80
22,000	25,000	50	60	70
25,000	28,000	40	45	50
28,000	32,000	20	25	30
32,000		' No credi	t is allow	ed; c
		Form IT-	201, line	39.

And the number of exemptions from your Dependent exemption worksheet, line c, page 26 (married 1040EZ filers use column 2), is:

1	2	3	4	5	6	7	over 7**
Enter or	n Form I	T-201, li	ne 39:				
\$ 90	105	120	135	150	165	180	15
75	90	105	120	135	150	165	15
65	80	95	110	125	140	155	15
60	75	90	105	120	135	150	15
60	70	80	90	100	110	120	10
50	60	70	80	90	100	110	10
40	45	50	55	60	65	70	5
20	25	30	35	40	45	50	5
No credi	t is allow	ed; do n	ot make	an entr	v on		

- * This may be any amount up to \$5,000, including "0" or a negative amount.
- ** For each exemption over 7, add amount in this column to column 7 amount.

New York State Household credit table III

Filing status 3 only (Married filing separate return)

total from both r	eturns is:
Over	but not over
\$	\$ 5,000*
5,000	6,000
6,000	7,000
7,000	20,000
20,000	22,000
22,000	25,000
25,000	28,000
28,000	32,000
00 000	

If Form IT-201, line 18 ***

And the number of exemptions from both Dependent

total from both re	eturns is:	exempli	OII WOIR	Sneets,	iiiie c,	page 20	, 15.		
Over	but not over	1 Enter or	2 n Form I	3 T-201, li	4 ne 39:	5	6	7	over 7**
\$	\$ 5,000*	\$ 45	52.50	60	67.50	75	82.50	90	7.50
5,000	6,000	37.50	45	52.50	60	67.50	75	82.50	7.50
6,000	7,000	32.50	40	47.50	55	62.50	70	77.50	7.50
7,000	20,000	30	37.50	45	52.50	60	67.50	75	7.50
20,000	22,000	30	35	40	45	50	55	60	5
22,000	25,000	25	30	35	40	45	50	55	5
25,000	28,000	20	22.50	25	27.50	30	32.50	35	2.50
28,000	32,000	10	12.50	15	17.50	20	22.50	25	2.50
32,000		No credi	t is allow	ed; do n	ot make	an entr	y on		
		Form IT-	201, line	39.					

- This may be any amount up to \$5,000, including "0" or a negative amount.
- For each exemption over 7, add amount in this column to column 7 amount.
- If spouse is filing Form IT-203, use the amount from the Federal amount column, line 18.

Line 41

New York State nonrefundable credits

Enter the total amount of New York State nonrefundable credits from Form IT-201-ATT, Part IV, Section B, line 64. These are: resident credit, accumulation distribution credit, defibrillator credit, QEZE tax reduction credit, solar electric generating equipment credit, investment credit, financial services industry investment tax credit, EZ investment tax credit, EZ employment incentive credit, financial services industry EZ investment tax credit, financial services industry EZ employment incentive credit, EZ wage tax credit, ZEA wage tax credit, EZ capital tax credit, QETC employment credit, QETC capital tax credit, special additional mortgage recording tax credit carryover, solar and wind energy credit carryover, employment of persons with disabilities credit, alternative fuels credit, fuel oil storage tank credit, green building credit, low-income housing credit, and long-term care insurance credit. For more information, see *Instructions for* Form IT-201-ATT, Part IV, Other tax credits, on page 43.

Line 43

Net other New York State taxes

Enter the total amount of other New York State taxes from Form IT-201-ATT, Part II, line 36. These are: New York State tax on capital gain portion of lump-sum distributions, add-back of investment tax credit on early dispositions, add-back of financial services industry investment tax credit on early dispositions, add-back of financial services industry EZ investment tax credit and EZ employment incentive credit on early dispositions, add-back of EZ capital tax credit, EZ investment tax credit and EZ employment incentive credit on early dispositions, add-back of resident credit for taxes paid to a province of Canada, add-back of farmers' school tax credit on converted property, add-back of alternative fuels credit, add-back of QETC capital tax credit, add-back of QEZE credit for real property taxes, New York State separate tax on lump-sum distributions, and New York State minimum income tax. For more information, see Instructions for IT-201-ATT, Part II, Other New York State taxes, on page 42.

Credits and other taxes (continued)

Lines 45 through 51 apply only to New York City taxes. If you are not subject to New York City taxes, do not fill in these lines.

Line 45

City of New York resident tax

Find your New York City resident tax on the amount on line 37 by using the *City of New York Tax Table* on white pages 73 through 80 of these instructions. Be sure you use the correct column. After you have found the correct tax, enter that amount on line 45. There is an example at the beginning of the table to help you find the correct tax.

Do not complete line 45 if you were a New York City resident for only part of 2002. Use Form IT-360.1, Change of City Resident Status, to figure your part-year New York City resident tax, and transfer it to Form IT-201-ATT, Part III, Other city of New York taxes, line 37. For more information, see Form IT-360.1-I, Instructions for Form IT-360.1

If you are married and filing a joint New York State return and only one of you was a resident of New York City for all of 2002, do not enter an amount here. See the instructions for line 48 on page 30.

Line 46

City of New York household credit

Enter your New York City household credit. You qualify to claim this credit if you marked the *No* box for item B on the front page of your Form IT-201 and if you marked

☐ filing status ① only (Single) and the amount on Form IT-201, line 18, is not over \$12,500; or

☐ filing status ②, ③, ④, or ⑤ and the amount on Form IT-201, line 18, is **not** over \$22,500.

Caution: If you are married and filing a joint New York State return and only one of you was a resident of New York City for all of 2002, do not enter an amount here. See the instructions for line 48 on page 30.

Filing status 1 only (Single) - Use Household credit table \emph{IV} below to find the amount of your New York City household credit.

Filing status ②, ④ **and** ⑤ **-** Use *Household credit table V* below to find the amount of your New York City household credit. Married 1040EZ filers use column 2.

Filing status ③ only (Married filing separate return) - Use Household credit table VI below to find the amount of your New York City household credit.

* This may be any amount up to \$10,000, including "0" or a negative amount.

	City of New York Household credit table Filing status ②, ④ and ⑤								
If Form IT-201, line 18 is:	If Form IT-201, line 18 is:			f exemp page 26	tions fro (married	m your <i>L</i> 1 1040EZ	<i>Dependel</i> I filers us	nt exem _l se colun	otion nn 2), is:
				l	ı	1	I	I	over
Over	but not	1				5	6	7	7**
	over	Enter or	ı Form i	1-201, 11	ne 46:				
\$	\$15,000*	\$ 30	60	90	120	150	180	210	30
15,000	17,500	25	50	75	100	125	150	175	25
17,500	20,000	15	30	45	60	75	90	105	15
20,000	22,500	10	20	30	40	50	60	70	10
22,500			lit is allov -201, line		not mak	e an ent	ry on		

- This may be any amount up to \$15,000, including "0" or a negative amount.
- ** For each exemption over 7, add amount in this column to column 7 amount.

City of New York Household credit table VI Filing status 3 only (Married filing separate return) If Form IT-201, line 18 *** And the number of exemptions from both Dependent total from both returns is: exemption worksheets, line c, page 26 is: over 2 3 4 7 Over but not 5 6 7** over Enter on Form IT-201, line 46: \$ \$15,000* \$ 15 30 45 60 75 90 105 15 15,000 17,500 12.50 25 37.50 62.50 75 87.50 12.50 50 7.50 17,500 20,000 15 22.50 30 37.50 45 52.50 7.50 20,000 22,500 10 15 20 25 30 35 5 22,500 No credit is allowed; do not make an entry on Form IT-201, line 46. This may be any amount up to \$15,000, including "0" or a negative amount. For each exemption over 7, add amount in this column to column 7 amount.

*** If spouse is filing Form IT-203, use the amount from the **Federal amount column**, line 18.

Credits and other taxes (continued)

Line 48

Other city of New York taxes

Enter on this line the total amount of other New York City taxes from Form IT-201-ATT, line 41. These are: part-year city of New York resident tax, city of New York minimum income tax, full-year city of New York resident separate tax on lump-sum distributions, and full-year city of New York tax on capital gain portion of lump-sum distributions. For more information, see Instructions for Form IT-201-ATT, Part III, Other city of New York taxes, on page 43.

If you are self-employed and carry on a trade, business or profession in New York City, you may also be required to file Form NYC-202. City of New York Unincorporated Business Tax Return.

Since New York State does not administer the New York City unincorporated business tax, do not file your Form NYC-202 with your state

If you are married and filing a joint New York State return and only one of you was a resident of New York City for all of 2002, figure the New York City resident tax on the New York State taxable income of the city resident as would be required if separate federal returns were filed, reduced by the city of New York household credit (if applicable). Attach a separate piece of paper showing the computations. The spouse that was a part-year city of New York resident in 2002 should figure his or her part-year city of New York resident tax on Form IT-360.1. Transfer the combined tax amounts of both spouses from your separate piece of paper to line 48. Be sure to write the name and social security number of the New York City resident and Taxable income of New York City resident on the piece of paper.

If one spouse was a resident of New York City and the other a nonresident for all of 2002, figure on a separate piece of paper the New York City resident tax on the New York State taxable income of the city resident as would be required if separate federal returns were filed, reduced by the city of New York household credit (if applicable). Transfer the amount from your separate piece of paper to line 48. Be sure to write the name and social security number of the New York City resident and Taxable income of New York City resident on the piece of paper.

How to get New York City forms

If you need to get tax forms and instructions from the NYC Department of Finance, you can access the NYC government Web site at

http://www.nyc.gov/finance

You can also get forms by calling *New York City Tax Fax* at (718) 935-6114 from the telephone connected to your fax machine or modem (24 hours a day, 7 days a week); or by using the *Access Finance Kiosk* to print the forms you need (for hours and locations, call (718) 935-6736 and select message

A CD-ROM is available for viewing and printing forms. To order, call (718) 935-6739 any time, or call Taxpayer Assistance at (718) 935-6000 weekdays from 9 a.m. to 4:30 p.m.

Line 50

City of New York nonrefundable credits

Enter the total amount of city of New York nonrefundable credits from Form IT-201-ATT, Part IV, Section C, line 67. These are: full-year city of New York resident UBT credit, and the full-year city of New York accumulation distribution credit.

Lines 52, 53, and 54 apply only to Yonkers taxes. If you are not subject to Yonkers taxes, do not fill in these lines.

Line 52

City of Yonkers resident income tax surcharge

Enter on line 52 your Yonkers resident income tax surcharge from the *Yonkers worksheet*, line j, below. However, if you did not make an entry on line 44, leave line 52 blank also.

Vankara warkahaat

	TOTIKETS WOLKSTIEEL
a.	Amount from line 44 a
b.	Amount from Form IT-214, Claim for Real Property Tax Credit, line 17, if any b
C.	Amount from Form IT-216, Claim for Child and Dependent Care Credit line 14 (New York

Amount from Form IT-215, Claim for Earned Income Credit, line 16 (New York filing status 3 taxpayers transfer the amount from Form IT-215,

filing status 3 taxpayers,

see instructions for

Form IT-216) c.

- line 17), if any d. e. If you elected to claim
- the college tuition credit, the amount from Form IT-272, Claim for College Tuition Credit for New York State Residents, line 6 or 9, whichever applies e. __
- Amount from Form IT-201-ATT, Itemized Deduction. and Other Taxes. and Tax Credits. line 78, if any f. .
- g. Add lines b, c, d, e, and f ... g.
- Subtract line g from line a h. _
- Yonkers resident tax rate (5 percent) i. .
- Multiply line h by line i. Enter this amount on Form IT-201, line 52 j.

Do not complete line 52 if you were a Yonkers resident for only part of 2002. Use Form IT-360.1, Change of City Resident Status, to figure your part-year Yonkers resident income tax surcharge, and transfer it to Form IT-201, line 54. For more information, see Form IT-360.1-I, Instructions for Form IT-360.1.

If you are married and filing a joint New York State return and only one of you was a resident of Yonkers for all of 2002, figure the Yonkers resident income tax surcharge on the New York State tax of the city resident as would be required if separate federal returns were filed. Attach a separate schedule showing your computations and enter the amount computed on line 52. Be sure to write the name and social security number of the Yonkers resident, and Yonkers resident income tax surcharge on the schedule.

Line 53

City of Yonkers nonresident earnings tax

Complete line 53 only if you are subject to the Yonkers nonresident earnings tax.

If you were not a Yonkers resident but earned wages or conducted a trade or business there (either as an individual or a member of a partnership), you are subject to the Yonkers nonresident earnings tax. Fill in Form Y-203, City of Yonkers Nonresident Earnings Tax Return, and enter the tax on line 53. Attach Form Y-203 to the back of your Form IT-201. For more information, see the instructions for Form Y-203.

Line 54

Part-year city of Yonkers resident income tax surcharge

Enter your part-year Yonkers resident income tax surcharge. If you were a Yonkers resident for only part of 2002, fill in Form IT-360.1 and attach it to your return. If you were subject to the Yonkers nonresident earnings tax for the remainder of the year, see the instructions for Form Y-203. For more information, see Form IT-360.1-I, Instructions for Form IT-360.1.

Voluntary gifts/contributions

Line 56

You may elect to make a voluntary gift or contribution to any of the five funds listed below. Enter your gift/contribution in the amount boxes to the right of the fund you wish to contribute to. Enter on line 56 the total amount of gifts/contributions made to one or more of the funds. For more information and a brief description of each fund, also see below and page 36.

Your contributions/gifts will reduce your refund or increase your tax payment. You cannot change the amount(s) you give after you file your return.

Return a Gift to Wildlife

If you want to return a gift to wildlife, enter the amount of your gift in the designated boxes at the left of line 56. The amount you give must be in whole dollars: \$5, \$10, \$20, or any other amount. Include this amount in the total gifts/contributions on line 56.

Missing and Exploited Children Clearinghouse (MECC) Fund (Missing/Exploited Children Fund)

If you want to contribute to the Missing and Exploited Children Clearinghouse (MECC) Fund, enter any whole dollar amount in the designated boxes at the left of line 56. Include this amount in the total gifts/contributions on

Breast Cancer Research and Education Fund

(Breast Cancer Research Fund)

If you want to contribute to the Breast Cancer Résearch and Education Fund, enter any whole dollar amount in the designated boxes at the left of line 56. Include this amount in the total gifts/contributions on line 56. New York State will match contributions to the Breast Cancer Research and Education Fund, dollar for dollar.

United States Olympic Committee/ **Lake Placid Olympic Training Center** (Olympic Fund)

If you want to contribute to the U.S. Olympic Committee/Lake Placid Olympic Training Center Fund, enter \$2 in the designated box at the left of line 56. (If you are filing jointly, filing status 2, and your spouse also wants to contribute, enter \$4.) Include this amount in the total gifts/contributions on line 56.

Gift for Alzheimer's Disease Assistance Fund (Alzheimer's Fund)

If you want to contribute to the Alzheimer's Disease Assistance Fund, enter any whole dollar amount in the designated boxes at the left of line 56. Include this amount in the total gifts/contributions on line 56. New York State will match contributions to the Alzheimer's Disease Assistance Fund, dollar for dollar.

Lake Placid Olympic **Training Center Fund**

New York State is home to one of just three U.S. Olympic Training Centers. The \$16 million Lake Placid complex,



New York State Olympic Regional Development Authority, features 96 hotel-style rooms, a gymnasium, sports medicine,

weight training and dining facilities. Your voluntary contribution on your tax return to the Olympic Training Center fund will help provide the necessary facilities for America's Olympic hopefuls. The Lake Placid training center is used principally by the Olympic winter sports of bobsled, biathlon, luge, speed skating, figure skating, ice hockey and skiing as well as certain summer Olympic sports. In addition to these winter sports, some summer sports include: mountain biking, volleyball, handball, canoe/ kayak, rhythmic gymnastics, and boxing.



Your voluntary contribution helps the New York State Missing and Exploited Children Clearinghouse to provide direct assistance to parents, law enforcement officials and others when searching for missing and abducted children. Contributions also support statewide dissemination of informational and educational materials, and advanced training for law enforcement officers in the area of missing, abducted and exploited children. Additional information, including a listing of all available services, can be obtained by contacting the Clearinghouse at 1 800 FIND-KID or via the Internet

(http://criminaljustice.state.ny.us)



supported ground-breaking research projects in New York State. More dollars will support more studies that bring us closer to the cures and the prevention of breast cancer. Look for the line on your state tax form and write in a tax-deductible donation that could help put an end to this dreaded disease. New York State will match this donation to the Breast Cancer Research and Education Fund, dollar for dollar.

Payments and refundable credits

Line 58

New York State child and dependent care credit

Enter the amount of New York State child and dependent care credit from Form IT-216. Attach Form IT-216 to your return. You can claim this credit if you were allowed a credit on your federal income tax return.

You may be eligible to claim a New York State child and dependent care credit even if you did not claim the credit on your federal return or did not have to file a federal return. For married taxpayers, if you did not have to file a federal return, you must file a joint New York State return to be eligible to claim the credit. For more information, see the instructions for Form IT-216 on page 59.

Line 59

New York State earned income credit

Enter the amount of New York State earned income credit. You can claim this credit if you were allowed an earned income credit on your federal income tax return.

To claim this credit, fill in Form IT-215, Claim for Earned Income Credit, and transfer the amount from Form IT-215 to Form IT-201, line 59. Attach Form IT-215 to your return. For more information, see Instructions for Form IT-215 on page 57 of these instructions.

If you are having the IRS compute your federal earned income credit, complete lines 1 through 10, of Form IT-215, and write *EIC* in the white area (not in the boxes) to the left of line 59 of Form IT-201. Be sure to fill in the rest of the payment section of your Form IT-201 (lines 60 through 67). Do **not** complete lines 68 through 72. The Tax Department will figure your New York State earned income credit for you.

If you are due a refund, we will send you the refund along with a statement that shows how the refund was computed. If you owe tax, you will receive a bill that must be paid within 21 days, or by April 15, 2003.

Line 60

Real property tax credit

If you qualify, enter on this line your real property tax credit.

To claim this credit, fill in Form IT-214, Claim for Real Property Tax Credit for Homeowners and Renters, and transfer the amount from Form IT-214 to Form IT-201, line 60. Attach Form IT-214 to your return. For more information, see *Instructions for Form IT-214* on page 54 of these instructions.

Line 61

College tuition credit

If you qualify, enter on this line your college tuition credit.

To claim the credit, fill in Form IT-272, Claim for College Tuition Credit for New York State Residents, and transfer the amount from Form IT-272 to Form IT-201, line 61. Attach Form IT-272 to your return. For more information, see *Instructions for Form IT-272*, on page 63 of these instructions.

Line 62

City of New York school tax credit

Please note: If you qualify for the city of New York school tax credit, answer question 1 and, if applicable, question 2 at Item (E) on the front of your Form IT-201.

Enter on line 62 your city of New York school tax credit. You qualify to claim this credit if you or your spouse, if filing a joint return, were city of New York residents or part-year residents, and you marked an *X* in the *No* box for *Item (B)* on the front of your Form IT-201.

If you are claiming filing status ①, ③, ④, or ⑤, figure your credit using *Table 1* below if you were a full-year city resident, or *Table 2* below if you were a part-year city resident.

If you are claiming filing status ②, figure your credit using *Table 1* if both spouses were full-year city residents. If both spouses were not full-year city residents, see the special rule below.

Special rule for filing status ② - If both spouses were part-year city residents, find your part-year city of New York school tax credit using filing status ② and *Table 2*. If both spouses do not have the same resident period, figure the credit using the spouse with the longer city resident period.

Example 1: You were a 5-month city of New York resident and your spouse was an 8-month city of New York resident, and you marked filing status ②, married filing joint return. You are entitled to a credit of \$83.33 (using the 8-month period from Table 2).

Married taxpayers (filing status ③) – If you are figuring your city of New York tax separately, you must determine your city of New York school tax credit from the applicable table below using filing status ③.

If one spouse is a city resident and the other is a city nonresident for the entire year, and you are figuring your city of New York tax as married filing separately, then determine the city of New York school tax credit for the city resident spouse using *Table 1* and filing status ③. The nonresident spouse is not entitled to a credit.

If one spouse is a resident and the other is a nonresident but you **elect** to figure your city of New York tax as if both were residents for the entire year, determine your credit using *Table 1* and filing status ②.

If one spouse is a city resident and the other is a part-year city resident, and you are figuring your city of New York tax as married filing separately, then determine your credit using the *City of New York school tax credit worksheet* and *Table 1*, filing status ③, for the resident spouse; use the worksheet and *Table 2*, filing status ③, for the part-year resident spouse.

Example 2 — Full-year resident and a part-year resident spouse:

You and your spouse are filing a joint New York State income tax return (filing status ②) on Form IT-201. You were a resident of New York City for the entire 2002 tax year. However, your spouse was a New York City resident for only 3 months during the year.

If one spouse is a full-year city resident and one spouse is a part-year city resident, you must figure your credit separately. To figure your combined school tax credit, you will have to get your amount from the full-year resident table below using filing status ③, and your spouse's from the proration chart using filing status ③. You are allowed a credit of \$62.50, and your spouse is allowed a credit of \$15.63. Therefore your total combined city of New York school tax credit to be entered on line 62 for tax year 2002 is \$78.13.

If one spouse was a city of New York part-year resident and the other spouse was a city nonresident for the entire year, determine your credit using *Table 2* and filing status ③. The nonresident spouse is not entitled to the credit.

Table 1 - Full-year city of New York residents: city of New York school tax credit table Filing status: Your credit is: Single, filing status ① Married filing separate return, \$ 62.50 filing status 3 Head of household, filing status 4 - Married filing joint return, filing status ② Qualifying widow(er) with dependent child, \$ 125 filing status 5

Table 2 - Part-year city of New York residents: city of New York school tax credit proration chart

Resident period (# of months)	Filing status ①, ③ and ④ only	Filing status ②, and ⑤ only					
1 2 3 4 5 6 7 8 9 10 11 12	\$ 5.21 10.42 15.63 20.83 26.04 31.25 36.46 41.67 46.88 52.08 57.29 62.50	\$ 10.42 20.83 31.25 41.67 52.08 62.50 72.92 83.33 93.75 104.17 114.58 125.00					

Payments and refundable credits (continued)

City of New York school tax credit worksheet - filing status 2 only 1 Full-year resident spouse's

- credit from Table 1 1 _
- Part-vear resident spouse's allowable credit from Table 2 ... 2 =
- Add lines 1 and 2. This is your city of New York school tax credit. Enter here and on Form IT-201, line 62 3 .

Line 63

Other refundable credits

Enter the total amount of other refundable credits from Form IT-201-ATT, Part IV. Section D, line 82. These are: farmers' school tax credit, investment credit for new businesses, financial services industry investment tax credit for new businesses, EZ investment tax credit for new businesses, EZ employment incentive credit for new businesses, financial services industry EZ investment tax credit for new businesses, financial services industry EZ employment incentive credit for new businesses, EZ wage tax credit for new businesses, ZEA wage tax credit for new businesses, QETC employment credit for new businesses, IMB credit for energy taxes, QEZE credit for real property taxes, New York State claim of right credit, city of New York claim of right credit, and city of Yonkers claim of right credit. For more information, see Instructions for Form IT-201-ATT, Part IV, Section D, Refundable New York State, city of New York, and Yonkers credits, on page 45.

Line 64

Total New York State tax withheld

Enter your total New York State tax withheld as shown on your wage and tax statement(s), federal Form W-2.

If you marked filing status 2, enter the total New York State tax withheld for you and your spouse.

Staple your wage and tax statement(s), federal Form W-2 (Copy 2), to the front bottom of your return as shown in Step 7 on page 38 of these instructions. The amount on line 64 should be the same as the total New York State tax withheld on your statement(s).

If New York State tax was withheld from annuities, pensions, retirement pay or IRA payments, staple Copy 2 of federal Form 1099-R to your return.

If New York State tax was withheld from New York State lottery distributions, staple Copy 2 of federal Form W-2G to the front bottom your return.

If you did not have New York City tax withheld skip line 65.

Line 65

Total city of New York tax withheld

Enter your total New York City tax withheld as shown on your wage and tax statement(s).

If you marked filing status ②, enter the total New York City tax withheld for you and your spouse.

Staple your wage and tax statement(s), federal Form W-2 (Copy 2), to the front bottom of your return as shown in Step 7 on page 38 of these instructions. The amount on line 65 should be the same as the total city of New York tax withheld on your statement(s).

If New York City tax was withheld from annuities, pensions, retirement pay or IRA payments, staple Copy 2 of federal Form 1099-R to your return.

If New York City tax was withheld from New York State lottery distributions, staple Copy 2 of federal Form W-2G to the front bottóm of your return.

If you did not have Yonkers tax withheld, skip line 66.

Line 66

Total city of Yonkers tax withheld

Enter your total Yonkers tax withheld as shown on your wage and tax statement(s).

If you marked filing status 2, enter the total Yonkers tax withheld for you and your spouse.

Staple your wage and tax statement(s) federal Form W-2 (Copy 2), to the front bottom of your return as shown in Step 7 on page 38 of these instructions. The amount on line 66 should be the same as the total city of Yonkers tax withheld on your statement(s).

If Yonkers tax was withheld from annuities, pensions, retirement pay or IRA payments, staple Copy 2 of federal Form 1099-R to the front bottom of your return.

If Yonkers tax was withheld from New York State lottery distributions, staple Copy 2 of federal Form W-2G to the front bottom of your return.

Line 67

Total of estimated tax payments, and amount paid with Form IT-370

Enter on this line the total of your estimated tax payments for New York State, New York City and Yonkers. Also enter the amount you paid with Form IT-370, Application for Automatic Extension of Time to File for Individuals.

Estimated tax paid

Include on line 67 the total of your 2002 estimated tax payments (include your last installment, even if paid in 2003) and any overpayment that you asked us to apply from your 2001 return to your 2002 estimated tax. If this amount was adjusted by the Tax Department after you filed your 2001 return, please enter the adjusted

If you marked filing status 2 but made séparate 2002 estimated tax payments (Form IT-2105), enter your combined total estimated tax paid. If you have separate estimated tax accounts, you will receive separate account statements. If the amount does not agree with the account statement(s) included in your estimated tax packet(s), complete Form IT-2105.1 for each account in error and fax or mail the Form(s) IT-2105.1 immediately.

Fax: (518) 457-2249 or mail: NYS Tax Department, Estimated Tax Unit,
Building 8, Room 200, W A Harriman
Campus, Albany NY 12227. Do not use a preaddressed peel-off label for this form.

You can check your balance and reconcile your estimated tax account by accessing our Web site at www.tax.state.ny.us and clicking on Electronic Services.

If you are a beneficiary of an estate or trust and are claiming your portion of any payment of estimated taxes allocated to you by the estate or trust, include your amount on line 67 and attach a copy of the notification issued by the estate or trust to the front of your return. This notification must include the name and identifying number of the estate or trust and the amount allocated to you.

Do not include any amounts you paid for the **New York City** unincorporated business tax. File the New York City unincorporated business tax return directly with the New York City Department of Finance.

☐ Amount paid with Form IT-370

If you filed Form IT-370 to get an extension of time to file Form IT-201, include on line 67 the amount you paid with Form IT-370. If you marked filing status 2 but filed **separate** Forms IT-370, enter the total amount you and your spouse paid with your separaté Forms ÍT-370.

Amount overpaid / Your refund

Line 69

Amount overpaid

If line 68 is more than line 57, subtract line 57 from line 68. This is your overpayment.

If you have to pay an estimated tax penalty (see line 73 instructions on page 35), subtract the penalty amount from the overpayment and enter the net overpayment on line 69.

Your net overpayment can be:

- 1) refunded to you (enter refund amount on line 70); or
- deposited directly into your bank account (enter refund amount on line 70 and fill in lines 70a, b, and c; see instructions for line 70 below); or
- applied to your 2003 estimated tax (enter on line 71); or
- 4) apportioned between 1) and 3), or 2) and 3).

You cannot request an overpayment credited toward your 2003 estimated tax to be refunded after April 15, 2003.

If your estimated tax penalty on line 73 is greater than your overpayment on line 69, enter the difference on line 72.

Line 70 Refund

Your refund

Enter the amount of your overpayment from line 69 that you want refunded to you. You must file a return to get a refund. The Tax Department will not refund an amount of one dollar or less unless you attach to your return a signed statement asking for it.

If you want us to deposit your refund directly into your bank account, see *Direct deposit* below.

Collection of debts from your refund — We will keep all or part of your refund if you owe past-due support or a past-due legally enforceable debt to the Internal Revenue Service (IRS) or a New York State agency. This includes any state department, board, bureau, division, commission, committee, public authority, public benefit corporation, council, office, or other entity performing a governmental or proprietary function for the state or a social services district. Any amount over your debt will be refunded.

Disclaiming of spouse's debt — If you marked filing status ② and you do not want to apply your part of the refund to your spouse's debt because you are not liable for it,

complete Form IT-280, Nonobligated Spouse Allocation and attach it (not a photocopy) to your original return. We need the information on it to process your refund as quickly as possible. Once you have filed your return, you cannot file an amended return to disclaim your spouse's defaulted student loan or past-due support liability or past-due legally enforceable debt owed to a state agency. (However, you will be notified if your refund is applied against your spouse's defaulted student loan or past-due support or past-due legally enforceable debt owed to a state agency and you did not attach Form IT-280 to your return. You will then have ten days from the date of notification to file Form IT-280. However, this will result in a delay in your refund and extra work for you.) For more information, see Form IT-280.

If you have any questions about whether you owe a past-due legally enforceable debt to the IRS or a state agency, contact the IRS or that particular state agency.

For New York State, New York City or Yonkers tax liabilities **only**, call 1 800 835-3554 (outside the U.S. and outside Canada call (518) 485-6800) or write to: NYS Tax Department, Tax Compliance Division, W A Harriman Campus, Albany NY 12227.



Complete lines 70a through 70c if you want us to deposit your refund directly into your bank account instead of sending you a check.

You can contact your financial institution to make sure that your deposit will be accepted and to get your correct routing and account numbers.

On line 70a, enter your 9-digit routing number. If the first two digits are not 01 through 12, or 21 through 32, the direct deposit will be rejected and a check sent instead. On the sample check below, the routing number is 090090099.

Your check may state that it is payable through a bank different from the one where you have your checking account. If so, do not use the routing number on that check. Instead, contact your bank for the correct routing number to enter on this line.

On line 70b, mark an **X** in the box for the type of account, checking or savings.

On line 70c, enter the account number where you want your refund deposited. If you selected *Checking* on line 70b, enter the account number shown on your checks. (On the sample check below, the account number is 1357902468. Be sure not to include the check number.)

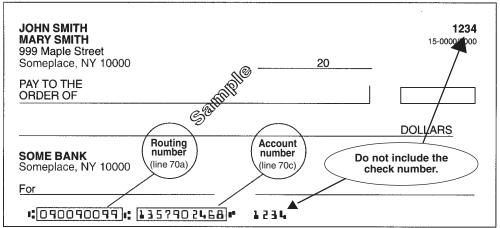
If you chose *Savings* on line 70b, you can get your savings account number from a preprinted savings account deposit slip, your passbook or other bank records, or from your financial institution.

The account number can be up to 17 characters (both numbers and letters). Include hyphens but omit spaces and special symbols. Enter the number from left to right and leave any unused boxes blank. On the sample check, the account number is 1357902468.

The Tax Department will not notify you that your refund has been deposited. However, if the amount we deposit is different from the amount of refund you claimed on your return, we will send you a written explanation of the adjustment within two weeks from the date your refund is deposited.

We will make every effort to comply with your request for direct deposit. However, we cannot be responsible when a bank refuses a direct deposit. Some financial institutions, for example, do not allow a joint refund to be deposited into an individual account. If your bank refuses the direct deposit or the deposit cannot be made for any other reason, we will send a check to the mailing address shown on your return.

If you encounter any problem with the direct deposit of your refund to your account, call toll free 1 800 321-3213. The processing time for an income tax return is approximately six to eight weeks.



Note: The routing and account numbers may appear in different places on your check.

Line 71

New York State, city of New York and city of Yonkers estimated tax only for 2003

Enter the amount of overpayment from line 69 that you want applied to your New York State, New York City and Yonkers estimated tax for 2003. Do not include any amount that you claimed as a refund on line 70.

This election to apply all or part of the amount overpaid to your 2003 estimated tax generally cannot be changed after April 15, 2003.

Amount you owe

Line 72 Owe

Amount you owe

If line 68 is less than line 57, subtract line 68 from line 57. This is the amount you owe.

If you owe more than one dollar, include full payment with your return. (You do not have to pay one dollar or less.) Make your check or money order payable to *New York State Income Tax* and write your social security number and *2002 Income Tax* on it. **Do not send cash.**

You may also pay your taxes by **credit card** (see boxed instructions below).

If you also have to pay an estimated tax penalty (see line 73 instructions to the right), that amount must be included on line 72 with any tax you owe. Send one check or money order for the total amount (estimated tax penalty plus tax due).

Staple your payment to the front of your return where indicated.

New for 2002

If your software package prints a two-dimensional (2D) bar code as page one of your Form IT-201, staple your payment to the front of the 2D bar code page where indicated, place the 2D bar code page face up on top of the next page of Form IT-201, and staple the entire return at the top of the 2D bar code page.

If you include penalties or interest with your check or money order, identify and enter those amounts in the white area (not in the boxes) to the left of the Owe box at line 72 of Form IT-201.

Installment payments — If you cannot pay the full amount you owe as shown on line 72 of your 2002 income tax return, you can ask to make monthly installment payments. However, you will be charged interest and may be charged a late payment penalty on any tax not paid by April 15, 2003.

To limit the interest and penalty charges, file your return on time and pay as much of the tax as possible with your return.

Before you request an installment payment agreement, you should consider other alternatives such as a commercial or private loan.

To be considered for an installment agreement, you must complete New York State Form DTF-383, Income Tax Installment Payment Agreement Request. To get Form DTF-383, use the forms order blank Forms and Publications Ordering Information (Form IT-86) that came with your income tax packet. If you do not have an order blank, see Need help? on the back cover.

You must attach your completed Form DTF-383 to the front of the 2002 income tax return you file. Your request for an income tax installment payment agreement will be considered based upon the information you provide. We will notify you if your request is approved or denied.

Line 73

Estimated tax penalty

Generally, you are not subject to a penalty if your 2002 prepayments equal at least 100% of your 2001 tax (110% of that amount if you are not a farmer or fisherman and the New York adjusted gross income shown on that return is more than \$150,000 or, if married filing separately, more than \$75,000) based upon a return covering 12 months. However, if line 72 is at least \$300 and, in addition, represents more than 10% of the tax shown on your 2002 return or you underpaid your estimated tax liability for any payment period, you may owe a penalty. For more information, get Form IT-2105.9, *Underpayment of Estimated Tax by Individuals and Fiduciaries*, to see if you owe a penalty and how to figure the amount.

If you owe an estimated tax penalty, enter the penalty amount on line 73. Also add the penalty amount to any tax due and enter the total on line 72. If you are due a refund, subtract the estimated tax penalty amount from the overpayment and enter the net result on line 69. Be sure to attach Form IT-2105.9 to your return.

Do not include any other penalty or interest amounts on line 73. If you include penalties or interest with your check or money order, identify and enter these amounts in the white area (not in the boxes) to the left of the **Owe** box at line 72 of Form IT-201.

Pay your taxes by credit card

You can use your American Express Cards ®, Discover®/Novus®, MasterCard®, or Visa® to pay the amount you owe on your 2002 New York State income tax return. You can pay your income taxes due with your return by credit card using a touch-tone phone or through the Internet. The credit card service provider **will charge** you a convenience fee to cover the cost of this service, and you will be told the amount before you confirm the credit card payment. **Please note** that the convenience fee, terms, and conditions may vary between the credit card service providers. These are the same credit card service providers that have agreements with the IRS to process income tax payments.

You can make your payment by credit card regardless of how you file your income tax return. For returns filed before the due date, you can make credit card payments any time up to the due date. For returns filed on or after the due date, you should make your credit card payment at the same time you file your return. Credit cards cannot be used to pay any tax due on an amended return or any bill you may receive, even if the bill is for unpaid amounts due from your return.

You can pay your income taxes due with your return using either of the two credit card service providers listed below.

Official Payments Corp.sm Call toll free 1 800 2PAYTAXsm (1 800 272-9829), or

Visit their Web site at www.officialpayments.com

OR

Link2Gov Corporation
Call toll free 1 866 TAXESNY
(1 866 829-3769), or

Visit their Web site at www.nytaxpayment.com

You can also connect to either of these Web sites by going to the Tax Department's Web site at **www.tax.state.ny.us** and clicking on **Electronic Services**.

Whether paying by telephone or through the Internet, follow the simple instructions to enter personal identifying information, the credit card number and expiration date, and the amount of the payment (**line 72 of Form IT-201**). Have a copy of your completed New York State income tax return available. You will be told the amount of the convenience fee that the credit card service provider will charge you to cover the cost of this service. At this point you may elect to accept or cancel the credit card transaction.

If you accept the credit card transaction you will be given a confirmation number. Please keep this confirmation number as proof of payment.

For additional information on the credit card program, log on to the Tax Department's Web site at www.tax.state.ny.us and click on Electronic Services.

Third-party designee

New for 2002

If you want to authorize a friend, family member, or any other person (third-party designee) you choose to discuss your 2002 tax return with the New York State Tax Department, mark an *X* in the *Yes* box in the *Third-party designee* area of your return. Also, enter the designee's name, phone number, and any five numbers the designee chooses as his or her personal identification number (PIN). If you want to authorize the paid preparer who signed your return to discuss it with the Tax Department, just enter *Preparer* in the space for the designee's name. You do not have to provide the other information requested.

If you marked the Yes box, you (and your spouse, if filing a joint return) are authorizing the Tax Department to discuss with the designee any questions that may arise during the processing of your return. You are also authorizing the designee to:

- give the Tax Department any information that is missing from your return,
- call the Tax Department for information about the processing of your return or the status of your refund or payment(s), and
- respond to certain Tax Department notices that you shared with the designee about math errors, offsets, and return preparation.
 The notices will not be sent to the designee.

You are not authorizing the designee to receive any refund check, bind you to anything (including any additional tax liability), or otherwise represent you before the Tax Department. If you want the designee to perform those services for you, you must file Form POA-1, *Power of Attorney*, making that designation with the Tax Department. Copies of statutory tax notices or documents (such as a *Notice of Deficiency*) will only be sent to your designee if you file Form POA-1.

The third-party designee authorization cannot be revoked. However, the authorization will automatically end on the due date (without regard to extensions) for filing your 2003 tax return. For most taxpayers the due date will be April 15, 2004.


Now continue with *Step 4* on page 37.

Don't delay your refund

We want to send your refund to you as soon as possible. You can help us by filing an error-free return. Be sure that you have checked your correct filing status and that you have signed your return, entered your social security number(s), and attached your wage and tax statements so that we do not have to send your return back to you. Please check the figures on your return and carefully follow steps 5, 6, 7, 8, and 9 on pages 37 and 38 of these instructions.

Gift for the Alzheimer's Disease Assistance Fund

Gifts to this fund support planning and carrying out the Alzheimer's Disease Assistance Program administered by the New York State Department of Health. This program is designed to provide education, counseling, respite and other support services. These services are focused to families and caregivers, and the health care professionals that serve them. New York State will match this donation to the Alzheimer's Disease Assistance Fund, dollar for dollar.



Step 4

Check the figures on your return and any attachments.

Need help? See the back cover of these instructions.

Step 5

Complete the top of the front page of your return.

Peel-off label —

- Remove the peel-off label from inside your packet and place it in the name and address box at the top of your return.
- Check the label to make sure the information on it is complete and correct. The label is designed to include two bar codes which represent the numeric information on the label. It will allow us to take advantage of the latest technology available to process your return.

School district code Your name Spouse's name Number and street City County

State ZIP code

Also on the label is a single letter that indicates the form you filed last year.

- If your name or your spouse's name or your address is wrong, cross it out and make the corrections directly on the label. Space for each name on the label is limited to 36 characters. Do not correct the label if it is correct except for some missing final characters.
 - If any other information is incorrect or missing - or if you do not have a peel-off label - enter the correct information in the white spaces and boxes.

Please keep your name and address entries within the spaces provided. For example, your first name and middle initial should not go past the vertical line separating them from your last name, and your last name should start to the right of the vertical line. Similarly, your mailing address, ZIP code, etc., should be kept within the boxes provided.

Do not enter information in the white spaces of the address, the county of residence, the school district name or school district code number boxes if all the information on the peel-off label is correct.

Social security numbers —

You must enter your social security number(s) in the boxes to the right of your name(s) or the peel-off label. Be sure your social security numbers are in the same order as your names.

School district name and code number —

If your public school district code number is missing or incorrect:

 Enter the correct code number in the three boxes at the top of your return. Also enter in the white space above the code number the name of your public school district. This is the district where you were a resident on December 31, 2002. School districts and code numbers are on pages 81 through 84 of these instructions. If you do not know the name of your school district, contact your nearest public school. You must enter your school district name and code number even if you were absent from the school district temporarily, if the school your children attended was not in your school district, or if you had no children attending school. School aid may be affected if the school district name or code number is not correct.

Permanent home address –

You must provide your permanent home address if you use your post office box number on your return.

Enter your permanent home address within New York State on December 31, 2002, if it is **not** the same as the address on your peel-off label.

We ask for your permanent home address to verify your school district name and code number, which are used in figuring state aid to local school districts.

Your permanent home address is the address of the dwelling place in New York State where you actually live, whether you or your spouse own or rent it. A summer or vacation home is not your permanent home.

Your permanent home address is not always the same as the mailing address that is entered on your income tax return. For example, you may use a post office box number for your mailing address; this is not your permanent home address.

- If you use a paid preparer and you use the preparer's address as your mailing address, enter the address of your permanent home in the space provided.
- If you are a permanent resident of a nursing home, enter the nursing home address as your permanent home address.
- If you are in the armed forces and your permanent home was in New York State when you entered the military, enter your New York permanent home address regardless of where you are stationed.
- If you are married and maintain separate New York State residences and are filing separate New York State returns, enter as your permanent home address the address of your own residence.
- If you moved after December 31, 2002, enter your permanent home address as of December 31, 2002, **not** your current home address.

Death of taxpayer —

If a taxpayer is deceased, enter the decedent's **first name** and also enter the **date of death** in the boxes provided.

If you do not have a peel-off label -

Enter all of the following information in the white spaces and boxes at the top of the front page of your return.

name (first name first, middle initial, and last name last) and address (both names
if filing a joint réturn).

	social	security	number	(0)
- 1 - 1	Social	Security	HUHHE	13

New York State county of residence on December 31, 2002.

If you live in New York City, use the following county names:

J	
Borough you live in	use county
Manhattan	New York
Brooklyn	Kings
Bronx	
Queens	Queens
Staten Island	Richmond

school district name and code number.
permanent home address (if different from your mailing address, or if you are using a PO box).
the decedent's first name and date of death.

Make sure you receive your refund -

Every year about 40,000 refund checks are returned to the Tax Department, largely because of mailing address problems. Many of these checks eventually reach their owners after this delay, but many others never do, despite our best efforts.

You can receive your refund check without delay. Please remember these important points:

- We mail the refund to the address shown on the return.
- Don't assume that we already have your correct address. Check it.
- Use the label supplied with the return whenever possible. Make any corrections directly on the label; see *Peel-off label* above for details.
- Make sure the address is complete include c/o if necessary, and P.O. Box and apartment numbers, if any.
- If you're moving, notify the U.S. Postal Service of the new address.
- If you use a computer, make sure your software is printing your address properly.
- Make sure everything is legible.
- If someone else is preparing your return, make sure they have your correct address.

Step 6

Sign and date your return at the bottom on the back page.

You must sign and date your original return. If you are married and filing a joint return, you must both sign it. Your return cannot be processed if you do not sign it.

Enter your daytime telephone number including the area code. This voluntary entry will enable the Tax Department to correct minor errors or omissions by calling you rather than writing or sending back your return. You are not required to give your telephone number.

If the return is for someone who died and there is no surviving spouse to sign it, the name and address of the person signing it must be printed or typed below the signature.

You should keep a copy of your original return and attachments in a safe place in case you need to refer to them at a later date. If someone prepares your return for you, be sure to get a copy for your records.

A paid preparer must also sign your return.

If you pay someone to prepare your return, the paid preparer must also sign it and fill in the other blanks in the paid preparer's area of your return. A person who prepares your return and does not charge you should not fill in the paid preparer's area.

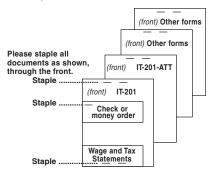
Note to paid preparers – When signing a taxpayer's New York State income tax return, you must enter the same identification number that you used on the taxpayer's federal income tax return, either your social security number or your federal preparer tax identification number (PTIN). If you did not prepare a federal income tax return for the taxpayer, you must use your PTIN if you have one; otherwise, use your social security number.

Step 7

Return assembly

Illustrated below is the correct way to assemble your return and the various attachments for the most efficient handling. You can help ensure that your return (and your refund, if you are entitled to one) is processed as quickly as possible by taking a few moments to assemble your forms as shown.

- Staple wage and tax statements to the front bottom of your return.
- Staple payments, if any, to the front of your return where indicated.
- Staple any other forms and correspondence behind your Form IT-201, face up.



New for 2002

If your software package prints a two-dimensional (2D) bar code as page one of your Form IT-201, place the 2D bar code page face up, on top of the next page of Form IT-201 and staple the entire return at the top of the 2D bar code page. Staple payments, if any, to the front of the 2D bar code page where indicated.

Step 8

Checklist

Before you mail your return, a quick check will help you avoid common errors that may delay your refund. **Did you:**

- attach your peel-off label? If you do not have a label, did you enter your name(s), address, county of residence, school district name and school district code number in the white spaces and boxes at the top of your return?
- enter your social security number(s) in the boxes to the right of your name(s) or your peel-off label?
- enter your permanent home address (if different from your mailing address)?
- mark an X in the box at item (C) on the front of Form IT-201 if you do not need a tax packet mailed to you for next year?
- mark an X in the box at item (D) on the front of Form IT-201 if you or your spouse maintained or had use of an apartment or any other living quarters in New York City during 2002?
- enter the number of months in the box(es) at item (E) that you (and your spouse if you are married) lived in New York City during 2002?
- mark an X in the Standard or Itemized deduction box on line 34 of Form IT-201?
- attach Form IT-201-ATT if you elected to claim the New York itemized deduction on line 34 of Form IT-201, or if you are claiming other New York State, New York City or Yonkers credits, or if you are subject to other New York State or New York City taxes?
- use the correct tax table(s) or tax computation worksheet?
- claim any credit(s) that you may qualify for and attach a copy of the credit form?
- mark an X in the Yes or No box in the Third-party designee area after line 73 if you want to authorize a friend, family member, the paid preparer who signed your return, or any other person you choose to discuss your 2002 tax return with the Tax Department?
- sign your return (both husband and wife must sign a joint return)?
- staple your wage and tax statement(s), federal Form W-2 (Copy 2), to the front bottom of your return?
- if paying by check or money order, make it payable to New York State Income Tax for the full amount you owe, and write your social security number and 2002 Income Tax on it?
- if paying by credit card, use either of the two credit card service providers listed on page 35?

Step 9

Use the preaddressed mailing envelope

To speed your refund, use the preaddressed envelope that came with your tax packet. If you do not have a preaddressed envelope, address your envelope —

STATE PROCESSING CENTER PO BOX 61000 ALBANY NY 12261-0001

Private delivery services

If you choose, you may use a private delivery service, instead of the U.S. Postal Service, to file your return and pay tax. However, if, at a later date, you need to establish the date you filed your return or paid your tax, you cannot use the date recorded by a private delivery service unless you used a delivery service that has been designated by the U.S. Secretary of the Treasury or the Commissioner of Taxation and Finance. If you have used a designated private delivery service and need to establish the date you filed your return, contact that private delivery service for instructions on how to obtain written proof of the date your return was given to the delivery service for delivery. If you use any private delivery service, whether it is a designated service or not, address your return to: State Processing Center, 101 Enterprise Drive, Kingston NY 12401.

The current designated private delivery services are:

- Airborne Express (Airborne):
 Overnight Air Express Service
 Next Afternoon Service
 Second Day Service
- 2. DHL Worldwide Express (DHL): DHL Same Day Service DHL USA Overnight
- Federal Express (FedEx):
 FedEx Priority Overnight
 FedEx Standard Overnight
 FedEx 2 Day
 FedEx International Priority
 FedEx International First
- 4. United Parcel Service (UPS):
 UPS Next Day Air
 UPS Next Day Air Saver
 UPS 2nd Day Air
 UPS 2nd Day Air A.M.
 UPS Worldwide Express
 UPS Worldwide Express Plus

Line instructions for Form IT-201-ATT, Itemized Deduction, and Other Taxes and Tax Credits

Purpose of Form IT-201-ATT — If you elect to claim the New York itemized deduction, or if you are subject to other New York State or New York City taxes, or if you are claiming other New York State, New York City, or Yonkers credits, fill in Form IT-201-ATT and attach it to your return. If you need more forms or schedules, see *Need help?* on the back cover

Be sure to carefully enter your money amounts in the boxes on lines 1 through 82. See *Filling in your tax return* on page 16 for more information.

Part I — New York State itemized deduction

If you itemized your deductions on federal Form 1040, fill in lines 1 through 16. Compare the line 16 amount to your allowable standard deduction amount from the *Standard deduction table* on page 26 of these instructions and enter the larger amount on line 34 of your Form IT-201.

If you completed the *Worksheet for figuring* which deduction is larger on page 8 of these instructions and you take the New York standard deduction, skip lines 1 through 16 of Form IT-201-ATT.

Lines 1 through 8

Enter on each line the total of each group of itemized deductions (medical and dental, taxes you paid, job expenses, etc.) and total itemized deductions exactly as you reported them on your federal *Schedule A — Itemized Deductions* (Form 1040).

If your federal adjusted gross income is more than \$137,300 (more than \$68,650 if married filing separately), you may not have been able to deduct all your federal itemized deductions. For those taxpayers with income above this amount, the total of Form IT-201-ATT, lines 1 through 7, in most instances will not equal the amount on line 8. The difference represents itemized deductions disallowed for federal purposes.

Line 9

State, local, and foreign income taxes ar	١d
other subtraction adjustments	

If your Form IT-201, line 18 amount is:

- □ \$137,300 or less (\$68,650 or less if you are married filing separately), and you itemized your deductions on your federal return, enter the amount of state, local and foreign income taxes included on line 2 of Form IT-201-ATT and any other subtraction adjustments (from itemized deductions), A through E, listed below.
- more than \$137,300 (more than \$68,650 if you are married filing separately), and you itemized your deductions on your federal return, complete Worksheet 1 and Worksheet 2 below.

	Morksheet 1	
	Long-term care adjust	ment
1.	Amount of long-term care premiums included on federal Schedule A, line 1	1
2.	Amount from federal Schedule A, line 1	2
3.	Divide line 1 by line 2 and carry the result to four decimal places	3
4.	Amount from federal Schedule A, line 4	4
5.	Multiply line 4 by line 3	5.
	more than \$137,300 (more than \$68,650 if you are married filing separately), also enter the line 5 amount on Worksheet 2, line 10, below.	

Worksheet 2 Subtraction adjustment limitation

1.	Enter amount from line 9 of the federal itemized deduction worksheet in the instructions for line 28 of federal Form 1040, Schedule A	1	
2.	Enter amount from federal itemized deduction worksheet, line 3		
3.	Divide line 1 by line 2 and carry the result to four decimal places	3.	
4.	Amount of state, local and foreign income taxes from federal Schedule A, lines 5 and 8		
5.	Amount of subtraction adjustments (from itemized deductions) A and B listed on this page that are included in		

- deductions) À and B listed on this page that are included in total federal itemized deductions from federal Schedule A, line 28, before any federal disallowance. Also include that portion of the deductions under subtraction adjustment D that is included in lines 18, 26, and 27 of federal Schedule A (e.g., contributions) 5.
- 6. Add line 4 and line 5 6. 7. Multiply line 6 by line 3 7.
- 8. Subtract line 7 from line 6 8. ___

10.	Enter the amount from
	Worksheet 1, line 5, above 10

11.	Add lines 8, 9, and 10.
	Enter the total on
	Form IT-201-ATT, line 9

Other subtraction adjustments from itemized deductions

On a separate sheet marked Form IT-201-ATT, line 9 — other subtraction adjustments, identify by item letter (from the list of subtractions below) other subtraction adjustments that apply to you. Show the amount of each and attach this sheet to your return. Total all your subtractions and include that amount in the total for line 9.

- A Ordinary and necessary expenses paid or incurred in connection with income, or property held for the production of income, which is exempt from New York income tax but only to the extent deducted in figuring your federal taxable income.
- **B** Amortization of bond premium attributable to 2002 on any bond whose interest income is exempt from New York income tax, but only to the extent deducted in figuring your federal taxable income.
- C Interest expense on money borrowed to purchase or carry bonds or securities whose interest is exempt from New York income tax.
- D If you are a shareholder of a federal S corporation that could elect but did not elect to be a New York S corporation, any S corporation deductions included in your federal itemized deductions. If an S corporation short year is involved, you must allocate those deductions.
- E Premiums paid for long-term care insurance to the extent deducted in determining federal taxable income. Complete **Worksheet 1** on this page.

Partners — Include on line 9 the subtractions described above that apply to your share of partnership deduction items (if not included in your New York subtractions on the front page of Form IT-201). Determine your share of partnership items from Form IT-204, Partnership Return.

S corporation shareholders — If you are a shareholder of a federal S corporation for which the election to treat the corporation as a New York S corporation was in effect for the tax year, or if you were not eligible to make the election to treat your corporation as a New York S corporation because the corporation is not subject to Article 9-A, general business corporation franchise tax, or Article 32, banking corporation franchise tax, include on line 9 subtractions A, B, C, and E described above that apply to your pro rata share of S corporation items of income, loss or deduction. If the election to be a New York S corporation terminated during the tax year, you must allocate those items. Obtain your share of S corporation items from the S corporation.

If you are a shareholder of a federal S corporation that could elect but did not elect to be a New York S corporation, include subtraction D only.

Line 10

Subtract line 9 from line 8 and enter the result.

If you made no entry on line 9, enter the amount from line 8 on line 10.

Line 11

Addition adjustments for itemized deductions

On a separate sheet marked *Form IT-201-ATT, Line 11 - Addition Adjustments to Itemized Deductions*, identify by item letter (from the list of additions below) addition adjustments that apply to you. Show the amount of each and attach this sheet to your return. Total all your additions and include that amount in the total for line 11.

- F Interest expense on money borrowed to purchase or carry bonds or securities whose interest is subject to New York income tax, but exempt from federal income tax, if this interest expense was not deducted on your federal return or shown as a New York subtraction on the front page of your state return.
- G Ordinary and necessary expenses paid or incurred during 2002 in connection with income, or property held for the production of income, which is subject to New York income tax but exempt from federal income tax, if these expenses were not deducted on your federal return or shown as a New York subtraction on the front page of your state return.
- H Amortization of bond premium attributable to 2002 on any bond whose interest income is subject to New York income tax, but exempt from federal income tax, if this amortization was not deducted on your federal return or shown as a New York subtraction on the front page of your state return.

Partners — Include on line 11 the additions described above that apply to your share of partnership deduction items (if not included in your New York additions on the front page of Form IT-201). Determine your share of partnership items from Form IT-204, Partnership Return.

S corporation shareholders — If you are a shareholder of a federal S corporation for which the election to treat the corporation as a New York S corporation was in effect for the tax year, or if you were not eligible to make the election to treat your corporation as a New York S corporation because the corporation is not subject to Article 9-A, general business corporation franchise tax, or Article 32, banking corporation franchise tax, include on line 11 additions F through H, described above, that apply to your pro rata share of S corporation items of income, loss or deduction. If the election to be a New York S corporation terminated during the tax year, you must allocate those items. Obtain your share of S corporation items from the S corporation.

Line 12

Add lines 10 and 11 and enter the total on line 12.

If you made no entry on line 11, enter the amount from line 10 on line 12.

Line 13

Itemized deduction adjustment Enter the amount of your itemized deduction adjustment. If Form IT-201, line 33 is: ☐ \$100,000 or less, leave line 13 blank. ☐ more than \$100,000 but not more than

- \$475,000, fill in **Worksheet 3** below.
- more than \$475,000 but not more than \$525,000, fill in **Worksheet 4** below.
- more than \$525,000, enter 50% (.50) of line 12 on line 13.



Worksheet 3 -

- New York adjusted gross income from Form IT-201, line 33 1.
- 2. Filing status ① or ③
 enter \$100,000 or filing
 status ④ enter
 \$150,000, or filing
 status ② or ⑤ enter
- 3. Subtract line 2 from line 1. (If line 2 is more than line 1, leave line 13 on Form IT-201-ATT blank. Do not continue with this worksheet.) ... 3._

\$200,000 2.

- 4. Enter the lesser of line 3 or \$50,000 4.
- 6. Enter 25% (.25) of Form IT-201-ATT, line 12 6.
- Multiply line 5 by line 6... 7._ Transfer this amount to Form IT-201-ATT, line 13.

For up-to-the-minute information on New York State tax matters, including matters that may affect your New York State personal income tax return, visit our Web site at www.tax.state.ny.us



- Worksheet 4 -

- and carry the result to four decimal places 2. _
- Enter 25% (.25) of Form IT-201-ATT, line 12 ... 3. _
- - Transfer this amount to Form IT-201-ATT, line 13.

Line 14

Subtract line 13 from line 12.

If you made no entry on line 13, enter the amount from line 12 on line 14.

including the college tuition itemized deduction, is

greater than your allowable standard deduction.

41

Line 15

College tuition itemized deduction

If you will not have any entries on lines 17 through 82 of your Form IT-201-ATT, complete Worksheet 5, College tuition itemized deduction, to the right to figure your college tuition itemized deduction.

Worksheet 5 will also help you determine if the college tuition itemized deduction or the college tuition *credit* offers you the greater tax savings.

You cannot claim both the college tuition itemized deduction and the college tuition credit.

If you elect to claim the college tuition itemized deduction, enter on line 15 the amount of your college tuition itemized deduction from Worksheet 5, line 6.

Before completing Worksheet 5, you must first complete the following, if applicable:

- Form IT-272, Claim for College Tuition Credit for New York State Residents;
- Form IT-214, Claim for Real Property Tax Credit for Homeowners and Renters;

on page 73 of these

instructions 23 -

- Form IT-215, Claim for Earned Income Credit; and
- Form IT-216, Claim for Child and Dependent Care Credit.

Please note:

If you will have any entries on Form IT-201-ATT, lines 17 through 82, Worksheet 5 will not accurately help you determine if the college tuition itemized deduction or the college tuition credit offers you the greater tax savings because any other New York State taxes and credits you may be able to claim will misrepresent your tax.

In order to determine if the credit or the itemized deduction offers you the greater tax savings, you will need to figure your tax liability claiming the college tuition credit first and then figure your tax liability claiming the college tuition itémized deduction second. You should then claim the one that results in the lesser tax.

If you completed the College tuition credit worksheet in the instructions for Form IT-200, line 38, and you are now claiming the college tuition itemized deduction instead on Form IT-201-ATT, transfer the amount from line 2 of that IT-200 worksheet to line 15 of Form IT-201-ATT. Do not complete Worksheet 5. (If you did not keep a copy of the Form IT-200 worksheet, only complete lines 1, 2, and 6 of Worksheet 5. Transfer the amount from line 6 of Worksheet 5 to line 15.)

If you elect to claim the itemized deduction on your New York return, you must attach your completed Form IT-201-ATT to your Form IT-201.

Worksheet 5				
College	tuition	itemized	deduction	

	Co	ollege tuition	itemiz	zed deduction		
1. Am	nount from Form IT-272, line 3	1	24.	Enter your City		
	Iltiply line 1 by 50% (.50)			of NY household		
	amount on Form IT-201, line 33, skip lines 3 through 5 and enter t			credit from Form IT-201, line 46 (see page 29 of these instructions) 24		_
line 2	2 on line 6 below.		25.	Subtract line 24 from line 23		
	amount on Form IT-201, line 33, 1,000, continue with line 3 below.	is more than		City of Yonkers residents,		
3. Am Foi	nount, if any, from rm IT-201-ATT, e 14 3			multiply line 22 by 5% (.05); City of Yonkers nonresidents, enter amount from Form Y-203, line 6	26	
	the amount on line 3 is "0,"	_				
ent	p lines 4 and 5 below and ter the amount from line 2 line 6 below.)		28.	Add lines 17, 25, and 26 Enter amount from line 10 above Enter amount from		
4. Am IT-2	ount from Form 201-ATT, line 12 4	_	23.	line 7 or line 9 above, whichever is greater 29		_
5. Div	ride line 3 by line 4 and carry eresult to four decimal places		30.	Enter amount from line 12 above 30		-
	ıltiply line 2 by the amount on		31.	Add lines 29 and 30	31	
line	e 5. This is your college tuition mized deduction	6	32.	Subtract line 31 from line 28	32	
	ount from Form IT-201-ATT, line 14		33.	New York State tax on		
8. Ad	d lines 6 and 7ter your New York standard			line 32 amount. Find your tax by using either the red <i>New York</i> <i>State Tax Table</i> beginning on		
de	duction for your filing status as			page 65 of these instructions, or, if applicable, <i>Tax Computation</i>		
sho	own on page 26 of these tructions	o.		worksheet(s) on page 27	33	
			34.	Enter amount from line 16 above		
	B is less than line 9, stop. You shord deduction and the college tuition.		0.5	Subtract line 34 from line 33	0.5	
	T-201, since it offers you the bette					
others	should continue with line 10 below	V.		Enter amount from line 21 above		
10. Ne	w York adjusted gross income			Subtract line 36 from line 35	37	
from	m Form IT-201, line 33ter the amount		38.	City of New York resident tax on line 32 amount. Find your New York		
12. NY	m line 8 above 11 S dependent	_		City resident tax by using the City of New York Tax		
For	mption(s) amount from m IT-201, line 36 12			Table beginning on page 73 of these instructions 38		
	d lines 11 and 12		30	Enter amount from		_
	btract line 13 from line 10		00.	line 24 above 39		_
Fin	w York State tax on line 14 amoun nd your tax by using either the red ow York State Tax Table beginning	t.	40.	Subtract line 39 from line 38		
on if a	page 65 of these instructions, or, pplicable, <i>Tax Computation</i>	15	41.	City of Yonkers residents, multiply line 37 by 5% (.05); City of Yonkers populations		
	rksheet(s) on page 27ter your NY State	15		City of Yonkers nonresidents, enter amount from		
	usehold credit from			Form Y-203, line 6	41	
For	rm IT-201, line 39 e page 28 of these		42.	Add lines 35, 40, and 41	42	
	tructions)		43.	Enter amount from		
	btract line 16 from line 15	17		Form IT-272, line 6 or 9, whichever applies	43	
Foi	nount from rm IT-216, e 14 18		44.	Subtract line 43 from line 42		
		-	a If	line 27 is less than line 44, the	ماامد	no tuition
For	ount from m IT-215, ± 16 or 17 19	_	it s	line 27 is less than line 44, the of emized deduction offers you the avings. Enter the college tuition ite	grea mize	ter tax ed deduction
Foi	nount from rm IT-214, e 17 20 —————	_	lii	mount from line 6 above on Form ne 15. Attach Form IT-272 to your ot claim the college tuition credit	Forr	n IT-201. Do
	d lines 18, 19, and 20 21			orm IT-201.		
	btract line 21 from line 17 22		• If	line 27 is more than line 44, the	colle	ege tuition
	y of New York			redit offers you the greater tax say		
	sident tax on line 14			ne 15 on Form IT-201-ATT blank. I uition credit from Form IT-272, line		
	ount. Find your w York City resident		а	pplies, on line 61 of Form IT-201.	\ttac	h
tax	by using the			orm IT-272 to your Form IT-201. F hould complete <i>Part I</i> of Form IT-2		
Cit	y of New York x Table beginning			etermine if your New York itemized		

Part II — Other New York State taxes

If you are subject to other New York State taxes as listed below, complete Part II.

Line 17

New York State tax on capital gain portion of lump-sum distributions

Enter the amount of New York State tax on the capital gain portion of your lump-sum distributions from Form IT-230. If you used federal Form 4972, Part II, to figure your federal tax on the capital gain portion of a lump-sum distribution, figure your New York State tax on Form IT-230, Separate Tax on Lump-Sum Distributions, Part II, and attach it to your return. For more information, see Form IT-230-I, Instructions for Form IT-230.

Line 18

Add-back of investment credit on early dispositions

Enter the amount of add-back of investment credit on early dispositions of investment credit property. If you dispose of property on which an investment credit has been taken, or if prior to January 1, 1987, a research and development credit was taken, or if the property ceases to be in qualified use before the end of its useful life or specified holding period ends, you must add back in the year of disposition the difference between the investment credit or research and development credit taken and the investment credit or research and development credit allowed. Fill in Form IT-212, *Investment Credit*, and attach it to your return.

Line 19

Add-back of financial services industry (FSI) investment tax credit on early dispositions

Enter the amount of add-back of financial services industry investment tax credit on early dispositions of financial services industry investment credit property. If you dispose of property on which a financial services industry investment tax credit had previously been taken, or if the property ceases to be in qualified use before the end of its useful life or specified holding period ends, you must add back in the year of disposition, the difference between the financial services industry investment tax credit taken and the financial services credit allowed. Fill in Form IT-252, Investment Tax Credit for the Financial Services Industry, and attach it to your return.

Line 20

Add-back of FSI empire zone (EZ) investment tax credit on early dispositions and add-back of FSI EZ employment incentive credit on early dispositions

Enter the amount of add-back of financial services industry EZ investment tax credit and financial services industry EZ employment incentive credit on early dispositions of financial services industry EZ employment incentive credit property. If you dispose of property on which a financial services industry EZ investment tax credit or financial services industry EZ employment incentive credit had previously been taken, or if the property ceases to be in qualified use before the end of its useful life or specified holding period ends, you must add back in the year of disposition the difference between the financial services

industry EZ investment tax credit and financial services industry EZ employment incentive credit taken and the credits allowed. Fill in Form IT-605, Claim for EZ Investment Tax Credit and EZ Employment Incentive Credit for the Financial Services Industry, and attach it to your return.

Line 21

Add-back of EZ capital tax credit and EZ investment tax credit and EZ employment incentive credit on early dispositions

Enter the amount of add-back of empire zone capital tax credit on early dispositions of stock, a partnership interest or other ownership interest arising from the making of a qualified investment. If you sell, transfer or otherwise dispose of corporate stock, a partnership interest or other ownership interest that was the basis for the allowance of the EZ capital tax credit or where a contribution or investment is in any manner recovered by you, you must add back in the year of disposition the difference between the EZ capital tax credit taken and the EZ capital tax credit allowed. Fill in Form IT-602, Claim for EZ Capital Tax Credit, and attach it to your return.

Enter the amount of add-back of EZ investment tax credit on early dispositions of qualified property located within the empire zone. If you dispose of property on which an EZ investment tax credit has been taken or if the property ceases to be in qualified use before the end of its useful life or specified holding period ends, you must add back in the year of disposition the difference between EZ investment tax credit taken and the EZ investment tax credit allowed. Fill in Form IT-603, Claim for EZ Investment Tax Credit and EZ Employment Incentive Credit, and attach it to your return.

Enter the amount of add-back of EZ employment incentive credit on early dispositions of EZ employment incentive credit property. If you dispose of property in which an EZ employment incentive credit has been taken or if the property ceases to be in qualified use before the end of its useful life or specified holding period ends, you must add back in the year of disposition the difference between EZ employment incentive credit taken and the EZ employment incentive credit allowed. Fill in Form IT-603 and attach it to your return.

Line 22

Add-back of resident credit for taxes paid to a province of Canada

Enter the amount of add-back of resident credit for taxes paid to a province of Canada from Form IT-112-R. If any part of the provincial tax that entitled you to a resident credit in a previous year is claimed as a foreign tax credit on your federal return in a succeeding year, you must add back the amount that exceeded your provincial resident tax credit in that succeeding tax year. Attach Form IT-112-R to your return.

Line 23

Add-back of farmers' school tax credit on converted property

Enter the amount of add-back of farmers' school tax credit on converted property. If your qualified agricultural property, on which a farmers' school tax credit has been taken, is converted to nonqualified use, you may be required to add back in the year of conversion the farmers' school tax credit taken on the converted property in the prior year. Fill in Form IT-217 and attach it to your return. For

more information, see Form IT-217-I, *Instructions for Form IT-217.*

Line 24

Add-back of alternative fuels credit on early dispositions

Enter the amount of add-back of alternative fuels credit on early dispositions of electric vehicles, qualified hybrid vehicles, clean-fuel vehicle property, and clean-fuel vehicle refueling property. If you dispose of property for which an alternative fuels credit has been taken, you may have to add back in the year of disposition the difference between the alternative fuels credit taken and the alternative fuels credit allowed. Fill in Form IT-253, Alternative Fuels Credit, and attach it to your return.

Line 25

Add-back of qualified emerging technology company (QETC) capital tax credit on early dispositions

Enter the amount of add-back of QETC capital tax credit on early dispositions of QETC capital tax credit property. If you dispose of property on which a QETC capital tax credit has been taken, or if the property ceases to be in qualified use before the end of its useful life or specified holding period, you must add back in the year of disposition the difference between the QETC capital tax credit taken and the credit allowed. Fill in Form DTF-622, Claim for QETC Capital Tax Credit, and attach it to your return.

Line 26 New for 2002

Add-back of QEZE credit for real property taxes

Enter the amount of add-back of QEZE credit for real property taxes. If a QEZE's eligible real property taxes which were the basis for claiming a QEZE credit for real property taxes are subsequently reduced, you must add back, in the year in which the order for the reduction is issued, the difference between the amount of the credit originally allowed for the taxable year and the amount of the credit determined based upon the reduced eligible real property taxes. Fill in Form IT-604, Claim for QEZE Credit for Real Property Taxes and QEZE Tax Reduction Credit, and attach it to your return.

Line 32

New York State separate tax on lump-sum distributions

Enter your New York State separate tax on lump-sum distributions. If you used federal Form 4972 to figure your federal tax on lump-sum distributions, figure your New York State separate tax on Form IT-230 and attact it to your return. For more information, see Form IT-230-I, *Instructions for Form IT-230*.

Line 33

Resident credit against separate tax on lump-sum distributions

Enter the amount of resident credit you are claiming against the separate tax on lump-sum distributions. If you received a distribution that is considered a lump-sum distribution for federal income tax purposes, you may qualify for a credit against the state separate tax on lump-sum distributions reported on line 32. This distribution must be from sources outside New York State and must be subject to income tax or to a separate tax by another state, by a local government of another state, by the District of Columbia, or by a province of Canada.

To claim this credit, fill in Form IT-112.1, Resident Credit Against Separate Tax on Lump-Sum Distributions. Attach Form IT-112.1 and a copy of the tax return filed with the other state or province of Canada to your New York State return.

Line 35

New York State minimum income tax

Enter your New York State minimum income tax. If you had New York State tax preference items totaling more than your specific deduction of \$5,000 (\$2,500 if married and filing separately), you may be subject to the state minimum income tax. The tax preference items are: depreciation (pre-1987), intangible drilling costs, IRC section 1202 exclusion, and New York addition for restoration of net operating loss deduction. Fill in Form IT-220 and attach it to your return. For more information, see Form IT-220-I, *Instructions for Form IT-220*.

Part III — Other city of New York taxes

If you are subject to other New York City taxes as listed below, complete Part III.

Line 37

Part-year city of New York resident tax

Enter your part-year New York City resident tax. If you were a New York City resident for only part of 2002, fill in Form IT-360.1 and attach it to your return. For more information, see Form IT-360.1-I, *Instructions for Form IT-360.1*.

Line 38

City of New York minimum income tax

Enter your New York City minimum income tax. If you are a New York City resident and you are subject to the New York State minimum income tax, you must also figure your New York City minimum income tax on Form IT-220 and attach it to your return. For more information, see Form IT-220-I, Instructions for Form IT-220.

Line 39

Full-year city of New York resident separate tax on lump-sum distributions

Enter your New York City separate tax on lump-sum distributions on line 39. If you used federal Form 4972 to figure your federal tax on lump-sum distributions, figure your New York City separate tax on Form IT-230, Separate Tax on Lump-Sum Distributions, and attach it to your return. For more information, see Form IT-230-I, Instructions for Form IT-230.

Part-year city of New York residents:

Do not make an entry on line 39. You must claim your separate tax on lump-sum distributions on Form IT-360.1, *Change of Resident Status*. For more information, see Form IT-360.1-I, *Instructions for Form IT-360.1*.

Line 40

Full-year city of New York tax on capital gain portion of lump-sum distributions

Enter the amount of city of New York tax on the capital gain portion of your lump-sum distributions from Form IT-230, *Separate Tax on Lump-Sum Distributions*. If you are a

New York City resident and if you used federal Form 4972, Part II, to figure your federal tax on the capital gain portion of a lump-sum distributions, figure your city of New York tax on Form IT-230, Part II, and attach it to your return. For more information, see Form IT-230-I, *Instructions for Form IT-230*.

Part IV — Other tax credits

Section A — New York State nonrefundable/non-carryover credits

Line 42

Resident credit

Enter the amount of resident credit from Form IT-112-R, New York State Resident Credit. If your income was from sources outside New York State and you paid income taxes to another state, to a local government of another state, to the District of Columbia or to a province of Canada, you may qualify for a tax credit against your New York State tax (section 620 of the Tax Law). Attach Form IT-112-R and a copy of the tax return filed with the other state, or province of Canada, to your New York State return. For more information, see Form IT-112-R-I, Instructions for Form IT-112-R

Line 43

Accumulation distribution credit

Enter the amount of New York State accumulation distribution credit. If you are a beneficiary of a trust who received an accumulation distribution, you may be allowed a credit for New York State income taxes paid by the trust (section 621 of the Tax Law). Attach a copy of the computation of your New York State accumulation distribution credit provided to you by the trust.

Line 44

Defibrillator credit

Enter the amount of defibrillator credit from Form IT-250, Claim for Credit for Purchase of an Automated External Defibrillator. You can claim the defibrillator credit if you purchased an automated external defibrillator machine. The credit is equal to the cost of the unit, but may not exceed \$500 per unit (there is no limit on the number of units for which the credit may be taken). Attach Form IT-250 to your return. For more information, see Form IT-250-1, Instructions for Form IT-250.

Line 45

QEZE tax reduction credit

Enter the amount of QEZE tax reduction credit from Form IT-604, *Claim for QEZE Credit for Real Property Taxes and QEZE Tax Reduction Credit.* The amount of the credit is the product of four factors:

- 1) the tax factor;
- 2) the zone allocation factor;
- 3) the employment increase factor; and
- 4) the benefit period factor.

Attach Form IT-604 to your return. For more information, see Form IT-604-I, *Instructions for Form IT-604*.

Section B — New York State nonrefundable/carryover credits

Note: The credits reported in this section are credits which reduce your tax and, if the amount of the credit exceeds your tax, the excess may be carried over to a future year (or years). If you are claiming an original credit or a carryover of a credit listed in this section, be sure to complete the appropriate credit form and attach it to your return.

If the amount of the credits reported on lines 46 through 63 of Section B exceeds the sum of the taxes shown on line 40 of Form IT-201 and line 27 of Form IT-201-ATT, reduced by the credits reported in Section A of Form IT-201-ATT, you may have a credit carryover to 2003. If you have an excess credit and you are claiming more than one credit in Section B, you may apply the credits against the amount determined above in any manner you wish in order to determine the excess. However, it will be to your advantage to apply carryover credits with limited carryover periods first. For information on credits and carryovers, see Publication 99, General Information on New York State and New York City Income Tax Credits.

Line 46

Solar electric generating equipment credit

Enter the amount of solar electric generating equipment expenditures credit from Form IT-255, Solar Electric Generating Equipment Credit. You can claim the solar electric generating equipment expenditures credit based on the cost of purchasing and installing a system that generates solar electric energy for residential use. The equipment must be located and used at the taxpayer's principal residence in New York State. Attach a copy of Form IT-255 to your return. For more information see the instructions for Form IT-255.

Line 47

Investment credit

Enter the amount of investment credit from Form IT-212, Investment Credit, and (if applicable) Form IT-212-ATT, Historic Barn Rehabilitation Credit and Employment Incentive Credit. You can claim an investment credit if you have tangible property located in New York State which you use 1) to produce goods by manufacturing, processing, mining, agriculture or similar activities; 2) for research and development purposes, pollution control purposes, waste treatment purposes; 3) in your business that is a retail enterprise and you have qualified rehabilitation expenditures on property located in New York State; or 4) to claim the historic barn credit on Form IT-212-ATT because you have qualifying rehabilitation expenditures paid or incurred to restore a historic barn located in New York State (section 606(a) of the Tax Law). In addition, if you placed property in service after January 1, 1997, that qualified for the investment tax credit, you may qualify for the employment incentive credit. The employment incentive credit may be claimed for up to three years following the year the original

investment credit was claimed. Attach Form IT-212 and, if applicable, Form IT-212-ATT to your return. For more information, see Form IT-212-I, *Instructions for Form IT-212*, and Form IT-212-ATT-I, *Instructions for Form IT-212-ATT*.

Line 48

FSI investment tax credit

Enter the amount of financial services industry investment tax credit from Form IT-252, Investment Tax Credit for the Financial Services Industry. You can claim a financial services industry investment tax credit if you have tangible property located in New York State which you use 1) in connection with the purchase or sale of stocks, bonds or other securities as a broker or dealer, or 2) in your trade or business to provide investment advisory services for a regulated investment company, or lending loan arrangement or loan origination services to customers relating to the purchase or sale of securities. Attach Form IT-252 to your return. For more information, see Form IT-252-I, Instructions for Form IT-252.

Lines 45, 49 through 53, and 77 identify credits available for empire zones (EZ) and zone equivalent areas (ZEA). In order to claim one of these credits, a taxpayer must be certified under Article 18-B of the General Municipal Law during the year the property was placed in service.

Line 49

EZ investment tax credit and EZ employment incentive credit

Enter the amount of EZ investment tax credit and/or EZ employment incentive credit from Form IT-603, Claim for EZ Investment Tax Credit and EZ Employment Incentive Credit. The EZ investment tax credit is 8% of the cost (or other federal basis) of qualified property which was acquired, constructed, reconstructed or erected in an empire zone after its date of designation and prior to its date of expiration as an empire zone. If you acquired, constructed, reconstructed or erected property for which an EZ regular investment tax credit is allowed, an EZ employment incentive credit may be allowed for each of the three years following the year for which the original EZ regular investment tax credit was allowed. However, the credit is allowed only for those years during which the taxpayer's average number of employees (except general executive officers) in the EZ is at least 101% of the average number of employees in the EZ during the taxable year immediately preceding the tax year for which the original EZ investment tax credit was allowed. Attach Form IT-603 to your return. For more information see Form IT-603-I, Instructions for Form IT-603.

Line 50

FSI EZ investment tax credit and FSI EZ employment incentive credit

Enter the amount of financial services industry EZ investment tax credit and financial services EZ employment incentive credit from Form IT-605, EZ Investment Credit for the Financial Services Industry. You can claim a financial services industry EZ investment tax credit if you acquired, constructed, reconstructed or erected property in an empire zone which you use 1) in connection with the

purchase or sales of stocks, bonds or other securities as a broker or dealer or 2) in your trade or business to provide investment advisory services for a regulated investment company, or lending loan arrangement or loan origination services to customers relating to the purchase or sale of securities. You may be eligible to claim a financial services industry EZ employment incentive credit if you acquired, constructed, reconstructed or erected property for which a financial services industry EZ regular investment tax credit is allowed. The financial services industry EZ employment incentive credit may be allowed for each of the three years following the year for which the original financial services industry EZ regular investment tax credit was allowed. Attach Form IT-605 to your return. For more information, see Form IT-605-I, Instructions for Form IT-605.

Line 51

EZ wage tax credit

Enter the amount of EZ wage tax credit from Form IT-601, Claim for EZ Wage Tax Credit. The computation of the wage tax credit in an empire zone is limited to ten consecutive taxable years beginning with the first year that empire zone wages are paid. The credit may only be claimed up to four years following the taxable year in which the designation of the empire zone expired (section 606(k) of the Tax Law). Attach Form IT-601 to your return. For more information see Form IT-601-I, Instructions for Form IT-601.

Line 52

ZEA wage tax credit

Enter the amount of ZEA wage tax credit from Form IT-601.1, Claim for ZEA Wage Tax Credit. The computation of the wage tax credit in a zone equivalent area is limited to five consecutive taxable years beginning with the first year that empire zone wages are paid. The credit must be claimed during the five-year period immediately following the date of designation as a zone equivalent area (section 606(k) of the Tax Law). Attach Form IT-601.1 to your return. For more information see Form IT-601.1-I, Instructions for Form IT-601.1.

Line 53

EZ capital tax credit

Enter the amount of EZ capital tax credit from Form IT-602, Claim for EZ Capital Tax Credit. The EZ capital tax credit is allowed for qualified investments or contributions to an empire zone capital corporation, qualified investments in certified zone businesses and contributions of money to certain community development projects from one or more empire zone capital corporations established pursuant to section 964 of the General Municipal Law (section 606(I) of the Tax Law). Attach Form IT-602 to your return. For more information see Form IT-602-I, Instructions for Form IT-602.

Line 54

QETC employment credit

Enter the amount of QETC employment credit from Form DTF-621. The QETC employment credit is \$1,000 per full-time employee that a qualified emerging technology company employs in excess of 100% of the company's base-year employment. Generally, base-year

employment means the average number of individuals employed full time by the taxpayer in this state during the three taxable years immediately preceding the first taxable year in which the credit is claimed. For more information see Form DTF-621-I, *Instructions for Form DTF-621*.

Line 55

QETC capital tax credit

Enter the amount of QETC capital tax credit from Form DTF-622. The QETC capital tax credit is 10% of investments in QETC companies held for four years from the close of the tax year, and 20% for investments held for nine years. The credit is claimed in the year the investment is initially made. The total credit allowable for all years may not exceed \$150,000 for the four-year investments, and \$300,000 for the nine-year investments. For more information see Form DTF-622-I, Instructions for Form DTF-622.

Line 56

Special additional mortgage recording tax credit carryover

This credit is no longer allowed. However, any unused credit from a prior year in which the credit was allowed can be carried over. Include on line 56 your special additional mortgage recording tax credit carryover for 2002. Attach a schedule showing how you figured your credit carryover.

See additions A-4 and A-5 on pages 19 and 20 of these instructions.

Line 57

Solar and wind energy credit carryover

Enter the amount of solar and wind energy credit carryover. 1985 was the last year that this credit could be claimed. Section 606(g)(6) provides that any unused credit can be carried over to the following year or years. Taxpayers carrying over any unused credit from 2001 to 2002 must attach a schedule showing how the carryover was figured.

Line 58

Employment of persons with disabilities credit

Enter the amount of employment of persons with disabilities credit, from Form IT-251, Credit for Employment of Persons with Disabilities. This credit is available to employers who employ persons with disabilities. The credit amount per employee can be up to \$2,100. The credit is also available to partners of partnerships, shareholders of New York S corporations, and beneficiaries of estates and trusts. Attach a copy of Form IT-251 to your return. For more information, see Form IT-251-I, Instructions for Form IT-251.

Line 59

Alternative fuels credit

Enter the amount of alternative fuels credit from Form IT-253, *Alternative Fuels Credit*. You can claim the alternative fuels credit for electric vehicles, qualified hybrid vehicles, clean-fuel vehicle property, and clean-fuel vehicle refueling property placed in service during the tax year. The alternative fuels credit is applicable to property placed in service in a tax year beginning after 1997 and before 2004. Attach a copy of Form IT-253 to your return. For more information, see Form IT-253-I, *Instructions for Form IT-253*.

Line 60

Residential fuel oil storage tank credit

Enter the amount of fuel oil storage tank credit from Form IT-254, Claim for Residential Fuel Oil Storage Tank Credit. You can claim the fuel oil storage tank credit for the cost of removal, and the cost of permanent closure of an unprotected tank, and the installation costs of a new residential fuel oil storage tank used to provide fuel for single- to four-family residences located in New York State. Attach a copy of Form IT-254 to your return. For more information, see Form IT-254-I, Instructions for Form IT-254.

Line 61

Green building credit

Enter the amount of green building credit from Form DTF-630, *Claim for Green Building Credit*. The green building credit consists of the sum of six credit components, and in each case is based on the applicable costs paid or incurred. Attach a copy of Form DTF-630 to your return. For more information, see Form DTF-630-I, *Instructions for Form DTF-630*.

Line 62

Low-income housing credit

Enter the amount of low-income housing credit from Form DTF-624, Claim for Low-Income Housing Credit. The low-income housing credit is allowed for the construction or rehabilitation of rent-restricted housing in New York State. Only buildings for which an eligibility statement has been issued by the Commissioner of Housing and Community Renewal qualify for the credit.

Attach a copy of Form DTF-624 to your return. Also attach Form DTF-625, Low-Income Housing Credit Allocation Certification, and Form DTF-625-ATT, Low-Income Housing Credit Annual Statement, if required. For more information, see Form DTF-624-I, Instructions for Form DTF-624.

Line 63 New for 2002

Long-term care insurance credit

Enter the amount of long-term care insurance credit from Form IT-249, Claim for Long-Term Care Insurance Credit. The long-term care insurance credit is allowed for 10% of the cost of premiums paid during the tax year for the purchase of or for continuing coverage under a qualifying long-term care insurance policy. Attach a copy of Form IT-249 to your return. For more information, see the instructions for Form IT-249.

Section C — City of New York nonrefundable/non-carryover credits

Line 65

Full-year city of New York resident UBT (unincorporated business tax) credit

Enter your credit for city of New York unincorporated business tax paid. To claim this credit, fill in Form IT-219, *Credit for City of New York Unincorporated Business Tax.* You can claim this credit if:

- You were the owner of a business located in the city of New York that filed Form NYC-202 and paid unincorporated business tax; or
- You were a partner in a partnership that operated a business located in the city of New York that filed Form NYC-204 and paid unincorporated business tax.

Attach Form IT-219 to your return. For more information, see IT-219-I, *Instructions for Form IT-219*.

Line 66

Full-year city of New York accumulation distribution credit

Enter your full-year city of New York accumulation distribution credit using Worksheet A, *Accumulation Distribution Credit*, below. If you are a beneficiary of a trust and received an accumulation distribution from the trust, you may be allowed a credit for the city of New York income taxes paid by the trust (section 1310 of the Tax Law). Attach a copy of the computation of your full-year city of New York accumulation distribution credit provided to you by the trust.

Worksheet A					
	Accumulation distribution credit				
1.	Enter amount from Form IT-201, line 47	1			
2.	Enter amount from Form IT-201-ATT, line 40	2.			
3.	Add lines 1 and 2	3.			
4.	Enter city of New York accumulation credit	4.			
5.	Enter the smaller of line 3 or line 4 here and on Form IT-201-ATT, line 66. This is your allowable accumulation distribution				
	credit	5.			

Part-year city of New York residents: Do not make an entry on line 65 or 66.

You must claim your credits on Form IT-360.1, Change of City Resident Status. For more information, see the instructions for Form IT-360.1, and for Form IT-219, Credit for City of New York Unincorporated Business Tax.

Section D — Refundable New York State, city of New York, and Yonkers credits

Line 68

Farmers' school tax credit

Enter the amount of farmers' school tax credit from Form IT-217, Claim for Farmers' School Tax Credit. The credit is allowed only for school taxes you paid on land, structures, and buildings owned by you that are located in New York State and used or occupied for agricultural production. An eligible farmer may be an individual or a married couple. Also, you may be entitled to the credit if you are a partner in a partnership, a shareholder of a New York S corporation, or a beneficiary of an estate or trust that owns property used in agricultural production. Attach Form IT-217 to your return. For more information, see Form IT-217-I, Instructions for Form IT-217.

Line 69

Investment credit for new businesses

Enter the amount of investment credit for new businesses. If your new business qualifies, you can claim a refund for the amount of your current year's unused investment credit instead of carrying it over to next year. Attach Form IT-212 to your return. For more information, see Form IT-212-I, *Instructions for Form IT-212*.

Line 70

FSI investment tax credit for new businesses

Enter the amount of financial services industry investment tax credit for new businesses. If your new business qualifies, you can claim a refund for the amount of your current year's unused financial services industry investment tax credit instead of carrying it over to next year. Attach Form IT-252, *Investment Tax Credit for the Financial Services Industry*, to your return. For more information, see Form IT-252-I, *Instructions for Form IT-252*.

Line 71

EZ investment tax credit and EZ employment incentive credit for new businesses

Enter the amount of EZ investment tax credit and EZ employment incentive credit for new businesses. If your new business qualifies, you can claim a refund for the amount of your current year's unused EZ investment tax credit and EZ employment incentive credit instead of carrying it over to next year. Attach Form IT-603 to your return. For more information, see Form IT-603-I, *Instructions for Form IT-603*.

Line 72

FSI EZ investment tax credit and FSI EZ employment incentive credit for new businesses

Enter the amount of financial services industry EZ investment tax credit and EZ employment incentive credit for new businesses. If your new business qualifies, you can claim a refund for the amount of your current year's unused financial services industry EZ investment tax credit and EZ employment incentive credit instead of carrying it over to next year. Attach Form IT-605 to your return. For more information, see Form IT-605-1, Instructions for Form IT-605.

Line 73

EZ wage tax credit for new businesses

Enter the amount of EZ wage tax credit for new businesses. If your new business qualifies, you can claim a refund for the amount of your current year's unused EZ wage tax credit instead of carrying it over to the next year. Attach Form IT-601 to your return. For more information, see Form IT-601-I, Instructions for Form IT-601.

Line 74

ZEA wage tax credit for new businesses

Enter the amount of ZEA wage tax credit for new businesses. If your new business qualifies, you can claim a refund for the amount of your current year's unused ZEA wage tax credit instead of carrying it over to next year. Attach Form IT-601.1 to your return. For more information, see Form IT-601.1-I, Instructions for Form IT-601.1.

Line 75

QETC employment credit for new businesses

Enter the amount of QETC employment credit for new businesses. If your new business qualifies, you can claim a refund for the amount of your current year's unused QETC employment credit instead of carrying it over to the next year. Attach Form DTF-621 to your return. For more information, see Form DTF-621-I, *Instructions for Form DTF-621*.

Line 76

Industrial or manufacturing business (IMB) credit for energy taxes

Enter the amount of IMB credit for energy taxes. This credit is available for taxes that were either paid by, or passed through to, the IMB, only in regard to gas, electricity, steam, water or refrigeration, or gas, electric, steam, water or refrigeration services, consumed or used by the IMB in New York State. An IMB is a business that is (1) principally engaged in manufacturing, processing, assembling, mining, extracting, farming, agriculture, horticulture, floriculture, viticulture, commercial fishing or research and development; or (2) is an industrial waste treatment facility, or an air pollution control facility; or (3) is engaged in any combination of the above activities. Attach DTF-623 to your return. For more information, see Form DTF-623-I, Instructions for Form DTF-623.

Line 77

QEZE credit for real property taxes

Enter the amount of QEZE credit for real property taxes from Form IT-604, Claim for QEZE Credit for Real Property Taxes and QEZE Tax Reduction Credit. The QEZE credit for real property taxes is for eligible real property taxes imposed on property owned paid by a qualified empire zone enterprise (QEZE). Attach a copy of Form IT-604 to your return. For more information, see Form IT-604-I, Instructions for Form IT-604.

Claim of right credit

Line 79

New York State claim of right credit

Enter the amount of the New York State claim of right credit from Form IT-257, Claim of Right Credit. The credit is allowed for prior year taxes paid under a claim of right because it appeared that you had an unrestricted right to receive it, the receipt of which is subsequently determined to be erroneous and therefore has to be repaid. Attach Form IT-257 to your return. For more information, see the instructions for Form IT-257.

Line 80

City of New York claim of right credit

Enter the amount of city of New York claim of right credit from Form IT-257, *Claim of Right Credit.* Attach Form IT-257 to your return. For more information, see the instructions for Form IT-257.

Line 81

City of Yonkers claim of right credit

Enter the amount of the city of Yonkers claim of right credit from Form IT-257, *Claim of Right Credit*. Attach Form IT-257 to your return. For more information, see the instructions for Form IT-257.

For up-to-the-minute information on New York State tax matters, including matters that may affect your New York State personal income tax return, visit our Web site at www.tax.state.ny.us

Line Instructions for Form IT-200

Steps for preparing your return

TIP

Prepare your federal return first; much of the information on

your New York State return will be the same. If you filed using Telefile, report the information on Form IT-200 that you would have reported if you had filed your federal return on paper. In many cases when New York State and federal tax laws are similar, the New York instructions do not repeat all the requirements but, instead, explain the differences.

Step 1 — Get all forms and publications you need.

If you need any forms or publications, see *Need help?* on the back cover.

Step 2 — Get your tax records together.

If you received a salary or wages, get all your 2002 wage and tax statements, federal Form(s) W-2, together.

Only your employer can issue or correct these forms. If you have not received your wage and tax statements by February 17, or if the form you received is incorrect, contact your employer.

If you plan on taking any credit that can be claimed on Form IT-200, get all the supporting information and records you will need.

Step 3 — Fill in your return.

Fill in your return using the line instructions for Form IT-200 that begin on this page. Then continue with Step 4 on page 53.

All information on your return, except for your present address, must be for the calendar year January 1 through December 31, 2002.

Make your entries in the white areas of Form IT-200.

Be sure to carefully enter your money amounts in the boxes on lines 1 through 40. See *Filling in your tax return* on page 16 for more information.

Name and address box, and social security numbers

Do not attach your label or write in the name and address box, or enter your social security number(s), until you have completed and checked your return.

Reminder — You (and, if married, your spouse, whether filing a joint return or married filing separately) must enter your social security number in the boxes in the top right corner on the front of your Form IT-200.

Step 5 on page 37 of these instructions will tell you how to complete this section of your return.

After you have completed and checked your return be sure to use your preprinted mailing label; if you do not, it may cause a delay in processing your return and your refund, if you are entitled to one.

Deceased taxpayers

Enter the name of the deceased taxpayer and, in the boxes provided, list the date of death in month, day, and last 2 digits of year order.

Item A

Filing status (see page 16)

Item B

Were you a city of New York resident for all of 2002?

If you were a city of New York resident for all of 2002, put an **X** in the Yes box. If you were not a city of New York resident for all of 2002, put an **X** in the No box. If you were a resident of the city of New York for only part of 2002, **stop**; you must use Form IT-201.

Item D

If you do not need a tax packet (IT-200-P) sent to you next year:

If you use a paid preparer, or if you use computer software to prepare your return, or if for any other reason you do **not** need a tax packet mailed to

you for next year's taxes, please check the box at item D of your Form IT-200. By checking this box, you will help us reduce printing and mailing costs

Tax computation

Simplified instruction	s for resident taxpayers	who do not have to file a
	y have to file a New York	

Even if you did not have to file a federal return, you do have to file a New York State return if:

your federal filing status would have been:	and you had federal income (plus New Y than:		
single, and you can be claimed as a dependent on another taxpayer's federal return		\$3,000	
single, and you cannot be claimed as a dependent on another taxpayer's federal return or			
married filing joint return or			
married filing separate return or			
head of household or qualifying widow(er)		\$4,000	
*(New York additions are explained on pages 19	through 21 of these in	structions.)	
If your income consists only of wages, salaries, compensation, you may qualify for simplified fili questions:			
quocuono.		Yes	No
Are you required to file a federal return?			
Did you have New York State, New York City, or from your wages?	Yonkers tax withheld		
Are you claiming the earned income tax credit?			
Are you claiming the child and dependent care	credit?		

dividends and unemployment compensation?

If you checked a **shaded box**, **stop**; you do not qualify for this simplified filing method. You must file Form IT-100, Form IT-200, or Form IT-201 in its entirety. If you did **not** check any shaded box, continue with the worksheet below.

Are you claiming the college tuition credit or deduction? Does your income consist only of wages, salaries, tips, interest,

Worksheet Amount Enter on Form IT-200, line # Wages, salaries, tips, etc. \$ 1 Taxable interest income 2 Ordinary dividends 3 Unemployment compensation 5 Total. This is your federal adjusted gross income 8 Enter from the table below the standard deduction amount that applies to your filing status 5

amount that applies to your filing status	
Filing status	Standard deduction amount
Single (and can be claimed as a dependent on another taxpayer's return)	\$ 3,000
Single (and cannot be claimed as a dependent on another taxpayer's return)	
Married filing joint return	14,200
Married filing separate return	6,500
Head of household	10,500
Qualifying widow(er) with dependent child	14,200

If your federal adjusted gross income (plus New York additions*) is less than your standard deduction amount, all you have to do is enter the amounts from the above worksheet on the corresponding lines of your Form IT-200, sign the return, and mail it. You do not owe any New York State tax.

If you are a city of New York resident and cannot be claimed as a dependent on another taxpayer's federal return, we will compute your city of New York school tax credit and send you a refund.

If your federal adjusted gross income (plus New York additions*) is more than your standard deduction amount, you must complete Form IT-100, IT-200, or Form IT-201 in its entirety.

*(New York additions are explained on pages 19 through 21 of these instructions.)

48

If you filed your federal return by telephone, report the same information on Form IT-200 that you would have reported if you had filed your federal return on paper.

If you are a full-year New York State resident and your income consists of wages, salaries, tips, interest income, dividends, taxable refunds, credits, or offsets of state and local income taxes or unemployment compensation, you may be able to file Form IT-200. If you have any items of income that are not listed above, you must file Form IT-201.

Nonresidents or part-year residents who are required to file a return must use Form IT-203, Nonresident and Part-Year Resident Income Tax Return.

Line 1 — Wages, salaries, tips, etc.

Enter the total of all wages, salaries, fringe benefits and tips you reported on your 2002 federal return, including any that were not reported by your employer on a wage and tax statement.

If you did not have to file a federal return, report the same income you would have reported for federal income tax purposes.

Line 2 — Taxable interest income

Enter the taxable interest income reported on your federal return.

If you did not have to file a federal return, report the same interest income you would have reported for federal income tax purposes.

Line 3 — Ordinary dividends

Enter the dividends reported on your federal return.

If you did not have to file a federal return, report the same dividend income you would have reported for federal income tax purposes.

Line 4 — Taxable refunds, credits or offsets of state and local income taxes

Enter the amount of taxable state and local income tax refunds, credits or offsets included as income on your federal return. Also enter this amount on line 12.

If you did not have to file a federal return, report the same amount of taxable state and local income tax refunds, credits or offsets you would have reported for federal income tax purposes.

Line 5 — Unemployment compensation

Enter the unemployment compensation reported on your federal return.

If you did not have to file a federal return, report the same unemployment compensation you would have reported for federal income tax purposes.

Line 6 — Add lines 1 through 5 and enter the total on line 6. This should be the same as the total income on your federal Form 1040A or 1040 or the adjusted gross income on your federal Form 1040EZ.

Line 7 — Individual retirement arrangement (IRA) deduction

Enter the individual retirement arrangement (IRA) deduction reported on your federal return. If you are married and filing a joint return (filing status ②) and both of you claimed an IRA deduction on your federal return, enter the **total** of both spouses' IRA deductions.

If you did not have to file a federal return, claim the same deduction you would have claimed for federal income tax purposes. **Line 8** — Subtract line 7 from line 6 and enter the result on line 8. This should be the same as the adjusted gross income on your federal Form 1040A, 1040 or 1040EZ.



Certain items of income not taxed by the federal government are taxed by New York State.

These New York additions must be added to federal adjusted gross income. The only New York additions that may be reported on Form IT-200 are public employee contributions (line 9) and IRC 125 amounts from the New York City flexible benefits program (line 10).

Line 9 — Public employee contributions

Identify any of the following that apply to you by writing the item number and the amount of each in the white area on line 9. Enter the total amount on line 9 in the money column.

- The amount of 414(h) retirement contributions shown on your wage and tax statement(s), federal Form(s) W-2 (Copy 2), if you were:
 - a Tier 3 or Tier 4 member of the New York State and Local Retirement Systems, which include the New York State Employees' Retirement System and the New York State Policemen's and Firemen's Retirement System, or
 - a Tier 3 or Tier 4 member of the New York State Teachers' Retirement System or
 - an employee of the State or City
 University of New York who belongs to
 the Optional Retirement Program or
 - any tier member of the New York City Employees' Retirement System, the New York City Teachers' Retirement System, the New York City Board of Education Retirement System, the New York City Police Pension Fund or the New York City Fire Department Pension Fund (section 612(b)(26) of the Tax Law)
 - a member of the Manhattan and Bronx Surface Transportation Operating Authority Pension Plan.
- The amount shown on your wage and tax statement(s), federal Form(s) W-2 (Copy 2), that was deducted from your salary for health insurance and the welfare benefit fund surcharge if you were a career pension plan member of:
 - the New York City Employees' Retirement System, or
 - the New York City Board of Education Retirement System.

Do not enter on line 9 contributions to a section 401(k) deferred arrangement, section 403(b) annuity or section 457 deferred compensation plan.

Line 10 — Flexible benefits program (IRC 125)

If you were employed by only one of the following agencies, enter your IRC 125 amount in the money column.

If you were employed by more than one of the following agencies, write the name of each agency and the IRC 125 amount in the white area on line 10. Enter the total amount on line 10 in the money column.

The IRC 125 amount(s) shown on your wage and tax statement(s), federal Form(s) W-2 (Copy 2), that was deducted or deferred from your salary (section 612 (b)(31) of the Tax Law) under a flexible benefits program established on your behalf by the city of New York and certain other New York City public employers (City University of New York, New York City Health and Hospitals Corporation, New York City Transit Authority, New York City Housing Authority, New York City Getting Corporation, New York City Rehabilitation Mortgage Insurance Corporation, New York City Board of Education, New York City School Construction Authority, Manhattan and Bronx Surface Transit Operating Authority or the Staten Island Rapid Transit Authority).



Certain items of income taxed by the federal government are not taxed by New York State.

These New York *subtractions* must be subtracted from your federal adjusted gross income. The only New York subtractions reported on Form IT-200 are taxable refunds, credits or offsets of state and local income taxes (line 12) and interest income on U.S. government bonds (line 13).

Line 13 — Interest income on U.S. government bonds

Enter on line 13 the amount of interest income from U.S. government bonds or other U.S. government obligations that is included in your federal adjusted gross income. (This may be all or part of the line 2 taxable interest income amount, or it may be zero. Check your interest income records to determine the correct amount to enter on line 13.) Interest income on bonds or other obligations of the U.S. government is not taxed by New York State. Include on line 13 dividends you received from a regulated investment company (mutual fund) that invests in obligations of the U.S. government and meets the 50% asset requirement each guarter. Once this requirement is met, the portion of the dividends you received that may be included on line 13 is based upon the portion of taxable income received by the mutual fund that is derived from federal obligations (section 612(c)(1) of the Tax Law). Information regarding the 50% asset requirement and figuring your allowable subtraction (if any) should be obtained from the mutual fund.

Line 14 — New York standard deduction

The standard deduction you take on line 14 depends on your filing status for New York State.

If you took the standard deduction on federal Form 1040 or you did not have to file a federal return, you must take the standard deduction on line 14. Find the correct amount for your filing status in the *Standard deduction table* below:

Line 15 — New York dependent exemptions

Enter on line 15 the number of your dependent exemptions from the *New York Dependent* exemption worksheet on page 49.

If you did not have to file a federal return, enter on lines a, b, and d of the worksheet the number of exemptions that would be allowed for federal income tax purposes.



Dependent exemption worksheet

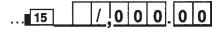
New York exemptions are allowed only for your dependents. The value of each New York dependent exemption is \$1,000. Personal exemptions for you, and for your spouse if you are married, are **not** allowed on your New York State return.

Check only one box

- ☐ If you filed federal Form 1040EZ or you used Telefile, enter "0" on line 15.
- If you filed federal Form 1040A or 1040, complete the following worksheet:
 - a. Enter the number of exemptions claimed on federal Form 1040A or 1040, line 6d
 - 1040, line 6d a. _
 b. See *Line b instructions*
 - below b. .
 c. Add lines a and b c. -
 - d. Enter the total number of boxes checked on line 6a and line 6b of federal Form 1040A or 1040 d.

Line b instructions — If on your federal return you were entitled to claim a dependent as an exemption, but chose not to, include that dependent on line b. For example, if you were entitled to claim a dependent on your federal return, but chose not to in order to allow your dependent to claim the federal education credit on his or her federal tax return, you may still claim that dependent on your New York return.

Example — For a husband and wife with 1 dependent child, the entry on line 15 would be "1" as shown below.



Line 17 — Taxable income

Subtract line 16 from line 11 and enter the difference on line 17. If line 16 is more than or equal to line 11, enter "0" on line 17 and skip to line 28. If line 17 is \$65,000 or more, **stop**; you cannot file on this form. You must file your return using **Form IT-201**.

Line 19 — New York State tax

Find your New York State tax by using the State Tax Table on red pages 65 through 72 of these instructions. Be sure to use the correct column in the tax table. After you have found the correct tax, enter that amount on line 19.

There is an example at the beginning of the table to help you find the correct tax.

Line 20 — New York State household credit

Depending on your filing status, enter your household credit from the table below. This credit can reduce your tax to zero but cannot be refunded. You qualify to claim this credit if you checked the *No* box at item C on your Form IT-200 and if you checked:

- filing status ① only (Single) and the amount on Form IT-200, line 8, is not over \$28,000; or
- ☐ filing status ②, ③, ④ or ⑤ and the amount on Form IT-200, line 8, is **not** over \$32,000.

Filing Status 1 only (Single) - Use *Household credit table I* below to find the amount of your New York State household credit.

Filing Status ②, ④ and ⑤ - Use *Household credit table II* below to find the amount of your New York State household credit. Married 1040EZ filers use column 2.

Filing Status ③ only (Married filing separate return) - Use Household credit table III below to find the amount of your New York State household credit.

New York State Household credit table I Filing status ① only (Single)

If Form IT-200, line 8 is:

28,000

32,000

Over	but not over	enter on Form IT-200, line 2	
\$ 5,000	+ -,	Ψ	
6,000	,		50
7,000	. 20,000		45
20,000	. 25,000		40
25,000	. 28,000		20
28,000		No credit is allowed; e	nter
		"0" on Form IT-200, line	20

* This may be any amount up to \$5,000, including "0" or a negative amount.

New York State Household credit table II Filing status 2, 4 and 5

		-	9		,	_				
If Form IT-200, line 8 is:		And the number of exemptions from your New York dependent exemption worksheet, line c (married 1040EZ filers use column 2), is:								
Over	but not over	En	1 nter or	2 n Form I	3 T-200, li	- 1	5	6	7	over 7**
	\$ 5,000*	\$	90	105	120	135	150	165	180	15
\$ 5,000	6,000		75	90	105	120	135	150	165	15
6,000	7,000		65	80	95	110	125	140	155	15
7,000	20,000		60	75	90	105	120	135	150	15
20,000	22,000		60	70	80	90	100	110	120	10
22,000	25,000		50	60	70	80	90	100	110	10
25.000	28.000		40	45	50	55	60	65	70	5

25

30

No credit is allowed; enter "0" on Form IT-200, line 20

35

* This may be any amount up to \$5.000, including "0" or a negative amount.

32,000

** For each exemption over 7, add amount in this column to column 7 amount.

New York State Household credit table III Filing status 3 only (Married filing separate return)

If Form IT-200, line 8 total from both returns is:

And the number of exemptions from both New York dependent exemption worksheets, line c, is:

20

Over	but not over	1 Enter or	2 n Form	3 T-200, I	4 ine 20:	5	6	7	over 7**
	\$ 5,000*	\$ 45	52.50	60	67.50	75	82.50	90	7.50
\$ 5,000	6,000	37.50	45	52.50	60	67.50	75	82.50	7.50
6,000	7,000	32.50	40	47.50	55	62.50	70	77.50	7.50
7,000	20,000	30	37.50	45	52.50	60	67.50	75	7.50
20,000	22,000	30	35	40	45	50	55	60	5
22,000	25,000	25	30	35	40	45	50	55	5
25,000	28,000	20	22.50	25	27.50	30	32.50	35	2.50
28,000	32,000	10	12.50	15	17.50	20	22.50	25	2.50
32.000		No credi	t is allov	ved: ente	er "0" on	Form IT	-200. lin	e 20	

- * This may be any amount up to \$5,000, including "0" or a negative amount.
- ** For each exemption over 7, add amount in this column to column 7 amount.

Lines 22 through 24 and lines 34 and 36 apply only to New York City taxes. If you are not subject to New York City taxes, do not fill in these lines.

Line 22 — City of New York resident tax

If you were a resident of New York City enter your city resident tax on line 22.

A city of New York resident tax surcharge has been built into the tax table. The amount of the surcharge is determined by your filing status and level of taxable income.

Find your New York City resident tax by using the City Tax Table on white pages 73 through 80 of these instructions. Be sure to use the correct column in the tax table. After you have found the correct tax, enter that amount on line 22. There is an example at the beginning of the tables to help you find the correct tax.

Line 23 — City of New York household credit

Enter your New York City household credit. This credit can reduce your tax to zero but cannot be refunded. You qualify to claim this credit if you checked the *No* box at item C on your Form IT-200 and if you checked:

☐ filing status ① and the amount on Form IT-200, line 8, is not over \$12,500; or

If Iling status ②, ③, ④ or ⑤ and the amount on Form IT-200, line 8, is **not** over \$22,500.

Filing status 1 only (Single) - Use $Household\ credit\ table\ IV$ below to find the amount of your New York City household credit.

Filing status ②, ④ and ⑤ - Use *Household credit table V* below to find the amount of your New York City household credit. (Married 1040EZ filers use column 2)

Filing status ③ only (Married filing separate return) - Use Household credit table VI below to find the amount of your New York City household credit.

City of New York Household credit table IV Filing status ① only (Single)

If Form IT-200, line 8 is:

If Form IT 200 line 9

Over	but not over	enter on Form IT-200, line 23:
	\$ 10,000*	\$15
\$10,000	12,500	10
12,500		No credit is allowed; enter "0" on Form IT-200, line 23

* This may be any amount up to \$10,000, including "0" or a negative amount.

City of New York Household credit table V Filing status ②, ④ and ⑤										
If Form IT-200, line 8 is: And the number of exemptions from your New York depender exemption worksheet, line c (married 1040EZ filers use column 2), is:										
Over	but not over								over 7**	
\$15,000 17,500 20,000 22,500	\$ 15,000* 17,500 20,000 22,500		30 25 15 10 credit	60 50 30 20 is allow	90 75 45 30 ed; ente	120 100 60 40 r "0" on	150 125 75 50 Form IT-	180 150 90 60 200, line	210 175 105 70 23.	30 25 15 10

- * This may be any amount up to \$15,000, including "0" or a negative amount.
- ** For each exemption over 7, add amount in this column to column 7 amount.

City of New York Household credit table VI Filing status ③ only (Married filing separate return)

And the number of exemptions from both New York

total from both r		depender						IOIK	
Over	but not	1	2	3	4	5	6	7	over
	over	Enter on	Form I	T-200 , lir	ne 23:				
	\$ 15,000*	\$ 15	30	45	60	75	90	105	15
\$15,000	17,500	12.50	25	37.50	50	62.50	75	87.50	12.50
17,500	20,000	7.50	15	22.50	30	37.50	45	52.50	7.50
20,000	22,500	5	10	15	20	25	30	35	5
22.500		No credit	is allow	ed: ente	r "0" on	Form IT-	200. lir	ne 23.	

- * This may be any amount up to \$15,000, including "0" or a negative amount.
- ** For each exemption over 7, add amount in this column to column 7 amount.

Lines 25, 26, and 37 apply only to city of Yonkers taxes. If you are not subject to Yonkers taxes, do not fill in these lines.

Line 25 — City of Yonkers resident income tax surcharge

If you were a resident of Yonkers, enter your tax from the worksheet below.

	· · ·				
	TOTIKETS V		csneet	_	
a.				a.	
b.	,				
	Form IT-214, Real				
	Property Tax Credit				
	for Homeowners				
	and Renters,				
	line 17, if any.	b.			
C.	Amount from				
	Form IT-215, Claim				
	for Earned Income				
	Credit, line 16				
	(New York State				
	filing status 3				
	taxpayers, transfer				
	the amount from				
	Form IT-215,	_			
d.	line 17), if any. Amount from	C.			
u.	Form IT-216, <i>Claim</i>				
	for Child and				
	Dependent Care				
	Credit, line 14.	d.			
e.		u.			
٠.	Form IT-272, Claim				
	for College Tuition				
	Credit for New York				
	State Residents.				
	line 6 or line 9.				
	if any.	e.			
f.	Add lines b, c and d	and	d e.	f.	
g.	Subtract line f from I	line	a.	g.	
ĥ.	Subtract line f from I Yonkers resident tax ra	ate	(5%)	h.	.05
i.	Multiply line g by line	e n.	∟nter		
	this amount on Forn	n IT	-200,		
	line 25.			i.	

Line 26 — City of Yonkers nonresident earnings tax

Complete line 26 only if you are subject to the city of Yonkers nonresident earnings tax.

If you were not a Yonkers resident but earned wages or conducted a trade or business there (either as an individual or a member of a partnership), you are subject to the Yonkers nonresident earnings tax. Fill in Form Y-203, *City of Yonkers Nonresident Earnings Tax Return*, transfer the **Total nonresident earnings tax** (line 6) to Form IT-200, and attach Form Y-203 to Form IT-200. For more information, see the instructions for Form Y-203.

Line 28 — Voluntary gifts/contributions

You may elect to make a voluntary gift or contribution to any of the following five funds. Enter your gift/contribution in the amount boxes to the right of the fund you wish to contribute to. Enter on line 28 the total amount of gifts/contributions made to one or more of the funds.

Your contributions/gifts will reduce your refund or increase your tax payment. You cannot change the amount(s) you give after you file your return.

Return a Gift to Wildlife

If you want to Return a Gift to Wildlife, enter the amount in the designated boxes at the left of line 28. The amount you give must be in whole dollars: \$5, \$10, \$20 or any other dollar amount. Include this amount in the total gifts/contributions on line 28.

United States Olympic Committee/Lake Placid Olympic Training Center Fund

If you want to contribute to the United States Olympic Committee/Lake Placid Olympic Training Center Fund, enter \$2 in the designated boxes at the left of line 28. (Enter \$4 if your spouse also wants to contribute and you are filing jointly.) No other amounts can be accepted. Include this amount in the total gifts/contributions on line 28.

Gift for Breast Cancer Research and Education

If you want to contribute to the Breast Cancer Research and Education Fund, enter the amount in the designated boxes at the left of line 28. The amount you give must be in whole dollars: \$5, \$10, \$20 or any other dollar amount. New York State will match this contribution to the Breast Cancer Research and Education Fund, dollar for dollar. Include this amount in the total gifts/ contributions on line 28.

Gift for Missing and Exploited Children Clearinghouse Fund

If you want to give a gift to the Missing and Exploited Children Clearinghouse Fund, enter the amount in the designated boxes at the left of line 28. The amount you give must be in whole dollars: \$5, \$10, \$20 or any other dollar amount. Include this amount in the total gifts/contributions on line 28.

Gift for Alzheimer's Disease Assistance Fund (Alzheimer's Fund)

If you want to give a gift to the Alzheimer's Disease Assistance Fund, enter the amount in the designated boxes at the left of line 28. The amount you give must be in whole dollars: \$5, \$10, \$20 or any other dollar amount. New York State will match the contribution to the Alzheimer's Disease Assistance Fund, dollar for dollar. Include this amount in the total gifts/contributions on line 28.

Line 30 — New York State child and dependent care credit

The New York State child and dependent care credit is refundable. If you qualify, file Form IT-216, *Claim for Child and Dependent* Care Credit. If the credit is more than the tax you owe, we will refund the difference.

Enter the amount of New York State child and dependent care credit from Form IT-216.

You may be eligible to claim a New York State child and dependent care credit even if you did not claim the credit on your federal return or did not have to file a federal return. For filing status 2, if you did not have to file a federal return, you must file a joint New York State return to be eligible to claim the credit. For more information, see the instructions for Form IT-216 beginning on page 59.

Line 31 — New York State earned income

If you qualify, enter your earned income credit. To claim this credit, fill in Form IT-215, Claim for Earned Income Credit, and transfer the amount to Form IT-200, line 31 and attach it to your

If you are having the IRS compute the credit for you, complete lines 1-7 and 9 of Form IT-215 and write EIC in the white area to the left of line 31 of Form IT-200. Do not enter an amount on line 31. Complete lines 32-37, but do not enter any amounts on lines 38, 39, or 40. We will figure your earned income credit for you. Attach Form IT-215 to your return. If you are due a refund, we will send you the refund along with a statement that shows how the refund was computed. If you owe tax, you will receive a bill that must be paid by the date listed on the bill or the date of your return, whichever is later.

Line 32 — Real property tax credit

If you qualify, enter your real property tax credit. To claim this credit, fill in Form IT-214, *Claim for* Real Property Tax Credit for Homeowners and

Renters, transfer the **real property tax credit** to Form IT-200, and attach Form IT-214 to your Form IT-200. For more information, see the instructions for Form IT-214 beginning on page 54.

Line 33 — College tuition credit

If you qualify, enter your college tuition credit. To claim this credit, fill in Form IT-272, *Claim for* College Tuition Credit for New York State Residents, and transfer the college tuition credit to Form IT-200. You must attach Form IT-272 to your Form IT-200.

Important: If you claimed itemized deductions on your federal return, and the amount on Form IT-200, line 18, is greater than 0, the college tuition itemized deduction may offer you a greater tax benefit. However, you must file Form IT-201 to claim the itemized deduction.

Complete the worksheet below to determine if the college tuition itemized deduction offers you a greater tax benefit than the college tuition credit. You cannot claim both the credit and the deduction. Note: If, for some reason, you do not wish to file Form IT-201, you can still file Form IT-200 and claim the credit. In this case you do not have to complete the worksheet below.

You must complete Form IT-272, and Form IT-200 through line 32, before you complete this worksheet.



	College	e tuition cr	edi	t worksheet — — —	
1.	Enter the amount from Form IT-272, Claim for College Tuition			Add the amounts on Form IT-200, lines 30, 31, and 32	
	Credit For New York State Residents, line 3			Subtract line 15 from line 14	
2. 3.			17.	Compute your city of New York tax, if you are a resident of New York City,	
	federal Schedule A, line 28			on line 11 amount (Use <i>City Tax Table</i> , white pages	
4.*	Enter the amount from federal Schedule			73 through 80 of these instructions.)	
5.	A, line 5Subtract line 4 from		18.	Enter the amount from Form IT-200, line 23	
6.	Add lines 2 and 5		19.	Subtract line 18 from line 17	
7.	Enter your standard deduction amount from Form IT-200, line 14		20.	City of Yonkers residents, multiply line 16 by 5% (.05); City of Yonkers nonresidents,	
8.	line 6 (If 0 or less,			enter the amount from Form Y-203, line 6	
	stop; the credit is more beneficial to you. If more than 0, continue			Add lines 14, 19, and 20 Enter the amount from	
^	on line 9.)		23.	Form IT-200, line 21 Enter the amount from	
-	Enter the amount from Form IT-200, line 18		2/	Form IT-200, line 27 Add lines 22 and 23	
10.	Enter the amount from line 8 above			Enter amount from line 21	
11.	Subtract line 10 from line 9		26.	aboveSubtract line 25 from	
12.	Compute your New York State tax on line 11 amount		27.	line 24 Enter the amount from	
	(Use the State Tax Table, red pages 65 through 72			Form IT-272, line 6 or line 9, whichever applies	
12	of these instructions.) Enter the amount from				
	Form IT-200, line 20		dedu	ou have an entry on line 13 on Form IT-20 cted as a federal itemized deduction any c	expenses
14.	Subtract line 13 from line 12		bond	ding interest expense) to purchase or car s, also include those expenses on line 4 c sheet.	

If line 27 is greater than line 26, the college tuition credit is more beneficial to you. Enter the amount from line 27 above on line 33 of Form IT-200 and attach Form IT-272 to your return.

If line 26 is greater than line 27, the college tuition itemized deduction is more

beneficial to you. If you want to claim the deduction, you must file Form IT-201.

Note: If the itemized deduction is more beneficial, but you do not wish to file Form IT-201, you may choose to file Form IT-200 and claim the credit instead.

Line 34 — City of New York school tax credit

The city of New York school tax credit is refundable.

Note: If you checked the *Yes* box at item C, you cannot claim the *New York City school tax credit*.

If you checked filing status:

- ①, ③, or ④, enter \$62.50.
- 2 or 5, enter \$125.00.

Line 35 — Total New York State tax withheld

Enter your total **New York State** tax withheld as shown on your wage and tax statement(s), federal Form(s) W-2 (Copy 2). If you are married and filing a joint return, enter your combined New York State tax withheld. Remember to attach your wage and tax statement(s), federal Form(s) W-2 (Copy 2), to the front bottom of your return as shown in Step 7, *Return assembly* on page 53 of these instructions. The amount on line 35 should be the same as the total **New York State** tax withheld on your statement(s).

Line 36 — Total city of New York tax withheld

Enter your total **New York City** tax withheld as shown on your wage and tax statement(s). If you are married and filing a joint return, enter your combined New York City tax withheld. Remember to attach your wage and tax statement(s), federal Form(s) W-2 (Copy 2), to the front bottom of your return as shown in Step 7, *Return assembly* on page 53 of these instructions. The amount on line 36 should be the same as the total **city of New York** tax withheld on your statement(s).

Line 37 — Total city of Yonkers tax withheld

Enter your total **Yonkers** tax withheld as shown on your wage and tax statement(s). If you are married and filing a joint return, enter your combined Yonkers tax withheld.

Remember to attach your wage and tax statement(s), federal Form(s) W-2 (Copy 2), to the front bottom of your return as shown in Step 7, *Return assembly* on page 53 of these instructions. The amount on line 37 should be the same as the total **city of Yonkers** tax withheld on your statement(s).

Line 39 — Refund

If line 38 is more than line 29, subtract line 29 from line 38 and enter your refund on line 39.

You must file a return to get a refund. The Tax Department will not refund an amount of one dollar or less unless you attach to your return a signed statement asking for it.

If you want us to deposit your refund directly into your bank account, see *Direct Deposit* below.

Collection of debts from your refund (see page 34)

Disclaiming of spouse's debt (see page 34)

Make sure you receive your refund

Every year about 40,000 refund checks are returned to the Tax Department, largely because of mailing address problems. Many of these checks eventually reach their owners after this delay, but many others never do, despite our best efforts

You can receive your refund check without delay. Please remember these important points:

- Make sure you enter your social security number(s) at the top of your return.
- We mail the refund to the address shown on the return.
- Don't assume that we already have your correct address. Check it.

- Use the label supplied with the return whenever possible. Make any corrections directly on the label; see Step 5 on page 37 for details.
- Make sure the address is complete include c/o if necessary, and P.O. Box and apartment numbers, if any.
- If you're moving, notify the U.S. Postal Service of the new address.
- If you use a computer, make sure your software is printing your address properly.
- Make sure everything is legible.
- If someone else is preparing your return, make sure they have your correct address.

For up-to-the-minute information on New York State tax matters, including matters that may affect your New York State personal income tax return, visit our Web site at www.tax.state.nv.us



Complete lines 39a through 39c if you want us to deposit your refund directly into your bank account instead of sending you a check.

You can contact your financial institution to make sure that your deposit will be accepted and to get your correct routing and account numbers.

On line 39a, enter your nine digit routing number. If the first two digits are not 01 through 12, or 21 through 32, the direct deposit will be rejected and a check sent instead. On the sample check on this page, the routing number is 090090099.

Your check may state that it is payable through a bank different from the one where you have your checking account. If so, do not use the routing number on that check. Instead, contact your bank for the correct routing number to enter on this line.

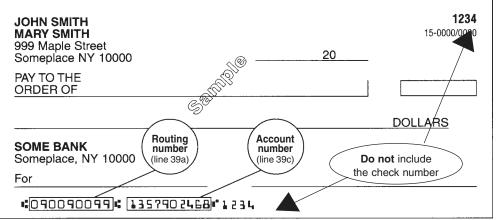
On line 39b, check the box for the type of account, checking or savings.

On line 39c, enter the account number where you want your refund deposited. If you selected *Checking* on line 39b, enter the account number shown on your checks. (On the sample check below, the account number is 1357902468. Be sure not to include the check number.) If you chose *Savings* on line 39b, you can get your

savings account number from a preprinted savings account deposit slip, your passbook or other bank records, or from your financial institution. The account number can be up to 17 characters (both numbers and letters). Include hyphens but omit spaces and special symbols. Enter the number from left to right and leave any unused boxes blank.

The Department will not notify you that your **refund** has been deposited. However, if the amount we deposit is different from the amount of refund you claimed on your return, we will send you a written explanation of the adjustment within two weeks from the date your refund is deposited.

We will make every effort to comply with your request for direct deposit. However, we cannot be responsible when a bank refuses a direct deposit. Some financial institutions, for example, do not allow a joint refund to be deposited into an individual account. If your bank refuses the direct deposit or the deposit cannot be made for any other reason, we will send a check to the mailing address shown on your return. If you encounter any problem with the direct deposit of your refund to your account, call toll free 1 800 321-3213. The processing time for an income tax return is approximately six to eight



Note: The routing and account numbers may appear in different places on your check.

Line 40 — Amount you owe

If line 38 is less than line 29, subtract line 38 from line 29 and enter the amount you owe on line 40.

If you owe more than one dollar, make your check or money order payable to *New York State Income Tax* and write your social security number and *2002 income tax* on it, or you can pay by credit card (see page 35). Staple your payment to the area indicated on the front left of your return. Do not send cash. You do not have to pay one dollar or less.

Installment payments

If you cannot pay the full amount you owe as shown on line 40 of your income tax return, you can ask to make monthly installment payments. However, you will be charged interest and may be charged a late payment penalty on any tax not paid by April 15, 2003, even if your request to pay in installments is granted. To limit the interest and penalty charges, file your return on time and pay as much of the tax as possible with your return.

Before you request an installment payment agreement, you should consider other alternatives such as a commercial or private loan.

To be considered for an installment agreement, you must complete New York State Form DTF-383, *Income Tax Installment Payment Agreement Request*, and include all information requested. To get Form DTF-383, use the *Income Tax Forms Order Blank* (Form IT-86) that came with your income tax packet or see the back cover for a listing of our phone numbers and the Web site address.

You must attach your completed Form DTF-383 to the **front** of the 2002 income tax return you file. Your request for an income tax installment payment agreement will be considered based upon the information you provide. We will notify you if your request is approved or denied.

Penalty for not paying enough tax during the year (estimated tax penalty)

If line 40 is at least \$300 and, in addition, represents more than 10% of the tax shown on your return, you may owe a penalty. Generally, you are not subject to a penalty if your 2002 prepayments equal at least 100% of your 2001 tax (110% of that amount if you are not a farmer or fisherman and the adjusted gross income shown on that return is more than \$150,000 or, if married filing separately, more than \$75,000) based upon a return covering 12 months.

If you owe a penalty you cannot file Form IT-200. You must file Form IT-201 and Form IT-2105.9.

Third-party designee

If you want to authorize a friend, family member, or any other person (third-party designee) you choose to discuss your 2002 tax return with the New York State Tax Department, check the Yes box in the Third-party designee area of your return. Also, enter the designee's name, phone number, and any five numbers the designee chooses as his or her personal identification number (PIN). If you want to authorize the paid preparer who signed your return to discuss it with the Tax Department, just enter **Preparer** in the space for the designee's name. You do not have to provide the other information requested. For more information, see page 36.

Now continue with Step 4 below.

Step 4 — Check the figures on your return and any attachments.

Step 5 — Complete the top of your return (see page 37).

Step 6 — Sign and date your return at the bottom.

You must sign and date your return. If you are married and filing a joint return, you both must sign it. Your return cannot be processed if you do not sign it.

Enter your daytime telephone number including the area code. This voluntary entry will enable the Tax Department to correct minor errors or omissions by calling you rather than writing or sending back your return. You are not required to give your telephone number.

Keep a copy of your return and any attachments for future reference. If someone prepares your return for you, be sure to get a copy for your records.

If the return is for someone who died and there is no surviving spouse to sign it, the name and address of the person signing it must be printed or typed below the signature.

A paid preparer must also sign your return.

If you pay someone to prepare your return, the paid preparer must also sign it and fill in the other blanks in the paid preparer's area on the back of your return. A person who prepares your return and does not charge you should not fill in the paid preparer's area.

Note to paid preparers - When signing a taxpayer's New York State income tax return, you must use the same identification number (social security number or federal preparer's Tax Identification Number) that you used on the taxpayer's federal income tax return.

Step 7 — Return assembly

Illustrated below is the correct way to assemble your return and the various attachments for the most efficient handling. You can help ensure that your return (and your refund, if you are entitled to one) is processed as quickly as possible by taking a few moments to assemble your forms as shown.

- Staple wage and tax statements to the front bottom of your return.
- Staple payments, if any, to the front of your return where indicated.
- Staple any other forms and correspondence behind your Form IT-200, face up.

Please staple all documents as shown, through the	Other Forms (front)
front	X X
Staple	X Check or moneyorder IT-200 (front)
Staple	X Wage and tax statement

Step 8 — Checklist

return?

help you avoid common errors that may delay your refund. Did you:
attach your peel-off label? You must enter your social security number(s) in the boxes to the right of the peel-off label. If
you do not have a label, did you enter your name, address, social security number(s), county of residence, school district name and

Before you mail your return, a quick check will

enter your permanent home address (if different from your mailing address or you are
using a PO box or a c/o address)?

school district code number at the top of your

check the box for item (D) on the front of
Form IT-200 if you do not need a tax
packet mailed to you for next year?
check appropriate boxes for items (A), (B),
and (C)?

	enter the	amount of	vour	New	Vork
ш	denende	amount of	ne?	IVCVV	IOIK

П	claim	any	adjus	tments	s or	credits	that y	ou
_	may c	guali	fy for?	•			•	

use the correct tax table(s)?

sign	your re	eturn	(both	husband	and	wife
must	sign a	joint r	eturn))?		

П	staple your wage and tax statement(s),
	federal Form W-2 (Copy 2), to the front
	bottom of your return?

make your check or money order payable
to New York State Income Tax for the full
amount you owe?

write your social security number and
2002 income tax on your check or money
order?

Step 9 — Use the preaddressed mailing envelope.

To avoid delaying your refund, use the preaddressed envelope that came with your tax packet. If you do not have a preaddressed envelope, address your envelope —

STATE PROCESSING CENTER PO BOX 61000 ALBANY NY 12261-0001

If you use a delivery service other than the U.S. Postal Service, see *Private delivery services* on page 12.

Instructions for Form IT-214 — Real Property Tax Credit

Real property tax credit

If your household gross income was \$18,000 or less, you may be entitled to a credit on your New York State income tax return for part of the real property taxes or rent you paid during 2002. If you do not have to file a return, you can file for a refund of the credit by using Form IT-214 only.

Who qualifies

Homeowners — To qualify for the real property tax credit, you must meet all of these conditions for the tax year 2002:

- your household gross income was \$18,000 or less;
- you occupied the same New York residence for six months or more;
- you or your spouse paid real property taxes on your residence;
- you were a New York State resident for all of 2002;
- you could not be claimed as a dependent on another taxpayer's federal income tax return;
- your residence was not completely exempted from real property taxes;
- the current market value of all real property (house(s), garage(s), land, etc.) you owned was \$85,000 or less;
- any rent you received for nonresidential use of your residence was 20% or less of the total rent you received.

Renters — To qualify for the real property tax credit, you must meet all of these conditions for the tax year 2002:

- your household gross income was \$18,000 or less;
- you occupied the same New York residence for six months or more;
- you or your spouse paid rent for your residence;
- you were a New York State resident for all of 2002;
- you could not be claimed as a dependent on another taxpayer's federal income tax return;
- your residence was not completely exempted from real property taxes;
- the current market value of all real property (house(s), garage(s), land, etc.) you owned was \$85,000 or less;
- the average monthly rent you and other members of your household paid was \$450 or less, not counting charges for heat, gas, electricity, furnishings, or board.

If you meet all of these conditions as a homeowner or renter, you are a qualified taxpayer and may be entitled to the real property tax credit.

You cannot file a real property tax credit claim form for a taxpayer who has died.

Definitions

Members of your household include all who share your residence and its furnishings, facilities, and accommodations whether they are related to you or not.

However, tenants, subtenants, roomers, or boarders are not members of your household unless they are related to you in one of the following ways:

- a son, daughter, or a descendent of either;
- a stepson or stepdaughter;
- a brother, sister, stepbrother, or stepsister;
- a father, mother, or an ancestor of either;
- a stepfather or stepmother;
- a niece or nephew;
- an aunt or uncle;
- a son-in-law, daughter-in-law, father-in-law, mother-in-law, brother-in-law, or sister-in-law.

No one can be a member of more than one household at one time.

Household gross income is the annual total of the following income items that you and all members of your household received during 2002:

- Federal adjusted gross income (even if you don't have to file a federal return).
- New York State additions to federal adjusted gross income. For a list of these additions, see Publication 22, General Information on New York State's Real Property Tax Credit for Homeowners and Renters, or the instructions for Form IT-201. For Form IT-200 filers, the New York State additions to federal adjusted gross income are shown on Form IT-200, line 9, Public employee 414(h) retirement contributions and line 10, IRC 125 amounts from the New York City flexible benefits program. For Form IT-201 filers, the New York State additions to federal adjusted gross income are shown on Form IT-201, lines 19 through 22.
- Support money, including foster care support payments.
- Income earned abroad exempted by section 911 of the Internal Revenue Code (IRC).
- Supplemental security income (SSI) payments.
- Nontaxable interest received from New York State, its agencies, instrumentalities, public corporations, or political subdivisions.
- Workers' compensation.
- The gross amount of loss-of-time insurance. (For example, an accident or health insurance policy and disability benefits received under a "no-fault" automobile policy, etc.).
- Cash public assistance and relief, other than medical assistance for the needy. (For example, cash grants to clients, emergency aid to adults, value of food vouchers received by clients, etc.) Do not include amounts received from the Home Energy Assistance Program (HEAP).
- Nontaxable strike benefits.
- The gross amount of pensions and annuities, including railroad retirement benefits.
- All payments received under the Social Security Act and veterans disability pensions reduced by any Medicare premiums deducted from your benefit reported on Federal Form SSA-1099, Social Security Benefit Statement.

Household gross income does **not** include food stamps, medicare, medicaid, scholarships, grants, surplus food, or other relief in kind. It also does not include payments made to veterans under the Federal Veterans' Dioxin and Radiation Exposure Compensation Standards Act because of exposure to herbicides containing dioxin (agent orange), or pursuant to certain agent orange product liability litigation.

Also, household gross income does not include payments made to individuals because of their status as victims of Nazi persecution as defined in federal Public Law 103-286.

A *residence* is a dwelling that you own or rent, and up to one acre of land around it. It must be located in New York State. If your residence is on more than one acre of land, only the amount of real property taxes or rent paid that applies to the residence and only one acre around it may be used to figure the credit. (If you do not know how much rent or real property tax you paid for the one acre surrounding your residence, contact your local assessor.) Each residence within a multiple dwelling unit may qualify. A condominium, a cooperative, or a rental unit within a single dwelling is also a residence.

A trailer or mobile home that is used only for residential purposes is also a residence.

Real property taxes paid are all current, prior, and prepaid real property taxes, special ad valorem levies and assessments levied and paid upon a residence owned or previously owned by a qualified taxpayer (or spouse, if the spouse occupied the residence for at least six months) during the tax year. You may elect to include real property taxes that are exempted from tax under section 467 (for persons 65 and older) of the Real Property Tax Law (veterans' tax exemption does not qualify). If you do not know this amount, contact your local assessor.

Real property taxes paid also include any real estate taxes allowed (or which would be allowable if the taxpayer had filed a return on a cash basis) as a deduction for tenant-stockholders in a cooperative housing corporation under section 216 of the Internal Revenue Code.

If any part of your residence was owned by someone who was not a member of your household, include only the real property taxes paid that apply to the part you and other qualified members of your household own.

If your residence was part of a larger unit, include only the amount of real property taxes paid that can be reasonably applied to your residence.

If you owned and occupied more than one residence during the tax year, add together the prorated part of real property taxes paid for the period you occupied each residence.

Rent constituting real property taxes paid is 25% of the adjusted rent paid on a New York residence during the tax year.

Adjusted rent is the rent paid after subtracting any charges for heat, gas, electricity, furnishings, or board. If these charges are not separately stated, complete lines 22 through 25 of Form IT-214 to figure 25% of adjusted rent. Do not include any subsidized part of your rental charge in adjusted rent.

If any part of your residence was rented by someone who was not a member of your household, include in line 22 of Form IT-214 only the amount of rent you and members of your household paid.

If you moved from one rented residence to another rented residence during the tax year, add 25% of adjusted rent paid for each residence.

Which form to file

To claim the real property tax credit, complete Form IT-214, Claim for Real Property Tax Credit, and attach it to Form IT-200 or Form IT-201. (You cannot claim this credit on Fast Form IT-100.) If neither you nor your spouse has to file a New York return, but you qualify to claim the credit, just file Form IT-214 to claim your refundable credit.

Form IT-214 without attaching it to a return, such as Form IT-200, please enter your daytime telephone number including the area code. This voluntary entry will enable the Tax Department to correct minor errors or omissions by calling you rather than writing or sending back your Form IT-214. You are not required to give your telephone number.

If you are filing or have filed an original

To file an amended Form IT-214, get a blank Form IT-214 for the tax year involved, and write *Amended* at the top of the form. Complete the form by entering the corrected information.

If more than one member of your household qualifies for the credit, each must file a separate Form IT-214. See the line 17 instructions for

division of the credit. However, if you are married and filing a joint tax return, you must file a joint claim on Form IT-214.

When to file

If you are filing a New York State income tax return, attach Form IT-214 to it. File your New York State income tax return as soon as you can after January 1, 2003, but not later than April 15, 2003,

If you don't have to file a New York State income tax return, file Form IT-214 as soon as you can after January 1, 2003.

If you filed a New York State resident income tax return without claiming the real property tax credit, you may still be able to claim the credit. To claim the credit for tax year 2002, file Form IT-214 as soon as you can, but no later than April 16, 2006.

Filing Form IT-214 for past years

If you did not file Form IT-214 for previous years, you may still be able to receive a real property tax credit for those years. To see if there is still time for you to file Form IT-214, see the table below:

Year	Last date to file
1999	April 15, 2003
2000	April 16, 2004
2001	April 15, 2005

Need help?



Telephone assistance is available from 8 a.m. to 5:55 p.m. (coats a mile) 8 a.m. to 5:55 p.m. (eastern time), Monday through Friday.

Tax information: 1 800 225-5829 Forms and publications: 1 800 462-8100 Refund status: Access our Web site or call 1 800 443-3200

Electronically filed: 1 800 353-0708 Direct deposit refunds: 1 800 321-3213 Automated service for refund status is available 24 hours a day, 7 days a week. From areas outside the U.S. and outside Canada: (518) 485-6800

Fax-on-demand forms (available 24 hours a day, 7 days a week): 1 800 748-3676

Hearing and speech impaired

(telecommunications device for the deaf (TDD) callers only): 1 800 634-2110 (8 a.m. to 5:55 p.m., eastern time).



Internet access: www.tax.state.nv.us Estimated tax: Access our Web site to check your balance and reconcile your account.

Persons with disabilities: In compliance with the Americans with Disabilities Act, we will ensure that our lobbies, offices, meeting rooms, and other facilities are accessible to persons with disabilities. If you have questions about special accommodations for persons with disabilities, please call 1 800 225-5829.

If you need to write, address your letter to: NYS Tax Department, Taxpayer Contact Center, W A Harriman Campus, Albany NY 12227.

Line instructions

You must enter your social security number(s) in the boxes to the right of the peel-off label. Be sure your social security numbers are in the same order as your names. Do not enter information in the spaces of the address, the county of residence, the school district name, or school district code number boxes if all the information on the peel-off label is

If you do not have a peel-off label, print or type the information requested in the name and address box at the top of the front. Enter your name, current mailing address, and social security number in the boxes provided. Enter your county of residence as of December 31, 2002. Married taxpayers enter both social security numbers.

On the bottom line of the name and address box, enter the street address of the New York residence that qualifies you for this credit if it is different from your current mailing address or if vour mailing address is a P O Box. If not, enter the word same on this line.

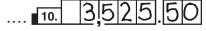
Filling in your claim form

Form IT-214 has been designed to let us use the latest scanning and image-processing equipment. Rectangular boxes and white entry areas have been printed on the form to guide you in making your handwritten entries. This will enable our scanning equipment to more accurately read your return and let us process it more efficiently. Please spend a moment reviewing the method below for making your entries:

- Please keep your name and address entries within the spaces provided. For example, your first name and middle initial should not go past the vertical line separating them from your last name, and your last name should start to the right of the vertical line. Similarly, your mailing address, ZIP code, etc., should be kept within the boxes provided.
- Please print (using a blue or black ballpoint pen; no pencils, please) or type all X marks and money amounts in the boxes or spaces provided.
- Do not use dollar signs, commas, decimal points, dashes, or any other punctuation marks or symbols. All necessary punctuation has been printed on the form.
- Write your numerals like this:

- Carefully enter your money amounts so that the whole dollar amount ends immediately to the left of the cents decimal, and the cents amount starts immediately to the right of the
- Make your money amount entries in the white areas allowing one numeral for each box.

Example: If your entry for line 10 is \$3,525.50, your money field entry should look like this:



 Leave blank any spaces and boxes that do not apply to you.

Line 5

If you were a resident of a nursing home or if your residence was completely exempted from property taxes in 2002, check the Yes box. If not, check the No box.

Generally, residents of nursing homes do not qualify for this credit since they are all considered to be members of one household which usually exceeds the household gross income level of \$18,000 and the average monthly rent level of \$450. If you are a resident of a nursing home and you check the Yes box, do not file Form IT-214 unless you attach a statement explaining how your household does not exceed these two limitations.

Residents of housing facilities that are completely exempt from paying real property taxes do not qualify for this credit. Some examples include, but are not limited to, residents of public housing projects and senior citizen homes. Find out if your residence is completely exempt from paying real property taxes by asking the management of your housing facility. If you check the Yes box on line 5, do not file Form IT-214.

Line 6

Enter the number of members of your household, including yourself, who are filing a Form IT-214 for 2002. Count a joint claim filed by husband and wife as one Form IT-214. See the instructions for line 17 if more than one member of your household is filing Form IT-214.

Line 7

Among other conditions (see Who qualifies), a household member 65 or older must have paid real property taxes or rent to qualify for this credit. If you checked the Yes box on line 7, indicating that you or a member of your household was 65 or older on January 1, 2003, enter the social security number of that person in the boxes for Qualifying social security number. Enter same if it is your social security number.

Line 8

Check the appropriate box. If you owned your residence for part of the year and rented your residence for part of the year, check the Own

Complete Schedule A or B and Schedule C on the back of Form IT-214 before continuing with line 9.

Schedule A (homeowners)

Enter on lines 18 and 19 any county, city, town, village, or school district taxes and assessments that you and all qualified members of your household paid during 2002. (Do not include penalty and interest charges.) Persons age 65 or older may enter on line 20 the amount exempted from taxation under section 467 of the Real Property Tax Law (do not include the veterans' tax exemption or the STAR exemption). However, if you choose to make an entry on line 20, your credit, before limitation, will be only 25% (instead of 50%) of your eligible real property taxes. You may want to figure your credit both ways to see which results in the greater credit. Add lines 18 through 20, and enter the total on line 21. Transfer this amount to line 10 on the front of Form IT-214.

Schedule B (renters)

Enter on line 22 the total rent you and all members of your household paid during 2002; do not include any subsidized part of your rental charge. Figure the amounts to be entered on lines 23, 24, and 25. Transfer the amount on line 25 to line 10, on the front of Form IT-214.

If the monthly average of your adjusted rent (line 24) was more than \$450, stop; you do not qualify for this credit.

Schedule C (homeowners and renters)

List the name, social security number, and year of birth of everyone, including yourself, who lived in your household in 2002. If you need more space, list additional names on a separate sheet and attach it to Form IT-214. Enter in the boxes on line 26 the total number of household members.

Figure your household gross income by completing lines 27 through 34.

Enter on line 27 the total federal adjusted gross income of you and all members of your household. If you or any members of your household do not have to file a federal return, include the amount that would be included in federal adjusted gross income if a federal return had been required.

Enter on line 28 the total additions to federal adjusted gross income required by section 612(b) of the Tax Law. For a list of these additions, see Publication 22, General Information on New York State's Real Property Tax Credit for Homeowners and Renters, or the instructions for Form IT-201. For Form IT-200 filers, the New York State additions to federal adjusted gross income are shown on Form IT-200, line 9, Public employee 414(h) retirement contributions and line 10, IRC 125 amounts from the New York City flexible benefits program. For Form IT-201 filers, the New York State additions to federal adjusted gross income are shown on Form IT-201, lines 19 through 22. Include the total of these additions that apply to you and all members of your household, even if a New York State income tax return is not required.

Enter on lines 29 through 33 the total of each type of income you and all members of your household received during 2002 that was not included on lines 27 and 28.

If someone was a member of your household for only part of the tax year, include on lines 27 through 33 the income he or she received while a member of your household.

Add lines 27 through 33, and enter the total on line 34. Round this amount to the nearest whole dollar, and transfer it to line 11 on the front of Form IT-214. If this amount is more than \$18,000, **stop**; you do not qualify for this credit.

Line 9

If you qualify for an exemption from taxation under section 467 of the Real Property Tax Law and elect to enter this exemption on line 20, check the *Yes* box. If not, check the *No* box.

Line 10

Real property taxes paid or 25% of adjusted rent paid

If you owned your residence for all of 2002, enter your real property taxes paid (line 21) on line 10.

If you rented your residence for all of 2002, enter 25% of your adjusted rent paid (line 25) on line 10

If you owned your residence for part of the tax year and rented your residence for part of the tax year, add 25% of your adjusted rent paid (from Schedule B) to the prorated part of any charges you list on Schedule A. Enter the total on line 10.

Line 15

If you entered on line 20 any amount of taxes not paid due to the exemption for persons 65 or older (section 467 of the Real Property Tax Law), figure 25% of line 14, and enter the result on line 15. If you did **not** make an entry on line 20, figure 50% of line 14, and enter the result on line 15.

Line 16

Credit limitation

Using the following table, find your credit limitation according to the amount of your household gross income (line 11) and the age of qualified household members (line 7). Be careful to select your limitation from the proper column.

If the	And you checked			
amount on line 11 is:	Yes on line 7, enter on line 16:	No on line 7, enter on line 16:		
\$* 0 to 1,000	\$375	\$75		
1,001 to 2,000	358	73		
2,001 to 3,000	341	71		
3,001 to 4,000	324	69		
4,001 to 5,000	307	67		
5,001 to 6,000	290	65		
6,001 to 7,000	273	63		
7,001 to 8,000	256	61		
8,001 to 9,000	239	59		
9,001 to 10,000	222	57		
10,001 to 11,000	205	55		
11,001 to 12,000	188	53		
12,001 to 13,000	171	51		
13,001 to 14,000	154	49		
14,001 to 15,000	137	47		
15,001 to 16,000	120	45		
16,001 to 17,000	103	43		
17,001 to 18,000	86	41		

^{*} This may include a negative amount.

Line 17

Real property tax credit

The real property tax credit for your household is the amount on line 15 or line 16 - whichever is less. Enter the lesser amount on line 17.

If more than one member of your household is filing Form IT-214, divide the line 17 amount equally among all filers. You can divide the line 17 amount any way you want if you each agree to the amount of your share and attach a copy of the agreement to your Form IT-214. Enter only your share of the line 17 amount on your Form IT-214 (and on your return if you have to file one).

If you are married and filing a joint Form IT-214, you do not have to divide the credit. However, if you do not want to apply your share of a credit to a debt owed by your spouse, you must also file Form IT-280, Nonobligated Spouse Allocation (see Collection of debts from your refund and Disclaiming of spouse's debt on page 34).

If you are filing a 2002 New York State income tax return, transfer your line 17 amount to Form IT-200, line 32 or Form IT-201, line 60.

Your credit will be subtracted from the amount of tax you owe. Any amount over the tax you owe will be refunded to you.

Sign Form IT-214 and attach it to the return you are filing.

If you pay someone to prepare Form IT-214, the paid preparer must also sign it and fill in the other blanks in the paid preparer's area. If someone prepares Form IT-214 for you and does not charge you, that person should not sign it.

Note to paid preparers – When signing a taxpayer's New York State income tax return, you must use the same number (social security number or federal preparers tax identification number) that you use when preparing federal income tax returns.

Requirements for paid preparers (see page 14)

If you are not filing a 2002 New York State income tax return, sign and date Form IT-214 and mail it to:

STATE PROCESSING CENTER PO BOX 61000 ALBANY NY 12261-0001

Private delivery services (see page 12)



Complete lines 35a through 35c if you want us to deposit your real property tax credit directly into your bank account instead of sending you a check. Do **not** complete these lines if you are filling Form IT-214 with your New York State income tax return. Instead, complete the lines for direct deposit on the return that you are filing. For more information, see page 34.

Make sure you receive your refund

Every year about 40,000 refund checks are returned to the Tax Department, largely because of mailing address problems. Many of these checks eventually reach their owners after this delay, but many others never do, despite our best efforts.

You can receive your refund check without delay. Please remember these important points:

- Make sure you enter your social security number(s) at the top of your return.
- We mail the refund to the current mailing address shown on the return.
- Don't assume that we already have your correct address. Check it.
- Make sure the address is complete include c/o if necessary, and P.O. Box and apartment numbers, if any.
- If you're moving, notify the U.S. Postal Service of the new address.
- If you use a computer, make sure your software is printing your address properly.
- Make sure everything is legible.
- If someone else is preparing your return, make sure they have your correct address.

Instructions for Form IT-215 — NYS Earned Income Credit

General information

New for 2002

- The amount of the New York State earned income credit has increased to 27½% of your federal earned income credit.
- Earned income no longer includes employee compensation that is nontaxable.
- The earned income credit will be figured using federal adjusted gross income instead of federal modified adjusted gross income.
- The definition of an eligible foster child has changed. Instead of the whole year, the child must live with you for only more than half the year. See federal Form EIC for more information on who is a qualifying child.
- New federal rules govern a child that meets the conditions to be a qualifying child of more than one person. See federal Publication 596, Earned Income Credit, for more information.

Who qualifies

To qualify for the New York State earned income credit you must:

- have claimed the federal earned income credit for tax year 2002; and
- file (or have filed) a New York State return for 2002.

If you are a resident or part-year resident, you may qualify for a refund of any earned income credit in excess of your New York State tax liability. Nonresidents **do not** qualify for a refund of the New York State earned income credit

How to claim the credit

In order to claim the New York State earned income credit you must:

- complete Form IT-215 using the information from your federal return, worksheets, and, if applicable, the federal return's federal earned income credit line instructions; or
- if you file Form IT-100, complete the Claim for earned income credit for IT-100 filers on the back of the return.

Filling in your claim form

Form IT-215 has been designed to let us use the latest scanning and image-processing equipment. Rectangular boxes and white entry areas have been printed on the form to guide you in making your handwritten entries. This will enable our scanning equipment to read your return more accurately and let us process it more efficiently. Please spend a moment reviewing the method below for making your entries:

— Please keep your name and address entries within the spaces provided. For example, your first name and middle initial should not go past the vertical line separating them from your last name, and your last name should start to the right of the vertical line. Similarly, your mailing address, ZIP code, etc., should be kept within the boxes provided.

- Please print (using a blue or black ballpoint pen; no pencils, please) or type all X marks and money amounts in the boxes or spaces provided.
- Do not use dollar signs, commas, decimal points, dashes, or any other punctuation marks or symbols.
- Write your numerals like this:

112131415167181910 X

- Carefully enter your money amounts so that the whole dollar amount ends in the box immediately to the left of the cents decimal and the cents amount starts in the box immediately to the right of the cents decimal.
- Make your money amount entries in the boxes allowing one numeral for each area.

 Example: If your entry for line 8 is \$329.68, your money field entry should look like:
- Leave blank any spaces and boxes that do not apply to you.

Line instructions for all filers

..... 🛮 8.

All resident, nonresident, and part-year resident filers complete lines 1 through 17 as applicable. (Form IT-100 filers - Do not file Form IT-215 unless you have already filed your Form IT-100 for 2002.)

All part-year resident filers must also complete lines 18 through 26.

Line 1 — You must have claimed the federal earned income credit for 2002 in order to claim the New York State earned income credit.

Line 2 — You cannot claim the New York State earned income credit if your investment income is more than \$2,550. For most people, investment income is the total amount of:

- taxable interest (from line 8a of federal Form 1040 or 1040A);
- tax-exempt interest (from line 8b of federal Form 1040 or 1040A);
- ordinary dividends income (from line 9 of federal Form 1040 or 1040A); and
- capital gain net income from line 13 of Form 1040 (if more than zero).

For additional information on what qualifies as investment income, see **federal**Publication 596, *Earned Income Credit*.

Line 3 — File Form IT-215 with your original 2002 New York State income tax return. If you have already filed your original return, you may file Form IT-215 by itself. If you haven't previously filed your income tax return for this year, you **must** file one with this claim.

Line 4 — If you filed federal Schedule EIC, be sure to list the name, relationship, number of months the child lived with you, social security number, and year of birth for the **same** children you claimed on the federal schedule.

Caution: To be eligible to claim the New York State earned income credit, you must provide a correct and valid social security number (SSN) for each child listed on line 4.

If you have applied for a social security number by filing federal Form SS-5 with the Social Security Administration, but you have not received it by April 15, 2003:

- File Form IT-370 requesting an automatic extension of time to file until August 15, 2003. (This extension does not give you any extra time to pay any tax owed. You should pay any New York taxes you expect to owe to avoid interest or penalty charges. For more information, see Form IT-370, Application for Automatic Extension of Time to File for Individuals.) or
- File your return on time without claiming the earned income credit and do not attach Form IT-215. After receiving the SSN, file Form IT-215 and claim the credit.

Be sure to mark an **X** in the box under the heading *Full-time student* if your child was born before 1984 and was a full-time student under 24. Mark an **X** in this box **only** if you put a checkmark in the **Yes** box on your 2002 federal Schedule EIC, line 4a.

Be sure to mark an **X** in the box under the heading *Person with disability* if your child was born before 1984 and was permanently disabled during any part of 2002. Mark an **X** in this box **only** if you put a checkmark in the **Yes** box on your 2002 federal Schedule EIC, line 4b.

If you marked the box *Person with disability*, and your qualifying person is 24 years of age or older, you must attach a letter from a doctor stating that the person is disabled. When we receive a letter from your qualifying person's doctor stating that your qualifying person is, by definition, permanently and totally disabled, we will keep that statement on file, and you will not have to provide this information again.

Line 6 — This amount can be found on the appropriate line of the **federal** return you filed.

Line 7 — If you received a taxable scholarship or fellowship that was not reported on a federal Form W-2, if you were paid an amount as an inmate in a penal institution for work, or if you received an amount as a pension or annuity from a nonqualified deferred compensation plan or a nongovernmental section 457 plan (this amount may be shown on your wage and tax statement(s) federal Form W-2, box 11), enter the amount from your federal Form 1040 instructions for line 64, earned income credit computation step 6, item 2 (subtract line).

Line 8 — Business income or loss, applies only to federal Form 1040 filers. Enter the amount of business income or loss from your federal Form 1040 instructions, Earned Income Credit Worksheet B, line 4b. Do not use a minus sign or brackets to show a loss. Mark an X in the appropriate box on line 8 to indicate if the amount reported is a profit or a loss. Be sure to enter your employer identification number (EIN) for your business. If you have income or loss from more than one business, enter the EIN representing your primary business activity. If your primary business activity doesn't have an EIN, use your social security number.

Line 10 — This amount can be found on the appropriate line of your **federal** return. However, if you owe the federal alternative minimum tax, enter the amount of the federal earned income credit, as originally computed in the *EIC Worksheet* in your federal instructions **before** any reduction for the alternative minimum tax.

Line 11 — For 2002, the New York State earned income credit is 271/2% (.275) of the federal earned income credit reduced by any household credit allowed. The rate has already been filled in for you.

Line 12 — This amount represents your earned income credit **before** it has been reduced by the amount of household credit allowed.

Form IT-100 filers, stop; the Tax
 Department will compute your earned
 income credit for you.

Lines 13 - 15 — Form IT-200 filers, continue with line 13. Form IT-201 or IT-203 filers, complete *Worksheet A* on the back of the form. Then continue with line 13.

Line 16 — If you are attaching this claim to your original 2002 New York State income tax return and you answered *No* at line 3:

For filing status ①, ②, ④, or ⑤

- Residents Transfer the line 16 amount to Form IT-200, line 31, or Form IT-201, line 59.
- Nonresidents Transfer the line 16 amount to Form IT-203, line 41.
- Part-year residents Transfer the line 16 amount to Form IT-203, line 41, and continue on line 18.

For filing status ③, Married filing separate return

 The line 16 amount represents both spouses' combined (total) earned income credit. You must complete line 17 and indicate the amount of line 16 that you are claiming.

If you have previously filed your 2002 New York State income tax return and you answered Yes at line 3:

For filing status ①, ②, ④, or ⑤

 Residents, nonresidents, and part-year residents - mail your completed Form IT-215 to:

STATE PROCESSING CENTER PO BOX 61000 ALBANY NY 12261-0001

For filing status ③, Married filing separate return

 The line 16 amount represents both spouses' combined (total) earned income credit. You must complete line 17 and indicate the amount of line 16 that you are claiming.

Line 17 — Complete this line **only** if your filing status is ③, *Married filing separate return*.

If you are attaching this claim to your original return and answered *No* at line 3, show the portion of line 16 that you are claiming as your share of the earned income credit, and follow the appropriate instructions below. Remember, while the credit can be split in any manner you and your spouse agree to, the combined amount of both spouses' credits cannot be more than the amount on line 16.

- Residents Transfer the line 17 amount to Form IT-200, line 31, or Form IT-201, line 59.
- Nonresidents Transfer the line 17 amount to Form IT-203, line 41.
- Part-year residents Transfer the line 17 amount to Form IT-203, line 41, and continue on line 18.

If you have already filed your 2002 New York State income tax return and answered *Yes* at line 3:

 Residents, nonresidents, and part-year residents - Mail your completed Form IT-215 to:

STATE PROCESSING CENTER PO BOX 61000 ALBANY NY 12261-0001

Part-year residents only

Lines 18 through 26 need to be completed only by part-year residents claiming the earned income credit who are filing, or have previously filed, Form IT-203, Nonresident and Part-Year Resident Income Tax Return, for this year. The amounts for these lines can be found on the appropriate lines of Form IT-203 or Form IT-203-B, Other New York State and City of New York Taxes and Tax Credits, or their instructions.

The earned income credit must first reduce your tax liability to zero before the remaining excess earned income credit is eligible to be refunded. The amount to be refunded will be based on the ratio of resident period income to the combined income from both the resident and nonresident periods.

Line 25 — Divide line 23 by line 24 and carry the result to four decimal places. (Do not enter more than 100% (1.0000) even if your actual result is more than 100%.) If the result is zero percent (0%), you have no remaining excess earned income credit available to be refunded. Do not complete line 26.

Line 26 — If line 25 is greater than 0%, multiply line 22 by line 25. If you answered No at line 3, transfer the line 26 amount to Form IT-203-B, line 52, and attach Form IT-215 to your Form IT-203. This amount represents the refundable portion of your part-year resident earned income credit.

If you have previously filed your 2002 New York State income tax return and you answered *Yes* at line 3, mail your completed Form IT-215 to:

STATE PROCESSING CENTER PO BOX 61000 ALBANY NY 12261-0001

A paid preparer must also sign your return.

If you pay someone to prepare your return, the paid preparer must also sign and fill in the other blanks in the paid preparer's area of your return. A person who prepares your return and does not charge you should not fill in the paid preparer's area.

Private delivery services

If you choose, you may use a private delivery service, instead of the U.S. Postal Service, to file your return and pay tax. However, if, at a later date, you need to establish the date you filed your return or paid your tax, you cannot use the date recorded by a private delivery service unless you used a delivery service that has been designated by the U.S. Secretary of the Treasury or the Commissioner of Taxation and Finance. (Currently designated delivery services are listed in Publication 55, Designated Private Delivery Services. See Need help? below for information on ordering forms and publications.) If you use any private delivery service, whether it is a designated service or not, address your return to: State Processing Center, 101 Enterprise Drive, Kingston NY 12401.

Need help?

Telephone assistance is available from 8 a.m. to 5:55 p.m. (eastern time), Monday through Friday.

Tax information: 1 800 225-5829

Forms and publications: 1 800 462-8100 Refund status: Access our Web site or call 1 800 443-3200 Electronically filed: 1 800 353-0708 Direct deposit refunds: 1 800 321-3213

Automated service for refund status is available 24 hours a day, 7 days a week. From areas outside the U.S. and outside Canada: (518) 485-6800

Fax-on-demand forms (available 24 hours a day, 7 days a week): 1 800 748-3676
Hearing and speech impaired

(telecommunications device for the deaf (TDD) callers only): 1 800 634-2110 (8 a.m. to 5:55 p.m., eastern time).

Internet access: www.tax.state.ny.us
Estimated tax: Access our Web site to check your balance and reconcile your account.

Persons with disabilities: In compliance with the Americans with Disabilities Act, we will ensure that our lobbies, offices, meeting rooms, and other facilities are accessible to persons with disabilities. If you have questions about special accommodations for persons with disabilities, please call 1 800 225-5829.

If you need to write, address your letter to: NYS Tax Department, Taxpayer Contact Center, W A Harriman Campus, Albany NY 12227.

Instructions for Form IT-216 — Child and Dependent Care Credit

General information

The New York State child and dependent care credit is a minimum of 20% and as much as 110% of the federal credit, depending on the amount of your New York adjusted gross income.

Who qualifies

If you **qualify** to claim the federal child and dependent care credit, you can **claim** the New York State credit (whether you actually claim the federal credit or not).

If you did not file federal Form 2441, or federal Form 1040A, Schedule 2 you can still claim the New York State child and dependent care credit on Form IT-216 if **all five** of the following apply:

- Your filing status is Single, Head of household, Qualifying widow(er) with dependent child, or Married filing jointly. However, see special rule for Married persons filing separate federal and NYS returns below.
- The care was provided so you (and your spouse, if you were married) could work or look for work. However, if you did not find a job and have no earned income for the year, you cannot take the credit. If your spouse was a student or disabled, see the line 7 instructions on page 3.
- You (and your spouse, if you were married)
 paid over half the cost of keeping up your
 home. The cost includes rent, mortgage
 interest, real estate taxes, utilities, home
 repairs, and food eaten at home.
- You and your child (or other qualifying person(s) for whom the care was provided) lived in the same home.
- 5. The person who provided the care was not your spouse or a person whom you can claim as a dependent. If your child provided the care, he or she must have been age 19 or older by the end of 2002.

Married persons filing separate federal and New York State returns

If your filing status is married filing separately and **all** of the following apply, you are considered unmarried for purposes of figuring the child and dependent care credit:

- You lived apart from your spouse during the last six months of 2002; and
- The qualifying person lived in your home more than half of 2002; and
- You provided over half the cost of keeping up your home.

If you meet **all** the requirements to be treated as unmarried and meet items 2 through 5 above, you may claim the credit. If you do not meet all the requirements to be treated as unmarried, you **cannot** claim the credit.

Married persons filing joint federal returns, but required to file separate New York returns

If you and your spouse file jointly for federal purposes, but are required to file separate New York returns because one spouse is a resident and the other spouse is either a nonresident or part-year resident, you may still claim the credit. However, the credit must be claimed on the return of the spouse with the lower taxable income (computed without regard to such credit).

Married persons not required to file a federal return

If you and your spouse are not required to file a federal income tax return, the New York State child and dependent care credit is allowed only if you file a joint New York State tax return (Form IT-100, IT-200, IT-201, or IT-203).

How to claim the credit

In addition to the above federal requirements, to claim the New York State child and dependent care credit you must:

- file (or have filed) a New York State income tax return for 2002,
- report the required information about the care provider on line 2 of Form IT-216, and
- complete Form IT-216.

Important terms

A qualifying person is:

- Any child under age 13 whom you can claim as a dependent (but see Exception for children of divorced or separated parents below). If the child turned 13 during the year, the child is a qualifying person for the part of the year he or she was under age 13.
- Your disabled spouse who is not able to care for himself or herself.
- Any disabled person not able to care for himself or herself who you can claim as a dependent for federal purposes (or could claim as a dependent for federal purposes, except that the person had gross income of \$3,000 or more). If this person is your child, see Exception for children of divorced or separated parents below. To find out who is a dependent, see the instructions for federal Form 1040 or 1040A, line 6c.

Caution: To be a qualifying person, the person **must** have shared the same home with you in 2002.

Exception for children of divorced or separated parents – If you were divorced, legally separated, or lived apart from your spouse during the last six months of 2002, you may be able to take the credit even if your child is not your dependent. If your child is not your dependent, he or she is a qualifying person only if all five of the following federal requirements apply to you:

- You had custody of the child for a longer time in 2002 than the other parent. For the definition of custody, see federal Publication 501, Exemptions, Standard Deduction, and Filing Information.
- 2. One or both of the parents provided over half of the child's support in 2002.

- 3. One or both of the parents had custody of the child for more than half of 2002.
- The child was under age 13 or was disabled and could not care for himself or herself
- 5. The other parent claims the child as a dependent because:
 - as the custodial parent, you signed federal Form 8332, Release of Claim to Exemption for Child of Divorced or Separated Parents, or a similar statement agreeing not to claim the child's exemption for 2002, or
 - your divorce decree or written agreement went into effect before 1985 and states that the other parent can claim the child as a dependent, and the other parent gave at least \$600 for the child's support in 2002. This rule does not apply if your decree or agreement was changed after 1984 to say that the other parent cannot claim the child as a dependent.

Dependent care benefits – include amounts your employer paid directly to either you or your care provider for the care of your qualifying person(s) while you worked. These benefits also include the fair market value of care in a day-care facility provided or sponsored by your employer. Your salary may have been reduced to pay for these benefits. If you received dependent care benefits, they should be shown in box 10 of your 2002 federal W-2 form(s).

Qualified expenses – include amounts paid for household services and care of the qualifying person(s) while you worked or looked for work. Child support payments are not qualified expenses. Expenses reimbursed by a state social service agency are not qualified expenses unless you included the reimbursement in your income. Also, expenses paid through a dependent care account are not qualified expenses.

Household services – are services needed to care for the qualifying person as well as to run the home. They include, for example, the services of a cook, maid, babysitter, housekeeper, or cleaning person if the services were partly for the care of the qualifying person(s). Do not include services of a chauffeur or gardener.

You may also include your share of the employment taxes paid on wages for qualifying child and dependent care services.

Care of the qualifying person – includes the cost of services for the qualifying person's well-being and protection. It does not include the cost of clothing or entertainment.

You may include the cost of care provided outside your home for your dependent under age 13 or any other qualifying person(s) who regularly spends at least 8 hours a day in your home. If the care was provided by a dependent care center, the center must meet all applicable state and local regulations. A dependent care center is a place that

60

provides care for more than six persons (other than persons who live there) and receives a fee, payment, or grant for providing services for any of those persons, even if the center is not run for profit.

You may include amounts paid for food and schooling **only** if these items are part of the total care and cannot be separated from the total cost. But **do not** include the cost of schooling for a child in the first grade or above. Also, **do not** include any expenses for sending your child to an overnight camp.

Some disabled spouse and dependent care expenses may qualify as *medical expenses* if you itemize deductions on federal Schedule A (Form 1040). For more information on qualifying medical expenses, see federal Publication 503, *Child and Dependent Care Expenses*, and Publication 502, *Medical and Dental Expenses*.

Prior year's expenses – If you had qualified expenses for 2001 that you didn't pay until 2002, you may be able to claim these qualified expenses and increase the amount of credit you can take in 2002. For more information, see *Amount of Credit* in **federal** Publication 503, *Child and Dependent Care Expenses*. Also see the instructions for line 11 on the next page.

Earned income – Generally, this is your wages, salaries, tips, and other employee compensation. This is usually the amount shown on federal Form 1040, line 7. But earned income does not include a scholarship or fellowship grant if you did not get a wage and tax statement (federal Form W-2) for it.

Earned income does include certain nontaxable earned income, such as meals and lodging provided for the convenience of your employer. For more information, see federal Publication 503, *Child and Dependent Care Expenses*. However, including nontaxable earned income will only give you a larger credit if your other earned income (and your spouse's other earned income if filing a joint return) is less than the qualified expenses entered on line 5 of Form IT-216.

If you were a statutory employee and are filing Schedule C or C-EZ with your federal return to report income and expenses as a statutory employee, earned income also includes the amount from line 1 of that Schedule C or C-EZ.

If you were self-employed, earned income also includes the amount shown on federal Schedule SE, line 3, minus any deduction you claim on federal Form 1040, line 29. If you use either optional method to figure self-employment tax, subtract any deduction you claim on federal Form 1040, line 29, from the total of the amounts on federal Schedule SE, Section B, lines 3 and 4b, to figure your earned income.

Note: You must reduce your earned income by any loss from self-employment.

If you are filing a joint federal return, disregard community property laws. If your spouse died in 2002 and had no earned income, see federal Publication 503. If your spouse was a student or disabled in 2002, see the line 7 instructions on the next page.

Private delivery services

If you choose, you may use a private delivery service, instead of the U.S. Postal Service, to

file your return and pay tax. However, if, at a later date, you need to establish the date you filed your return or paid your tax, you cannot use the date recorded by a private delivery service unless you used a delivery service that has been designated by the U.S. Secretary of the Treasury or the Commissioner of Taxation and Finance. (Currently designated delivery services are listed in Publication 55, Designated Private Delivery Services. If you use any private delivery service, whether it is a designated service or not, address your return to: State Processing Center, 101 Enterprise Drive, Kingston NY 12401.

Filling in your claim form

Form IT-216 is designed to let us use the latest scanning and image-processing equipment. Rectangular boxes have been printed on the form to guide you in making your handwritten entries. This will enable our scanning equipment to read your return more accurately and let us process it more efficiently. Please spend a moment reviewing the method below for making your entries:

- Please keep your name and address entries within the spaces provided. For example, your first name and middle initial should not go past the vertical line separating them from your last name, and your last name should start to the right of the vertical line. Similarly, your mailing address, ZIP code, etc., should be kept within the boxes provided.
- Please print (using a blue or black ballpoint pen; no pencils, please) or type all X marks and money amounts in the boxes or spaces provided.
- Do not use dollar signs, commas, decimal points, dashes, or any other punctuation marks or symbols.
- Write your numerals like this:

1121314151617181910 X

- Carefully enter your money amounts so that the whole dollar amount ends in the box immediately to the left of the cents decimal and the cents amount starts in the box immediately to the right of the cents decimal.
- Make your money amount entries in the boxes, allowing one numeral for each box.
 Example: If your entry for line 5 is

Example: If your entry for line 5 is \$3,525.50, your money field entry should look like this:

.... 5

3,525.50

 Leave blank any spaces and boxes that do not apply to you.

Line instructions (for all filers)

All filers complete lines 1 through 14 as applicable. (Form IT-100 filers - Do not file Form IT-216 unless you have already filed your Form IT-100 for 2002 and did not claim the child and dependent care credit on it.)

Line 1

File Form IT-216 with your original 2002 New York State income tax return. If you have already filed your original return, you may file Form IT-216 by itself. If you haven't previously filed your income tax return for this year, you **must** file one with this claim.

Line 2

Complete columns (A) through (D) for each person or organization that provided the care. If you have more than two providers, enter the required identifying information for two providers in the spaces provided on the form. Attach a statement to your return with the same required identifying information for the additional providers. Be sure to put your name and social security number on the statement. You can use federal Form W-10, Dependent Care Provider's Identification and Certification, or any other source listed in its instructions to get the information from the care provider. If you do not give correct or complete information, your credit may be disallowed unless you can show you used due diligence (a serious and earnest effort) in trying to get the required information.

You can show **due diligence** to get the information by keeping in your records a federal Form W-10 completed by the care provider; or, you may keep one of the other sources of information listed in the instructions for Form W-10. If the provider does not give you the information, complete the entries you can on line 2 of Form IT-216. For example, enter the provider's name and address. Write **See attached** in the columns for which you do not have the information. Then, attach an explanation to your Form IT-216 indicating that the care provider did not give you the information you requested.

Line 2 Columns (A) and (B) — Enter the care provider's name and address. If you were covered by your employer's dependent care plan, and your employer furnished the care (either at your workplace or by hiring a care provider), enter your employer's name in column (A). Next, write See wage and tax statement in column (B). Then leave columns (C) and (D) blank. If your employer paid a third party (not hired by your employer) on your behalf to provide the care, you must give information on the third party in columns (A) through (D).

Line 2 Column (C) — If the care provider is an individual, enter his or her social security number (SSN). Otherwise, enter the provider's employer identification number (EIN). If the provider is a tax-exempt organization, write *Tax-exempt* in column (C).

Line 2 Column (D) — Enter the total amount you actually paid in 2002 to the care provider. Also, include amounts your employer paid to a third party on your behalf. It does not matter when the expenses were incurred. Do not reduce this amount by any reimbursement you received.

Line 3

List the name, qualified expenses paid in 2002, social security number, and year of birth for the qualifying person(s) for whom you are claiming the New York State child and dependent care credit.

If you have more than two qualifying persons, check the box at line 3. Enter the required information for two qualifying persons in the spaces provided on the form. Attach a statement to your return with the required identifying information for all additional qualifying persons. Be sure to put your name and your social security number on the attachment.

Caution: To be eligible to claim the New York State child and dependent care credit, you must provide a correct and valid social security number (SSN) for each person listed on your tax return. If the Internal Revenue Service (IRS) has issued you an individual taxpayer identification number (ITIN) because either you or a qualifying person claimed on Form IT-216 is a resident or nonresident alien, enter this ITIN in place of the social security number.

If you have applied for a social security number by filing federal Form SS-5 with the Social Security Administration **or** you have applied for an ITIN by filing federal Form W-7 with the IRS, but you have not received your SSN or ITIN by the due date of your return, you can either:

- File Form IT-370 requesting an automatic extension of time to file until August 15, 2003. (This extension does not give you any extra time to pay any tax owed. You should pay any New York taxes you expect to owe to avoid interest or penalty charges. For more information, see Form IT-370, Application for Automatic Extension of Time to File for Individuals.)
- File your return on time without claiming the child and dependent care credit and do not attach Form IT-216. After receiving the SSN, file Form IT-216 and claim the credit.

Also be sure to mark an **X** in the box under the heading *Person with disability*, if the qualifying person had a disability and was incapable of caring for himself or herself during 2002. If you have checked the box *Person with disability* and your qualifying person is 13 years of age or older, you must attach a letter from a doctor stating that the person is disabled. When we receive a letter from your qualifying person's doctor stating that your qualifying person is, by definition, permanently and totally disabled, we will keep that statement on file, and you will not have to provide this information again.

Line 5

Using the filing description below that fits you, enter the amount of your qualified expenses as instructed.

- If you filed federal Form 2441 or federal Form 1040A, Schedule 2 to claim the federal child and dependent care credit, enter on Form IT-216, line 5, the line 3 amount from federal Form 2441, or federal Form 1040A, Schedule 2.
- If you filed federal Form 2441 or federal Form 1040A, Schedule 2 only to complete Part III because you have dependent care benefits reported in box 10 of your federal Form W-2, enter on Form IT-216, line 5, the amount from line e of Worksheet 1 below.
- If you did not file federal Form 2441 or federal Form 1040A, Schedule 2 but are completing Form IT-216 to claim the New York State child and dependent care credit, enter the amount of qualifying expenses you incurred and paid in 2002. **Do not include** the following expenses on line 5:
 - Qualified expenses you incurred in 2002 but did not pay until 2003. However, next year you may be able to use these expenses to increase your 2003 credit.

 Qualified expenses you incurred in 2001 but did not pay until 2002. If you had prior year expenses you did not pay until 2002, see the instructions for line 11 below.

	Worksheet 1	
a.	Enter the amount of qualified expenses you incurred and paid in 2002. Do not include on this line any excluded benefits shown on federal Form 2441, line 18 or federal Form 1040A, Schedule 2, line 18	a
b.	Enter \$2,400 (\$4,800 if two or more qualifying persons)	b
c.	Enter the amount from federal Form 2441, line 18 or federal Form 1040A, Schedule 2, line 18	C
d.	Subtract line c from line b. If zero or less, stop. You cannot take the credit. Exception: If you paid prior year (2001) expenses in 2002, see the line 11 instructions below	d
e.	Enter the smaller of line a or line d here and on	

For more information, see *Qualified expenses* on the front page.

Form IT-216, line 5

Line 6

Enter **only your** earned income on line 6 (do not include your spouse's). If this amount is zero or less, **stop**. You cannot claim the child and dependent care credit. For more information, see *Earned income* on the previous page.

Line 7

If you are filing your return using filing status ②, Married filing joint return, enter only your spouse's earned income on line 7. If this amount is zero or less, stop. You cannot claim the child and dependent care credit. If you are using any other filing status, enter the amount from line 6 on line 7.

Spouse who was a student or disabled – Your spouse was a **student** if he or she was enrolled as a full-time student at a school during any five months of 2002. Your spouse was **disabled** if he or she was not capable of self-care. Figure your spouse's earned income on a monthly basis.

For each month or part of a month your spouse was a student or was disabled, he or she is considered to have worked and earned income. His or her other earned income for each month is considered to be at least \$200 (\$400 if more than one qualifying person was cared for in 2002). If your spouse also worked during that month, use the higher of \$200 (or \$400) or his or her actual earned income for that month. If, in the same month, both you and your spouse were either students or disabled, this rule applies to only one of you for that month.

For any month that your spouse was not disabled or a student, use your spouse's actual earned income if he or she worked during the month.

Line 8

Enter the smallest of line 5, 6, or 7. Federal limitations require you to use the lesser of qualified expenses, your earned income, or your spouse's earned income (if applicable) in the computation of the federal credit.

Line 9

Enter your federal adjusted gross income from federal Form 1040-A, line 21, or federal Form 1040, line 35.

Line 10

Enter on line 10 the appropriate decimal amount for your federal adjusted gross income shown on line 9.

Line 11

This is your eligible federal child and dependent care credit. If you claimed the child and dependent care credit on your federal return, the amount shown on Form IT-216, line 11, should be the same as the amount shown on federal Form 2441, line 9, or federal Form 1040A, Schedule 2, line 9, before any federal limitation.

If you had qualified expenses for 2001 that you didn't pay until 2002, you may be able to claim these qualified expenses and increase the amount of credit you can take in 2002. If you can take a credit for 2001 expenses paid in 2002, write *PYE* and the amount of the credit you are claiming for prior year expenses on the dotted line next to line 11. Also include this amount in the line 11 amount box. Attach a statement showing how you figured the credit for 2001 expenses.

Line 12

Transfer the amount from line 11 to line 12, and complete the remainder of Form IT-216.

Line 13

For 2002, the New York State child and dependent care credit is a minimum of 20% and as much as 110% of the federal credit, depending on the amount of your New York adjusted gross income. Enter in the space provided your New York adjusted gross income using the following:

- Form IT-200 filers amount from line e of Worksheet 2 below.
- Form IT-201 filers amount from line 33 of Form IT-201.
- Form IT-203 filers amount from line 31 of Form IT-203.

Worksheet	2 (fo	r Form	IT-200	filers	only
-----------	-------	--------	--------	--------	------

			,,
a.	Enter the amount from		
	Form IT-200, line 11	a.	
b.	Enter the amount from		
	Form IT-200, line 12	b.	
c.	Enter the amount from		
	Form IT-200, line 13	C.	
d.	Add lines b and c	d.	
e.	Subtract line d from line a.		
	Enter this amount here		
	and on Form IT-216, in the	ż	
	New York adjusted gross		
	. , , ,	_	
	income space	e.	

Use the table on the next page to determine the decimal to be entered on line 13.

If you filed a federal joint tax return, but were allowed to file as *Married filing separate* return for New York State income tax purposes, enter the decimal amount

New York State child and dependent care credit limitation table

If your Ne		York oss incom	ne is -	If your N		York oss incom	ne is -	If your Nadjusted			ne is -	If your Ne adjusted			ne is -
Over		But not over	Enter on line 13	Over		But not over	Enter on line 13	Over	I	But not over	Enter on line 13	Over		But not over	Enter on line 13
\$	-	25,000*	1.100	32,400	_	32,600	1.050	40,000	-	50,000	1.000	57,400	-	57,600	0.600
25,000	_	25,200	1.099	32,600	_	32,800	1.049	50,000	_	50,200	0.995	57,600	-	57,800	0.589
25,200	_		1.098	32,800	-	33,000	1.047	50,200	_	50,400	0.984	57,800	-	58,000	0.579
25,400	_	25,600	1.097	33,000	_	33,200	1.046	50,400	_	50,600	0.973	58,000	-	58,200	0.568
25,600	_	-	1.095	33,200	_	33,400	1.045	50,600	_	50,800	0.963	58,200	-	58,400	0.557
25,800	_	,	1.094	33,400	_	33,600	1.043	50,800	_	51,000	0.952	58,400	-	58,600	0.547
26,000	_	-	1.093	33,600	_	33,800	1.042	51,000	_	51,200	0.941	58,600	-	58,800	0.536
26,200	_		1.091	33,800	_	34,000	1.041	51,200	_	51,400	0.931	58,800	-	59,000	0.525
26,400	_	,	1.090	34,000	_	34,200	1.039	51,400	_	51,600	0.920	59,000	-	59,200	0.515
26,600	_	-	1.089	34,200	_	34,400	1.038	51,600	_	51,800	0.909	59,200	-	59,400	0.504
26,800	_	-	1.087	34,400	_	34,600	1.037	51,800	_	52,000	0.899	59,400	-	59,600	0.493
27,000	_		1.086	34,600	_	34,800	1.035	52,000	_	52,200	0.888	59,600	-	59,800	0.483
27,200	_	-	1.085	34,800	_	35,000	1.034	52,000	_	52,400	0.877	59,800	-	60,000	0.472
27,400	_		1.083	-			1.001	52,400	_	52,600	0.867	60,000	_	60,200	0.461
27,400	_	,	1.082	35,000	-	35,200	1.033	52,400	_	52,800	0.856	60,200	_	60,400	0.451
27,800	_	•	1.082	35,200	-	35,400	1.031	52,800	_	53,000	0.845	60,400	_	60,600	0.440
28,000	_	•	1.079	35,400	-	35,600	1.030	53,000	_	53,200	0.835	60,600	_	60,800	0.429
28,200	_		1.079	35,600	-	35,800	1.029	53,200	-	53,400	0.833	60,800	-	61,000	0.429
•	-	-	1.078	35,800	-	36,000	1.027	1	-	-		61,000	-	-	0.419
28,400		_0,000		36,000	-	36,200	1.026	53,400		53,600	0.813			61,200	
28,600	-	_0,000	1.075	36,200	-	36,400	1.025	53,600	-	53,800	0.803	61,200	-	61,400	0.397
28,800	-	,	1.074	36,400	-	36,600	1.023	53,800	-	54,000	0.792	61,400	-	61,600	0.387
29,000	-	,	1.073	36,600	-	36,800	1.022	54,000	-	54,200	0.781	61,600	-	61,800	0.376
29,200	-	_0,.00	1.071	36,800	-	37,000	1.021	54,200	-	54,400	0.771	61,800	-	62,000	0.365
29,400	-	,	1.070	37,000	-	37,200	1.019	54,400	-	54,600	0.760	62,000	-	62,200	0.355
29,600	-	,	1.069	37,200	-	37,400	1.018	54,600	-	54,800	0.749	62,200	-	62,400	0.344
29,800	-	30,000	1.067	37,400	-	37,600	1.017	54,800	-	55,000	0.739	62,400	-	62,600	0.333
30,000	_	30,200	1.066	37,600	-	37,800	1.015	55,000	_	55,200	0.728	62,600	-	62,800	0.323
30,200	_		1.065	37,800	-	38,000	1.014	55,200	_	55,400	0.717	62,800	-	63,000	0.312
30,400	_	,	1.063	38,000	_	38,200	1.013	55,400	_	55,600	0.707	63,000	-	63,200	0.301
30,600	_	•	1.062	38,200	_	38,400	1.011	55,600	_	55,800	0.696	63,200	-	63,400	0.291
30,800	_	-	1.061	38,400	-	38,600	1.010	55,800	_	56,000	0.685	63,400	-	63,600	0.280
31,000	_	,	1.059	38,600	_	38,800	1.009	56,000		56,200	0.675	63,600	-	63,800	0.269
31,200	_		1.058	38,800	_	39,000	1.007	56,200	_	56,400	0.664	63,800	-	64,000	0.259
31,400	_	-	1.057	39,000	_	39,200	1.006	56,400	_	56,600	0.653	64,000	-	64,200	0.248
31,600	_	,	1.057	39,200	_	39,400	1.005	56,600	_	56,800	0.643	64,200	-	64,400	0.237
31,800	_		1.054	39,400	_	39,600	1.003	56,800	_	57,000	0.632	64,400	-	64,600	0.227
32,000	_		1.054	39,600	_	39,800	1.002	57,000	_	57,200	0.621	64,600	-	64,800	0.216
32,200		32,400	1.055	39,800	_	40,000	1.001	57,000	-	57,400	0.621	64,800	-	65,000	0.205
52,200	-	JZ,400	1.001	00,000		40,000	1.001	37,200	-	37,400	0.011	65,000		No Limit	0.200

^{*}This may be any amount up to \$25,000, including zero or a negative amount.

shown above that applies to the amount shown on your federal return as federal adjusted gross income.

Line 14 — If you are attaching this claim to your original 2002 New York State income tax return and you answered *No* at line 1:

- Residents Transfer the line 14 amount to Form IT-200, line 30, or Form IT-201, line 58.
- Nonresidents Transfer the line 14 amount to Form IT-203, line 39.
- Part-year residents Transfer the line 14 amount to Form IT-203, line 39 and continue on line 15 of Form IT-216.

If you pay someone to prepare your return, the paid preparer must also sign and fill in the other blanks in the paid preparer's area of your return. A person who prepares your return and does not charge you should not fill in the paid preparer's area.

Where to file

If you have previously filed your 2002 New York State income tax return and you answered *Yes* at line 1, mail your completed form to: State Processing Center, PO Box 61000, Albany NY 12261-0001.

Line instructions for part-year residents only (lines 15-22)

Lines 15 through 22 need to be completed only by part-year residents claiming the New York State child and dependent care credit who are filing, or have previously filed, Form IT-203, Nonresident and Part-Year Resident Income Tax Return, for 2002. The amounts for these lines can be found on the appropriate lines of Form IT-203 or Form IT-203-B, Other New York State and City of New York Taxes and Tax Credits, or the instructions for Form IT-203.

The New York State child and dependent care credit must first reduce your tax liability to

zero before the remaining excess is eligible to be refunded. The amount to be refunded will be based on the ratio of resident period income to the combined income from both the resident and nonresident periods.

Line 21– Divide line 19 by line 20 and carry the result to four decimal places. Do not enter more than 100% (1.0000) even if your actual result is more than 100%. If the result is zero percent (0%), you have no remaining excess child care credit available to be refunded. Do not complete line 22.

Line 22 – If line 21 is greater than 0%, multiply line 18 by line 21 and enter the result on line 22. If you answered No at line 1, transfer the line 22 amount to Form IT-203-B, line 51 and attach Form IT-216 to your Form IT-203. This amount represents the refundable portion of your part-year resident child and dependent care credit.

See Where to file above and Private delivery services on page 60.

Instructions for Form IT-272 — College Tuition Credit

Caution: If you are claimed as a dependent on another person's New York State tax return, or you are a New York State nonresident or part-year resident filing Form IT-203, do not complete this form. You do not qualify for the college tuition credit.

Who qualifies

For tax years beginning on or after January 1, 2001, if you, your spouse, or your dependent(s) were a student enrolled at or attending an institution of higher education, you may be entitled to a **college tuition credit**. The college tuition credit is available to full-year New York State residents only. If the credit exceeds your tax for the year, the excess credit will be refunded, without interest.

In lieu of claiming the credit, you may elect to claim the New York college tuition itemized deduction if you itemized your deductions on your federal return. The definitions and special rules that apply for purposes of determining your college tuition credit also apply in determining your college tuition itemized deduction.

To determine if you will receive a greater tax benefit from the credit or deduction, you should complete the worksheet on page 12 of Form IT-200-I, *Instructions for Form IT-200*, or on page 41 of Form IT-201-I, *Instructions for Form IT-201*, relating to the college tuition itemized deduction. You will need to complete Form IT-272 before completing the worksheet. You may claim the credit or deduction, but not both. If you elect to claim the college tuition itemized deduction, see the instructions for Part IV of this form on the back.

Note: If a student is claimed as a dependent on another person's New York State tax return, only the person who claims the student as a dependent may claim the credit or itemized deduction. If a student is not claimed as a dependent on another person's New York State tax return, only the student may claim the credit or itemized deduction. However, if your spouse is the eligible student, see *Special rules* below.

Definitions

Eligible student means the taxpayer, the taxpayer's spouse, or the taxpayer's dependent (for whom an exemption for New York State income tax purposes is allowed).

Qualified college tuition expenses mean the tuition required for the enrollment or attendance of the eligible student at an institution of higher education. It does not

matter whether the expenses were paid by cash, check, credit card, or with borrowed funds. In addition, the eligible student does not have to be enrolled in a degree program or attend full-time for the expenses to qualify. However, only undergraduate enrollment or attendance qualifies. Tuition payments required for enrollment or attendance in a course of study leading to the granting of a post baccalaureate or other graduate degree do **not** qualify.

Generally, qualified tuition expenses paid on behalf of an eligible student by someone other than the student (such as a relative) are treated as paid by the student. However, if the eligible student is claimed as a dependent on another person's New York State tax return, qualified college tuition expenses paid (or treated as paid) by the student are treated as paid by the person who claims the student as a dependent. Therefore, if you claim the student as a dependent, you are treated as having paid expenses that were paid from the student's earnings, gifts, inheritances, or savings.

Qualified college tuition expenses paid on behalf of an eligible student from a qualified state tuition program (such as the New York State College Choice Tuition Savings Program), are considered to be payments of qualified college tuition expenses for purposes of this credit. However, if the student is claimed as a dependent on your New York State tax return, these payments are also treated as paid by you.

If you or the eligible student claim a federal deduction for qualified college tuition expenses, for example, as an itemized deduction on federal Schedule A, or as a deduction on federal Schedule C (Form 1040), you can still use these expenses to compute this credit.

Qualified tuition expenses do not include:

- tuition paid through the receipt of scholarships or financial aid (for this purpose, financial aid does not mean student loans, other loans and grants that must be repaid either before or after the student ceases attending school);
- amounts paid for room and board, insurance, medical expenses (including student health fees), transportation, or other similar personal, living, or family expenses; or

 fees for course-related books, supplies, equipment, and non-academic activities, even if the fees are required to be paid to the institution as a condition of enrollment or attendance.

An institution of higher education means any institution of higher education or business, trade, technical, or other occupational school, located in or out of New York State, that is recognized and approved by either the regents of the University of New York or a nationally recognized accrediting agency or association accepted by the regents. In addition, the institution or school must provide a course of study leading to the granting of a post-secondary degree, certificate, or diploma.

Special rules

Limitation — The maximum amount of qualified college tuition expenses allowed for each eligible student is \$10,000. However, there is no limit on the number of eligible students for whom you may claim a credit.

Spouses filing separately — If you and your spouse are filing separate returns, you must each file a separate Form IT-272 to claim your credit. Or, one spouse may claim the college tuition credit and the other spouse may claim the itemized deduction. However, you must each claim vour separately computed credit (or deduction) based only upon the amount of qualified college tuition expenses you paid (or were treated as paid by you) for yourself, your spouse or a person who you claim as a dependent on your separate return. You cannot claim a credit (or deduction) for qualified college tuition expenses that you paid for your spouse's dependent. (These expenses are treated as paid by your spouse for purposes of the credit.)

How to claim the credit

File Form IT-272 if you paid qualified tuition expenses in tax year 2002. Complete all sections of this form that apply to you. Transfer the amount from line 6 or line 9 to the appropriate line on Form IT-200, or Form IT-201, and attach your completed Form IT-272 to your return.

Filling in your claim form

Please keep your name and social security entries within the spaces provided.

If you are married and filing separate New York State returns, you must enter your spouse's name and social security number in the spaces provided.

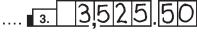
Form IT-272 has been designed to let us use the latest scanning and image-processing equipment. Rectangular boxes and white entry areas have been printed on the form to guide you in making your handwritten entries. This will enable our scanning equipment to more accurately read your return and let us process it more efficiently. Please spend a moment reviewing the method below for making your entries:

- Please print (using a blue or black ballpoint pen; no pencils, please) or type all *X* marks and money amounts in the boxes or spaces provided.
- Do not use dollar signs, commas, decimal points, dashes or any other punctuation marks or symbols. All necessary punctuation has been printed on the form.
- Write your numerals like this:

1121314151617181910 X

- Carefully enter your money amounts so that the whole dollar amount ends immediately to the left of the cents decimal and the cents amount starts immediately to the right of the cents decimal.
- Make your money amount entries in the white areas allowing one numeral for each box.

Example: If your entry for line 3 is \$3,525.50, your money field entry should look like this:



 Leave blank any spaces and boxes that do not apply to you.

Line instructions

You must complete Part I. Also complete Part II, Part III, or Part IV, whichever is applicable.

Part I

In the spaces provided on the form, complete columns A through E for up to three eligible students for whom you paid qualified college tuition expenses.

If you are claiming more than three eligible students, complete columns A through E for

three of the eligible students in the spaces provided on the form. Attach a statement to your return with the required identifying information for the additional eligible students. Be sure to put your name and your social security number on the attachment.

Column A

Enter the first and last name of the eligible student.

Column B

Enter the student's social security number.

Column C

Enter the name and mailing address of the institution of higher learning to which you paid qualified college tuition expenses.

Column D

Enter only qualified tuition expenses paid for the eligible student in 2002. Qualified tuition expenses paid in 2002 for an academic period that begins in 2003 or thereafter are considered expenses eligible for the 2002 college tuition credit.

You must reduce the total of your qualified college tuition expenses by any scholarships or financial aid received, or by any refunds of qualified expenses. If the refund, scholarship, or financial aid is received in the same year in which the expenses were paid or in the following year before you file your tax return, or if you can determine the amount of the refund, scholarship, or financial aid even if it has not yet been received, then reduce your qualified expenses by the amount received, or that will be received, and figure your credit using the reduced amount of qualified expenses. If the refund, scholarship, or financial aid is received after you file your return for the year in which the expenses were paid and you were not able to determine the amount of the refund, scholarship, or financial aid in order to reduce your qualified expenses, you must file Form IT-201-X, Amended Resident Income Tax Return, to figure the amount by which your credit would have been reduced if the refund, scholarship, or financial aid had been received in the year for which you claimed the credit.

Column E

Enter for each student listed in column A, the lesser of:

- the amount of qualified college tuition expenses listed in column D; or
- **—** \$10,000.

Add the column E amounts (include any column E amounts from an attached statement) and enter the total on line 3.

Part II

Complete Part II if your total qualified college tuition expenses on line 3 are less than \$5,000.

Line 6

See the *Caution* at Part IV of Form IT-272 to determine if it may be more advantageous for you to claim the college tuition *itemized deduction*.

If you elect to claim the college tuition credit, transfer the amount from line 6 to Form IT-200, line 33, or Form IT-201, line 61. Be sure to attach Form IT-272 to your return.

If you elect to claim the college tuition itemized deduction, see the instructions for Part IV below. **Do not** enter the college tuition credit on Form IT-200, line 33, or Form IT-201, line 61.

Part III

Complete Part III if your total qualified college tuition expenses on line 3 are \$5,000 or more.

Line 9

See the *Caution* at Part IV of Form IT-272 to determine if it may be more advantageous for you to claim the college tuition *itemized deduction*.

If you elect to claim the college tuition credit, transfer the amount from line 9 to Form IT-200, line 33, or Form IT-201, line 61. Be sure to attach Form IT-272 to your return.

If you elect to claim the college tuition itemized deduction, see the instructions for Part IV below. **Do not** enter the college tuition credit on Form IT-200, line 33, or Form IT-201, line 61.

Part IV

If you elect to claim the college tuition *itemized deduction*, mark an *X* in the box at line 10. Attach Form IT-272 to Form IT-201. Do **not** enter the college tuition credit from line 6 or 9 of this form on Form IT-200, line 33, or Form IT-201, line 61.



Based on Taxable Income - line 37 of Form IT-201

(or line 18 of Form IT-200)

Example: Mr. and Mrs. Jones are filing a joint return. Their taxable income on line 37 of Form IT-201 is \$38,275. First, they find the 38,250 - 38,300 income line. Next, they find the column for Married filing jointly and read down the column. The amount shown where the income line and filing status column meet is \$1,844. This is the tax amount they must write on line 38 of Form IT-201.

At least	But less than	Single or Married filing separately	Married filing jointly * York State	Head of a house-hold
38,200 38,250 38,300 38,350	38,250 38,300 38,350 38,400	2,221 2,225 2,228 2,232	1,841 1,844 1,847 1,850	2,055 2,059 2,062 2,066

\$0 - \$5,999

Important: If your New York adjusted gross income (line 33 of Form IT-201) is more than \$100,000, you must complete either "Tax computation worksheet 1" or "Worksheet 2" on page 27 of these instructions.

If line 3 (taxabl	le	And y	you are -		If line 3 (taxabl income	е	And	you are -		If line 3 (taxabl income	е	And y	you are -	
At least	But less than	Single or Married filing separately	Married filing jointly *	Head of a house- hold	At least	But less than	Single or Married filing separately	Married filing jointly *	Head of a house- hold	At least	But less than	Single or Married filing separately	Married filing jointly *	Head of a house- hold
		Your New		tax is:										
\$0 13	\$13 25	\$0	\$0 1	\$0 1	2,0	00	Your New	York Stat	e tax is:	4,00	00	Your New	York Stat	e tax is:
25 50 100 150	50 100 150 200	1 2 3 5 7	2 3 5 7	2 3 5 7	2,000 2,050 2,100 2,150	2,050 2,100 2,150 2,200	81 83 85 87	81 83 85 87	81 83 85 87	4,000 4,050 4,100 4,150	4,050 4,100 4,150 4,200	161 163 165 167	161 163 165 167	161 163 165 167
200	250	9	9	9	2,200	2,250	89	89	89	4,200	4,250	169	169	169
250	300	11	11	11	2,250	2,300	91	91	91	4,250	4,300	171	171	171
300	350	13	13	13	2,300	2,350	93	93	93	4,300	4,350	173	173	173
350	400	15	15	15	2,350	2,400	95	95	95	4,350	4,400	175	175	175
400	450	17	17	17	2,400	2,450	97	97	97	4,400	4,450	177	177	177
450	500	19	19	19	2,450	2,500	99	99	99	4,450	4,500	179	179	179
500	550	21	21	21	2,500	2,550	101	101	101	4,500	4,550	181	181	181
550	600	23	23	23	2,550	2,600	103	103	103	4,550	4,600	183	183	183
600	650	25	25	25	2,600	2,650	105	105	105	4,600	4,650	185	185	185
650	700	27	27	27	2,650	2,700	107	107	107	4,650	4,700	187	187	187
700	750	29	29	29	2,700	2,750	109	109	109	4,700	4,750	189	189	189
750	800	31	31	31	2,750	2,800	111	111	111	4,750	4,800	191	191	191
800	850	33	33	33	2,800	2,850	113	113	113	4,800	4,850	193	193	193
850	900	35	35	35	2,850	2,900	115	115	115	4,850	4,900	195	195	195
900	950	37	37	37	2,900	2,950	117	117	117	4,900	4,950	197	197	197
950	1,000	39	39	39	2,950	3,000	119	119	119	4,950	5,000	199	199	199
1,0	000	Your New	York Stat	e tax is:	3,0	00	Your New	/ York Stat	e tax is:	5,0	000	Your New	York Stat	e tax is:
1,000	1,050	41	41	41	3,000	3,050	121	121	121	5,000	5,050	201	201	201
1,050	1,100	43	43	43	3,050	3,100	123	123	123	5,050	5,100	203	203	203
1,100	1,150	45	45	45	3,100	3,150	125	125	125	5,100	5,150	205	205	205
1,150	1,200	47	47	47	3,150	3,200	127	127	127	5,150	5,200	207	207	207
1,200	1,250	49	49	49	3,200	3,250	129	129	129	5,200	5,250	209	209	209
1,250	1,300	51	51	51	3,250	3,300	131	131	131	5,250	5,300	211	211	211
1,300	1,350	53	53	53	3,300	3,350	133	133	133	5,300	5,350	213	213	213
1,350	1,400	55	55	55	3,350	3,400	135	135	135	5,350	5,400	215	215	215
1,400	1,450	57	57	57	3,400	3,450	137	137	137	5,400	5,450	217	217	217
1,450	1,500	59	59	59	3,450	3,500	139	139	139	5,450	5,500	219	219	219
1,500	1,550	61	61	61	3,500	3,550	141	141	141	5,500	5,550	221	221	221
1,550	1,600	63	63	63	3,550	3,600	143	143	143	5,550	5,600	223	223	223
1,600	1,650	65	65	65	3,600	3,650	145	145	145	5,600	5,650	225	225	225
1,650	1,700	67	67	67	3,650	3,700	147	147	147	5,650	5,700	227	227	227
1,700	1,750	69	69	69	3,700	3,750	149	149	149	5,700	5,750	229	229	229
1,750	1,800	71	71	71	3,750	3,800	151	151	151	5,750	5,800	231	231	231
1,800	1,850	73	73	73	3,800	3,850	153	153	153	5,800	5,850	233	233	233
1,850	1,900	75	75	75	3,850	3,900	155	155	155	5,850	5,900	235	235	235
1,900	1,950	77	77	77	3,900	3,950	157	157	157	5,900	5,950	237	237	237
1,950	2,000	79	79	79	3,950	4,000	159	159	159	5,950	6,000	239	239	239

^{*} This column must also be used by a qualifying widow(er)



66	ψ0,000	- \$14,999			2002	new	York Stat	e iax ia	bie					
If line 37 (taxable income)	•	And y	ou are -		If line 37 (taxable income)	•	And y	ou are -		If line 3 (taxable income	•	And y	ou are -	
At least	But less than	Single or Married filing separately	Married filing jointly *	Head of a house- hold	At least	But less than	Single or Married filing separately	Married filing jointly *	Head of a house- hold	At least	But less than	Single or Married filing separately	Married filing jointly *	Head of a house- hold
6,0	000	Your New	York Stat	e tax is:	9,0	000	Your New	/ York State	e tax is:	12,	000	Your New	York State	tax is:
6,000	6,050	241	241	241	9,000	9,050	366	361	361	12,000	12,050	509	481	486
6,050	6,100	243	243	243	9,050	9,100	368	363	363	12,050	12,100	511	483	488
6,100	6,150	245	245	245	9,100	9,150	371	365	365	12,100	12,150	514	485	491
6,150	6,200	247	247	247	9,150	9,200	373	367	367	12,150	12,200	517	487	493
6,200	6,250	249	249	249	9,200	9,250	375	369	369	12,200	12,250	519	489	495
6,250	6,300	251	251	251	9,250	9,300	377	371	371	12,250	12,300	522	491	497
6,300	6,350	253	253	253	9,300	9,350	380	373	373	12,300	12,350	525	493	500
6,350	6,400	255	255	255	9,350	9,400	382	375	375	12,350	12,400	527	495	502
6,400	6,450	257	257	257	9,400	9,450	384	377	377	12,400	12,450	530	497	504
6,450	6,500	259	259	259	9,450	9,500	386	379	379	12,450	12,500	532	499	506
6,500	6,550	261	261	261	9,500	9,550	389	381	381	12,500	12,550	535	501	509
6,550	6,600	263	263	263	9,550	9,600	391	383	383	12,550	12,600	538	503	511
6,600	6,650	265	265	265	9,600	9,650	393	385	385	12,600	12,650	540	505	513
6,650	6,700	267	267	267	9,650	9,700	395	387	387	12,650	12,700	543	507	515
6,700	6,750	269	269	269	9,700	9,750	398	389	389	12,700	12,750	546	509	518
6,750	6,800	271	271	271	9,750	9,800	400	391	391	12,750	12,800	548	511	520
6,800	6,850	273	273	273	9,800	9,850	402	393	393	12,800	12,850	551	513	522
6,850	6,900	275	275	275	9,850	9,900	404	395	395	12,850	12,900	553	515	524
6,900	6,950	277	277	277	9,900	9,950	407	397	397	12,900	12,950	556	517	527
6,950	7,000	279	279	279	9,950	10,000	409	399	399	12,950	13,000	559	519	529
7,0	000	Your New	York Stat	e tax is:	10,0	000	Your New	York State	e tax is:	13,	000	Your New	York Stat	e tax is:
7,000	7,050	281	281	281	10,000	10,050	411	401	401	13,000	13,050	561	521	531
7,050	7,100	283	283	283	10,050	10,100	413	403	403	13,050	13,100	564	523	533
7,100	7,150	285	285	285	10,100	10,150	416	405	405	13,100	13,150	567	525	536
7,150	7,200	287	287	287	10,150	10,200	418	407	407	13,150	13,200	570	527	538
7,200	7,250	289	289	289	10,200	10,250	420	409	409	13,200	13,250	573	529	540
7,250	7,300	291	291	291	10,250	10,300	422	411	411	13,250	13,300	576	531	542
7,300	7,350	293	293	293	10,300	10,350	425	413	413	13,300	13,350	579	533	545
7,350	7,400	295	295	295	10,350	10,400	427	415	415	13,350	13,400	582	535	547
7,400	7,450	297	297	297	10,400	10,450	429	417	417	13,400	13,450	585	537	549
7,450	7,500	299	299	299	10,450	10,500	431	419	419	13,450	13,500	588	539	551
7,500	7,550	301	301	301	10,500	10,550	434	421	421	13,500	13,550	591	541	554
7,550	7,600	303	303	303	10,550	10,600	436	423	423	13,550	13,600	594	543	556
7,600	7,650	305	305	305	10,600	10,650	438	425	425	13,600	13,650	597	545	558
7,650	7,700	307	307	307	10,650	10,700	440	427	427	13,650	13,700	600	547	560
7,700	7,750	309	309	309	10,700	10,750	443	429	429	13,700	13,750	603	549	563
7,750	7,800	311	311	311	10,750	10,800	445	431	431	13,750	13,800	606	551	565
7,800	7,850	313	313	313	10,800		447	433	433	13,800	13,850	609	553	567
7,850	7,900	315	315	315	10,850		449	435	435	13,850	13,900	612	555	569
7,900	7,950	317	317	317	10,900		452	437	437	13,900	13,950	615	557	572
7,950	8,000	319	319	319	10,950		454	439	439	13,950	14,000	618	559	574
8,0	000	Your New	York Stat	e tax is:	11,0	000	Your New	York State	e tax is:		000	Your New	York Stat	e tax is:
8,000 8,050 8,100 8,150	8,050 8,100 8,150 8,200	321 323 326 328	321 323 325 327	321 323 325 327	11,000 11,050 11,100 11,150	11,050 11,100 11,150 11,200	456 459 462 464	441 443 445 447	441 443 446 448	14,050 14,100 14,150	14,050 14,100 14,150 14,200	620 623 626 629	561 563 565 567	576 578 581 583
8,200	8,250	330	329	329	11,200	11,250	467	449	450	14,200	14,250	632	569	585
8,250	8,300	332	331	331	11,250	11,300	469	451	452	14,250	14,300	635	571	587
8,300	8,350	335	333	333	11,300	11,350	472	453	455	14,300	14,350	638	573	590
8,350	8,400	337	335	335	11,350	11,400	475	455	457	14,350	14,400	641	575	592
8,400	8,450	339	337	337	11,400	11,450	477	457	459	14,400	14,450	644	577	594
8,450	8,500	341	339	339	11,450	11,500	480	459	461	14,450	14,500	647	579	596
8,500	8,550	344	341	341	11,500	11,550	483	461	464	14,500	14,550	650	581	599
8,550	8,600	346	343	343	11,550	11,600	485	463	466	14,550	14,600	653	583	601
8,600	8,650	348	345	345	11,600	11,650	488	465	468	14,600	14,650	656	585	603
8,650	8,700	350	347	347	11,650	11,700	490	467	470	14,650	14,700	659	587	605
8,700	8,750	353	349	349	11,700	11,750	493	469	473	14,700	14,750	662	589	608
8,750	8,800	355	351	351	11,750	11,800	496	471	475	14,750	14,800	665	591	610
8,800 8,850 8,900 8,950	8,850 8,900 8,950 9,000	357 359 362 364	353 355 357 359	353 355 357 359	11,800 11,850 11,900 11,950	11,850 11,900 11,950	498 501 504 506	473 475 477 479	477 479 482 484	14,800 14,850 14,900 14,950	14,850 14,900 14,950 15,000	668 671 674 677	593 595 597 599	612 614 617 619



												, ,	,	٠.
If line 37 (taxable income)	•	And y	ou are -		If line 3 (taxable income	9	And y	ou are -		If line 3 (taxable income	е	And y	ou are -	
At least	But less than	Single or Married filing separately	Married filing jointly *	Head of a house- hold	At least	But less than	Single or Married filing separately	Married filing jointly *	Head of a house- hold	At least	But less than	Single or Married filing separately	Married filing jointly *	Head of a house- hold
15,0	000	Your New	York Stat	e tax is:	18,	000	Your New	York Stat	e tax is:	21,	000	Your New	York Stat	e tax is:
15,000	15,050	679	601	621	18,000	18,050	856	731	785	21,000	21,050	1,043	866	962
15,050	15,100	682	603	624	18,050	18,100	859	733	788	21,050	21,100	1,047	868	965
15,100	15,150	685	605	627	18,100	18,150	862	736	791	21,100	21,150	1,050	871	968
15,150	15,200	688	607	629	18,150	18,200	865	738	794	21,150	21,200	1,053	873	971
15,200	15,250	691	609	632	18,200	18,250	868	740	797	21,200	21,250	1,057	875	974
15,250	15,300	694	611	634	18,250	18,300	871	742	800	21,250	21,300	1,060	877	977
15,300	15,350	697	613	637	18,300	18,350	874	745	803	21,300	21,350	1,064	880	980
15,350	15,400	700	615	640	18,350	18,400	877	747	806	21,350	21,400	1,067	882	983
15,400	15,450	703	617	642	18,400	18,450	880	749	809	21,400	21,450	1,071	884	986
15,450	15,500	706	619	645	18,450	18,500	883	751	812	21,450	21,500	1,074	886	989
15,500	15,550	709	621	648	18,500	18,550	886	754	815	21,500	21,550	1,077	889	992
15,550	15,600	712	623	650	18,550	18,600	889	756	818	21,550	21,600	1,081	891	995
15,600	15,650	715	625	653	18,600	18,650	892	758	821	21,600	21,650	1,084	893	998
15,650	15,700	718	627	655	18,650	18,700	895	760	824	21,650	21,700	1,088	895	1,001
15,700	15,750	721	629	658	18,700	18,750	898	763	827	21,700	21,750	1,091	898	1,004
15,750	15,800	724	631	661	18,750	18,800	901	765	830	21,750	21,800	1,095	900	1,007
15,800	15,850	727	633	663	18,800	18,850	904	767	833	21,800	21,850	1,098	902	1,010
15,850	15,900	730	635	666	18,850	18,900	907	769	836	21,850	21,900	1,101	904	1,013
15,900	15,950	733	637	669	18,900	18,950	910	772	839	21,900	21,950	1,105	907	1,016
15,950	16,000	736	639	671	18,950	19,000	913	774	842	21,950	22,000	1,108	909	1,019
16,0	000	Your New	York Stat	e tax is:	19,	000	Your New	York Stat	e tax is:	22,	000	Your New	York Stat	e tax is:
16,000	16,050	738	641	674	19,000	19,050	915	776	844	22,000	22,050	1,112	911	1,021
16,050	16,100	741	643	676	19,050	19,100	918	778	847	22,050	22,100	1,115	914	1,024
16,100	16,150	744	646	679	19,100	19,150	921	781	850	22,100	22,150	1,119	917	1,027
16,150	16,200	747	648	682	19,150	19,200	924	783	853	22,150	22,200	1,122	919	1,030
16,200	16,250	750	650	684	19,200	19,250	927	785	856	22,200	22,250	1,125	922	1,033
16,250	16,300	753	652	687	19,250	19,300	930	787	859	22,250	22,300	1,129	924	1,036
16,300	16,350	756	655	690	19,300	19,350	933	790	862	22,300	22,350	1,132	927	1,039
16,350	16,400	759	657	692	19,350	19,400	936	792	865	22,350	22,400	1,136	930	1,042
16,400	16,450	762	659	695	19,400	19,450	939	794	868	22,400	22,450	1,139	932	1,045
16,450	16,500	765	661	697	19,450	19,500	942	796	871	22,450	22,500	1,143	935	1,048
16,500	16,550	768	664	700	19,500	19,550	945	799	874	22,500	22,550	1,146	938	1,051
16,550	16,600	771	666	703	19,550	19,600	948	801	877	22,550	22,600	1,149	940	1,054
16,600	16,650	774	668	705	19,600	19,650	951	803	880	22,600	22,650	1,153	943	1,057
16,650	16,700	777	670	708	19,650	19,700	954	805	883	22,650	22,700	1,156	945	1,060
16,700	16,750	780	673	711	19,700	19,750	957	808	886	22,700	22,750	1,160	948	1,063
16,750	16,800	783	675	713	19,750	19,800	960	810	889	22,750	22,800	1,163	951	1,066
16,900		786 789 792 795	677 679 682 684	716 718 721 724	19,850 19,900	19,850 19,900 19,950 20,000	963 966 969 972	812 814 817 819	892 895 898 901	22,850 22,900		1,167 1,170 1,173 1,177	953 956 959 961	1,069 1,072 1,075 1,078
17,	000	Your New	York Stat	e tax is:	20,	000	Your New	York Stat	e tax is:	23,	000	Your New	York Stat	e tax is:
17,000 17,050 17,100 17,150		797 800 803 806	686 688 691 693	726 729 732 735	20,000 20,050 20,100 20,150	20,100	975 978 982 985	821 823 826 828	903 906 909 912	23,000 23,050 23,100 23,150		1,180 1,184 1,187 1,190	964 966 969 972	1,080 1,083 1,086 1,089
17,200	17,250	809	695	738	20,200	20,250	988	830	915	23,200	23,250	1,194	974	1,092
17,250	17,300	812	697	741	20,250	20,300	992	832	918	23,250	23,300	1,197	977	1,095
17,300	17,350	815	700	744	20,300	20,350	995	835	921	23,300	23,350	1,201	980	1,098
17,350	17,400	818	702	747	20,350	20,400	999	837	924	23,350	23,400	1,204	982	1,101
17,400	17,450	821	704	750	20,400	20,450	1,002	839	927	23,400	23,450	1,208	985	1,104
17,450	17,500	824	706	753	20,450	20,500	1,006	841	930	23,450	23,500	1,211	987	1,107
17,500	17,550	827	709	756	20,500	20,550	1,009	844	933	23,500	23,550	1,214	990	1,110
17,550	17,600	830	711	759	20,550	20,600	1,012	846	936	23,550	23,600	1,218	993	1,113
17,600	17,650	833	713	762	20,600	20,650	1,016	848	939	23,600	23,650	1,221	995	1,116
17,650	17,700	836	715	765	20,650	20,700	1,019	850	942	23,650	23,700	1,225	998	1,119
17,700	17,750	839	718	768	20,700	20,750	1,023	853	945	23,700	23,750	1,228	1,001	1,122
17,750	17,800	842	720	771	20,750	20,800	1,026	855	948	23,750	23,800	1,232	1,003	1,125
17,800	17,850	845	722	774		20,850	1,030	857	951	23,800	23,850	1,235	1,006	1,128
17,850	17,900	848	724	777		20,900	1,033	859	954	23,850	23,900	1,238	1,008	1,131
17,900	17,950	851	727	780		20,950	1,036	862	957	23,900	23,950	1,242	1,011	1,134
17,950	18,000	854	729	783		21,000	1,040	864	960	23,950	24,000	1,245	1,014	1,137
* TL:														



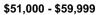
00	Ψ=-,σσι	J - \$32,999			2002	- INCW	TOTK Stat	C IAX IA	DIC	_				~
If line 3 (taxable income	е	And y	ou are -		If line 3 (taxable income	€	And y	ou are -		If line 3 (taxable income	•	And y	ou are -	
At least	But less than	Single or Married filing separately	Married filing jointly *	Head of a house- hold	At least	But less than	Single or Married filing separately	Married filing jointly *	Head of a house- hold	At least	But less than	Single or Married filing separately	Married filing jointly *	Head of a house- hold
24,	,000	Your New	York Stat	e tax is:	27,	000	Your New	/ York Stat	e tax is:	30,	000	Your New	York Stat	e tax is:
24,000 24,050 24,100 24,150	24,100 24,150	1,249 1,252 1,256 1,259	1,016 1,019 1,022 1,024	1,139 1,142 1,145 1,148	27,000 27,050 27,100 27,150	27,050 27,100 27,150 27,200	1,454 1,458 1,461 1,464	1,180 1,183 1,186 1,189	1,316 1,319 1,322 1,325	30,000 30,050 30,100 30,150	30,050 30,100 30,150 30,200	1,660 1,663 1,667 1,670	1,357 1,360 1,363 1,366	1,494 1,497 1,501 1,504
24,200 24,250 24,300 24,350	24,250 24,300 24,350 24,400	1,262 1,266 1,269 1,273	1,027 1,029 1,032 1,035	1,151 1,154 1,157 1,160	27,200 27,250 27,300 27,350	27,250 27,300 27,350 27,400	1,468 1,471 1,475 1,478	1,192 1,195 1,198 1,201	1,328 1,331 1,334 1,337	30,200 30,250 30,300 30,350	30,250 30,300 30,350 30,400	1,673 1,677 1,680 1,684	1,369 1,372 1,375 1,378	1,507 1,511 1,514 1,518
24,400 24,450 24,500 24,550	24,450 24,500 24,550 24,600	1,276 1,280 1,283 1,286	1,037 1,040 1,043 1,045	1,163 1,166 1,169 1,172	27,400 27,450 27,500 27,550	27,450 27,500 27,550 27,600	1,482 1,485 1,488 1,492	1,204 1,207 1,210 1,213	1,340 1,343 1,346 1,349	30,400 30,450 30,500 30,550	30,450 30,500 30,550 30,600	1,687 1,691 1,694 1,697	1,381 1,384 1,387 1,390	1,521 1,525 1,528 1,531
24,600 24,650 24,700 24,750	24,650 24,700 24,750 24,800	1,290 1,293 1,297 1,300	1,048 1,050 1,053 1,056	1,175 1,178 1,181 1,184	27,600 27,650 27,700 27,750	27,650 27,700 27,750 27,800	1,495 1,499 1,502 1,506	1,216 1,219 1,222 1,225	1,352 1,355 1,358 1,361	30,600 30,650 30,700 30,750	30,650 30,700 30,750 30,800	1,701 1,704 1,708 1,711	1,393 1,396 1,399 1,402	1,535 1,538 1,542 1,545
24,800 24,850 24,900 24,950	24,900	1,304 1,307 1,310 1,314	1,058 1,061 1,064 1,066	1,187 1,190 1,193 1,196	27,800 27,850 27,900 27,950	27,850 27,900 27,950 28,000	1,509 1,512 1,516 1,519	1,228 1,231 1,234 1,237	1,364 1,367 1,370 1,373	30,800 30,850 30,900 30,950	30,850 30,900 30,950 31,000	1,715 1,718 1,721 1,725	1,405 1,408 1,411 1,414	1,549 1,552 1,555 1,559
25,	,000	Your New	York Stat	e tax is:	28,	000	Your New	/ York Stat	e tax is:	31,	000	Your New	York Stat	e tax is:
25,000 25,050 25,100 25,150	25,100 25,150	1,317 1,321 1,324 1,327	1,069 1,071 1,074 1,077	1,198 1,201 1,204 1,207	28,000 28,050 28,100 28,150	28,050 28,100 28,150 28,200	1,523 1,526 1,530 1,533	1,239 1,242 1,245 1,248	1,375 1,378 1,381 1,384	31,000 31,050 31,100 31,150	31,050 31,100 31,150 31,200	1,728 1,732 1,735 1,738	1,416 1,419 1,422 1,425	1,562 1,566 1,569 1,572
25,200 25,250 25,300 25,350	25,250 25,300 25,350 25,400	1,331 1,334 1,338 1,341	1,079 1,082 1,085 1,087	1,210 1,213 1,216 1,219	28,200 28,250 28,300 28,350	28,250 28,300 28,350 28,400	1,536 1,540 1,543 1,547	1,251 1,254 1,257 1,260	1,387 1,390 1,393 1,396	31,200 31,250 31,300 31,350	31,250 31,300 31,350 31,400	1,742 1,745 1,749 1,752	1,428 1,431 1,434 1,437	1,576 1,579 1,583 1,586
25,400 25,450 25,500 25,550		1,345 1,348 1,351 1,355	1,090 1,092 1,095 1,098	1,222 1,225 1,228 1,231	28,400 28,450 28,500 28,550	28,450 28,500 28,550 28,600	1,550 1,554 1,557 1,560	1,263 1,266 1,269 1,272	1,399 1,402 1,405 1,408	31,400 31,450 31,500 31,550	31,450 31,500 31,550 31,600	1,756 1,759 1,762 1,766	1,440 1,443 1,446 1,449	1,590 1,593 1,596 1,600
25,600 25,650 25,700 25,750	25,650 25,700 25,750 25,800	1,358 1,362 1,365 1,369	1,100 1,103 1,106 1,108	1,234 1,237 1,240 1,243	28,600 28,650 28,700 28,750	28,650 28,700 28,750 28,800	1,564 1,567 1,571 1,574	1,275 1,278 1,281 1,284	1,411 1,414 1,417 1,420	31,600 31,650 31,700 31,750	31,650 31,700 31,750 31,800	1,769 1,773 1,776 1,780	1,452 1,455 1,458 1,461	1,603 1,607 1,610 1,614
25,800 25,850 25,900 25,950	25,900 25,950	1,372 1,375 1,379 1,382	1,111 1,113 1,116 1,119	1,246 1,249 1,252 1,255	28,800 28,850 28,900 28,950		1,578 1,581 1,584 1,588	1,287 1,290 1,293 1,296	1,423 1,426 1,429 1,432	31,800 31,850 31,900 31,950	31,850 31,900 31,950 32,000	1,783 1,786 1,790 1,793	1,464 1,467 1,470 1,473	1,617 1,620 1,624 1,627
26,	,000	Your New	York Stat	e tax is:	29,	000	Your New	York Stat	e tax is:	32,	000	Your New	York Stat	e tax is:
26,000 26,050 26,100 26,150	26,100 26,150	1,386 1,389 1,393 1,396	1,121 1,124 1,127 1,130	1,257 1,260 1,263 1,266	29,000 29,050 29,100 29,150	29,050 29,100 29,150 29,200	1,591 1,595 1,598 1,601	1,298 1,301 1,304 1,307	1,434 1,437 1,440 1,443	32,000 32,050 32,100 32,150	32,050 32,100 32,150 32,200	1,797 1,800 1,804 1,807	1,475 1,478 1,481 1,484	1,631 1,634 1,638 1,641
26,200 26,250 26,300 26,350	26,300 26,350	1,399 1,403 1,406 1,410	1,133 1,136 1,139 1,142	1,269 1,272 1,275 1,278	29,200 29,250 29,300 29,350	29,250 29,300 29,350 29,400	1,605 1,608 1,612 1,615	1,310 1,313 1,316 1,319	1,446 1,449 1,452 1,455	32,200 32,250 32,300 32,350	32,250 32,300 32,350 32,400	1,810 1,814 1,817 1,821	1,487 1,490 1,493 1,496	1,644 1,648 1,651 1,655
26,400 26,450 26,500 26,550	26,450 26,500 26,550 26,600	1,413 1,417 1,420 1,423	1,145 1,148 1,151 1,154	1,281 1,284 1,287 1,290	29,400 29,450 29,500 29,550	29,450 29,500 29,550 29,600	1,619 1,622 1,625 1,629	1,322 1,325 1,328 1,331	1,458 1,461 1,464 1,467	32,400 32,450 32,500 32,550	32,450 32,500 32,550 32,600	1,824 1,828 1,831 1,834	1,499 1,502 1,505 1,508	1,658 1,662 1,665 1,668
26,600 26,650 26,700 26,750	26,650 26,700 26,750 26,800	1,427 1,430 1,434 1,437	1,157 1,160 1,163 1,166	1,293 1,296 1,299 1,302	29,600 29,650 29,700 29,750	29,650 29,700 29,750 29,800	1,632 1,636 1,639 1,643	1,334 1,337 1,340 1,343	1,470 1,473 1,476 1,479	32,600 32,650 32,700 32,750	32,650 32,700 32,750 32,800	1,838 1,841 1,845 1,848	1,511 1,514 1,517 1,520	1,672 1,675 1,679 1,682
26,800 26,850 26,900 26,950	26,850 26,900 26,950 27,000	1,441 1,444 1,447 1,451	1,169 1,172 1,175 1,178	1,305 1,308 1,311 1,314	29,800 29,850 29,900 29,950		1,646 1,649 1,653 1,656	1,346 1,349 1,352 1,355	1,482 1,485 1,488 1,491	32,800 32,850 32,900 32,950	32,850 32,900 32,950 33,000	1,852 1,855 1,858 1,862	1,523 1,526 1,529 1,532	1,686 1,689 1,692 1,696



┫.					2002	. INEW	TOIK Stat	e lax la	DIE			\$33,000 - \$	41,999	69
If line 3 (taxable income	е	And y	ou are -		If line 3 (taxable income	•	And y	ou are -		If line 3 (taxable income	9	And y	ou are -	
At least	But less than	Single or Married filing separately	Married filing jointly *	Head of a house- hold	At least	But less than	Single or Married filing separately	Married filing jointly *	Head of a house- hold	At least	But less than	Single or Married filing separately	Married filing jointly *	Head of a house- hold
33,	,000	Your New	York Stat	e tax is:	36,	000	Your New	York Stat	e tax is:	39,	000	Your New	York Stat	e tax is:
33,000	33,050	1,865	1,534	1,699	36,000	36,050	2,071	1,711	1,905	39,000	39,050	2,276	1,888	2,110
33,050	33,100	1,869	1,537	1,703	36,050	36,100	2,074	1,714	1,908	39,050	39,100	2,280	1,891	2,114
33,100	33,150	1,872	1,540	1,706	36,100	36,150	2,078	1,717	1,912	39,100	39,150	2,283	1,894	2,117
33,150	33,200	1,875	1,543	1,709	36,150	36,200	2,081	1,720	1,915	39,150	39,200	2,286	1,897	2,120
33,200	33,250	1,879	1,546	1,713	36,200	36,250	2,084	1,723	1,918	39,200	39,250	2,290	1,900	2,124
33,250	33,300	1,882	1,549	1,716	36,250	36,300	2,088	1,726	1,922	39,250	39,300	2,293	1,903	2,127
33,300	33,350	1,886	1,552	1,720	36,300	36,350	2,091	1,729	1,925	39,300	39,350	2,297	1,906	2,131
33,350	33,400	1,889	1,555	1,723	36,350	36,400	2,095	1,732	1,929	39,350	39,400	2,300	1,909	2,134
33,400	33,450	1,893	1,558	1,727	36,400	36,450	2,098	1,735	1,932	39,400	39,450	2,304	1,912	2,138
33,450	33,500	1,896	1,561	1,730	36,450	36,500	2,102	1,738	1,936	39,450	39,500	2,307	1,915	2,141
33,500	33,550	1,899	1,564	1,733	36,500	36,550	2,105	1,741	1,939	39,500	39,550	2,310	1,918	2,144
33,550	33,600	1,903	1,567	1,737	36,550	36,600	2,108	1,744	1,942	39,550	39,600	2,314	1,921	2,148
33,600	33,650	1,906	1,570	1,740	36,600	36,650	2,112	1,747	1,946	39,600	39,650	2,317	1,924	2,151
33,650	33,700	1,910	1,573	1,744	36,650	36,700	2,115	1,750	1,949	39,650	39,700	2,321	1,927	2,155
33,700	33,750	1,913	1,576	1,747	36,700	36,750	2,119	1,753	1,953	39,700	39,750	2,324	1,930	2,158
33,750	33,800	1,917	1,579	1,751	36,750	36,800	2,122	1,756	1,956	39,750	39,800	2,328	1,933	2,162
33,800	33,850	1,920	1,582	1,754	36,800	36,850	2,126	1,759	1,960	39,800	39,850	2,331	1,936	2,165
33,850	33,900	1,923	1,585	1,757	36,850	36,900	2,129	1,762	1,963	39,850	39,900	2,334	1,939	2,168
33,900	33,950	1,927	1,588	1,761	36,900	36,950	2,132	1,765	1,966	39,900	39,950	2,338	1,942	2,172
33,950	34,000	1,930	1,591	1,764	36,950	37,000	2,136	1,768	1,970	39,950	40,000	2,341	1,945	2,175
34,	,000	Your New	York Stat	e tax is:	37,	000	Your New	York Stat	e tax is:	40,	000	Your New	York Stat	e tax is:
34,000	34,050	1,934	1,593	1,768	37,000	37,050	2,139	1,770	1,973	40,000	40,050	2,345	1,948	2,179
34,050	34,100	1,937	1,596	1,771	37,050	37,100	2,143	1,773	1,977	40,050	40,100	2,348	1,951	2,182
34,100	34,150	1,941	1,599	1,775	37,100	37,150	2,146	1,776	1,980	40,100	40,150	2,352	1,955	2,186
34,150	34,200	1,944	1,602	1,778	37,150	37,200	2,149	1,779	1,983	40,150	40,200	2,355	1,958	2,189
34,200	34,250	1,947	1,605	1,781	37,200	37,250	2,153	1,782	1,987	40,200	40,250	2,358	1,961	2,192
34,250	34,300	1,951	1,608	1,785	37,250	37,300	2,156	1,785	1,990	40,250	40,300	2,362	1,965	2,196
34,300	34,350	1,954	1,611	1,788	37,300	37,350	2,160	1,788	1,994	40,300	40,350	2,365	1,968	2,199
34,350	34,400	1,958	1,614	1,792	37,350	37,400	2,163	1,791	1,997	40,350	40,400	2,369	1,972	2,203
34,400	34,450	1,961	1,617	1,795	37,400	37,450	2,167	1,794	2,001	40,400	40,450	2,372	1,975	2,206
34,450	34,500	1,965	1,620	1,799	37,450	37,500	2,170	1,797	2,004	40,450	40,500	2,376	1,979	2,210
34,500	34,550	1,968	1,623	1,802	37,500	37,550	2,173	1,800	2,007	40,500	40,550	2,379	1,982	2,213
34,550	34,600	1,971	1,626	1,805	37,550	37,600	2,177	1,803	2,011	40,550	40,600	2,382	1,985	2,216
34,600	34,650	1,975	1,629	1,809	37,600	37,650	2,180	1,806	2,014	40,600	40,650	2,386	1,989	2,220
34,650	34,700	1,978	1,632	1,812	37,650	37,700	2,184	1,809	2,018	40,650	40,700	2,389	1,992	2,223
34,700	34,750	1,982	1,635	1,816	37,700	37,750	2,187	1,812	2,021	40,700	40,750	2,393	1,996	2,227
34,750	34,800	1,985	1,638	1,819	37,750	37,800	2,191	1,815	2,025	40,750	40,800	2,396	1,999	2,230
34,800 34,850 34,900 34,950	34,900 34,950	1,989 1,992 1,995 1,999	1,641 1,644 1,647 1,650	1,823 1,826 1,829 1,833	37,800 37,850 37,900 37,950	37,850 37,900 37,950 38,000	2,194 2,197 2,201 2,204	1,818 1,821 1,824 1,827	2,028 2,031 2,035 2,038	40,800 40,850 40,900 40,950	40,850 40,900 40,950 41,000	2,400 2,403 2,406 2,410	2,003 2,006 2,009 2,013	2,234 2,237 2,240 2,244
35,	,000	Your New	York Stat	e tax is:	38,	000	Your New	York Stat	e tax is:	41,	000	Your New	York Stat	e tax is:
35,000	35,050	2,002	1,652	1,836	38,000	38,050	2,208	1,829	2,042	41,000	41,050	2,413	2,016	2,247
35,050	35,100	2,006	1,655	1,840	38,050	38,100	2,211	1,832	2,045	41,050	41,100	2,417	2,020	2,251
35,100	35,150	2,009	1,658	1,843	38,100	38,150	2,215	1,835	2,049	41,100	41,150	2,420	2,023	2,254
35,150	35,200	2,012	1,661	1,846	38,150	38,200	2,218	1,838	2,052	41,150	41,200	2,423	2,026	2,257
35,200	35,250	2,016	1,664	1,850	38,200	38,250	2,221	1,841	2,055	41,200	41,250	2,427	2,030	2,261
35,250	35,300	2,019	1,667	1,853	38,250	38,300	2,225	1,844	2,059	41,250	41,300	2,430	2,033	2,264
35,300	35,350	2,023	1,670	1,857	38,300	38,350	2,228	1,847	2,062	41,300	41,350	2,434	2,037	2,268
35,350	35,400	2,026	1,673	1,860	38,350	38,400	2,232	1,850	2,066	41,350	41,400	2,437	2,040	2,271
35,400	35,450	2,030	1,676	1,864	38,400	38,450	2,235	1,853	2,069	41,400	41,450	2,441	2,044	2,275
35,450	35,500	2,033	1,679	1,867	38,450	38,500	2,239	1,856	2,073	41,450	41,500	2,444	2,047	2,278
35,500	35,550	2,036	1,682	1,870	38,500	38,550	2,242	1,859	2,076	41,500	41,550	2,447	2,050	2,281
35,550	35,600	2,040	1,685	1,874	38,550	38,600	2,245	1,862	2,079	41,550	41,600	2,451	2,054	2,285
35,600	35,650	2,043	1,688	1,877	38,600	38,650	2,249	1,865	2,083	41,600	41,650	2,454	2,057	2,288
35,650	35,700	2,047	1,691	1,881	38,650	38,700	2,252	1,868	2,086	41,650	41,700	2,458	2,061	2,292
35,700	35,750	2,050	1,694	1,884	38,700	38,750	2,256	1,871	2,090	41,700	41,750	2,461	2,064	2,295
35,750	35,800	2,054	1,697	1,888	38,750	38,800	2,259	1,874	2,093	41,750	41,800	2,465	2,068	2,299
35,800	35,850	2,057	1,700	1,891	38,800	38,850	2,263	1,877	2,097	41,800	41,850	2,468	2,071	2,302
35,850	35,900	2,060	1,703	1,894	38,850	38,900	2,266	1,880	2,100	41,850	41,900	2,471	2,074	2,305
35,900	35,950	2,064	1,706	1,898	38,900	38,950	2,269	1,883	2,103	41,900	41,950	2,475	2,078	2,309
35,950	36,000	2,067	1,709	1,901	38,950	39,000	2,273	1,886	2,107	41,950	42,000	2,478	2,081	2,312
* TL:-					•	, ,								



70	Ψ-12,000) - \$50,999			2002	. INCW	York Stat	е тах та	DIE				,	
If line 3 (taxable income	e	And y	ou are -		If line 3 (taxable income	•	And y	ou are -		If line 37 (taxable income)		And y	ou are -	
At least	But less than	Single or Married filing separately	Married filing jointly *	Head of a house- hold	At least	But less than	Single or Married filing separately	Married filing jointly *	Head of a house- hold	At least	But less than	Single or Married filing separately	Married filing jointly *	Head of a house- hold
42,	000	Your New	York Stat	e tax is:	45,	000	Your New	York Stat	e tax is:	48,0	000	Your New	York Stat	e tax is:
42,000 42,050 42,100 42,150	42,050 42,100 42,150 42,200	2,482 2,485 2,489 2,492	2,085 2,088 2,092 2,095	2,316 2,319 2,323 2,326	45,000 45,050 45,100 45,150	45,050 45,100 45,150 45,200	2,687 2,691 2,694 2,697	2,290 2,294 2,297 2,300	2,521 2,525 2,528 2,531	48,050 48,100	48,050 48,100 48,150 48,200	2,893 2,896 2,900 2,903	2,496 2,499 2,503 2,506	2,727 2,730 2,734 2,737
42,200 42,250 42,300 42,350	42,250 42,300 42,350 42,400	2,495 2,499 2,502 2,506	2,098 2,102 2,105 2,109	2,329 2,333 2,336 2,340	45,200 45,250 45,300 45,350	45,250 45,300 45,350 45,400	2,701 2,704 2,708 2,711	2,304 2,307 2,311 2,314	2,535 2,538 2,542 2,545	48,250 48,300	48,250 48,300 48,350 48,400	2,906 2,910 2,913 2,917	2,509 2,513 2,516 2,520	2,740 2,744 2,747 2,751
42,400 42,450 42,500 42,550	42,450 42,500 42,550 42,600	2,509 2,513 2,516 2,519	2,112 2,116 2,119 2,122	2,343 2,347 2,350 2,353	45,400 45,450 45,500 45,550	45,450 45,500 45,550 45,600	2,715 2,718 2,721 2,725	2,318 2,321 2,324 2,328	2,549 2,552 2,555 2,559	48,450 48,500	48,450 48,500 48,550 48,600	2,920 2,924 2,927 2,930	2,523 2,527 2,530 2,533	2,754 2,758 2,761 2,764
42,600 42,650 42,700 42,750	42,650 42,700 42,750 42,800	2,523 2,526 2,530 2,533	2,126 2,129 2,133 2,136	2,357 2,360 2,364 2,367	45,600 45,650 45,700 45,750	45,650 45,700 45,750 45,800	2,728 2,732 2,735 2,739	2,331 2,335 2,338 2,342	2,562 2,566 2,569 2,573	48,700	48,650 48,700 48,750 48,800	2,934 2,937 2,941 2,944	2,537 2,540 2,544 2,547	2,768 2,771 2,775 2,778
42,800 42,850 42,900 42,950	42,850 42,900 42,950 43,000	2,537 2,540 2,543 2,547	2,140 2,143 2,146 2,150	2,371 2,374 2,377 2,381	45,800 45,850 45,900 45,950	45,850 45,900 45,950 46,000	2,742 2,745 2,749 2,752	2,345 2,348 2,352 2,355	2,576 2,579 2,583 2,586	48,900	48,850 48,900 48,950 49,000	2,948 2,951 2,954 2,958	2,551 2,554 2,557 2,561	2,782 2,785 2,788 2,792
43,	000	Your New	York Stat	e tax is:	46,	000	Your New	York Stat	e tax is:	49,0	000	Your New	York Stat	e tax is:
43,000 43,050 43,100 43,150	43,050 43,100 43,150 43,200	2,550 2,554 2,557 2,560	2,153 2,157 2,160 2,163	2,384 2,388 2,391 2,394	46,000 46,050 46,100 46,150	46,050 46,100 46,150 46,200	2,756 2,759 2,763 2,766	2,359 2,362 2,366 2,369	2,590 2,593 2,597 2,600	49,050 49,100	49,050 49,100 49,150 49,200	2,961 2,965 2,968 2,971	2,564 2,568 2,571 2,574	2,795 2,799 2,802 2,805
43,200 43,250 43,300 43,350	43,250 43,300 43,350 43,400	2,564 2,567 2,571 2,574	2,167 2,170 2,174 2,177	2,398 2,401 2,405 2,408	46,200 46,250 46,300 46,350	46,250 46,300 46,350 46,400	2,769 2,773 2,776 2,780	2,372 2,376 2,379 2,383	2,603 2,607 2,610 2,614	49,250 49,300	49,250 49,300 49,350 49,400	2,975 2,978 2,982 2,985	2,578 2,581 2,585 2,588	2,809 2,812 2,816 2,819
43,400 43,450 43,500 43,550	43,450 43,500 43,550 43,600	2,578 2,581 2,584 2,588	2,181 2,184 2,187 2,191	2,412 2,415 2,418 2,422	46,400 46,450 46,500 46,550	46,450 46,500 46,550 46,600	2,783 2,787 2,790 2,793	2,386 2,390 2,393 2,396	2,617 2,621 2,624 2,627	49,500	49,450 49,500 49,550 49,600	2,989 2,992 2,995 2,999	2,592 2,595 2,598 2,602	2,823 2,826 2,829 2,833
43,600 43,650 43,700 43,750	43,650 43,700 43,750 43,800	2,591 2,595 2,598 2,602	2,194 2,198 2,201 2,205	2,425 2,429 2,432 2,436	46,600 46,650 46,700 46,750	46,650 46,700 46,750 46,800	2,797 2,800 2,804 2,807	2,400 2,403 2,407 2,410	2,631 2,634 2,638 2,641	49,600 49,650 49,700 49,750	49,650 49,700 49,750 49,800	3,002 3,006 3,009 3,013	2,605 2,609 2,612 2,616	2,836 2,840 2,843 2,847
43,800 43,850 43,900 43,950	43,850 43,900 43,950 44,000	2,605 2,608 2,612 2,615	2,208 2,211 2,215 2,218	2,439 2,442 2,446 2,449	46,800 46,850 46,900 46,950	46,850 46,900 46,950 47,000	2,811 2,814 2,817 2,821	2,414 2,417 2,420 2,424	2,645 2,648 2,651 2,655	49,850 49,900	49,850 49,900 49,950 50,000	3,016 3,019 3,023 3,026	2,619 2,622 2,626 2,629	2,850 2,853 2,857 2,860
44,	000	Your New	York Stat	e tax is:	47,	000	Your New	York Stat	e tax is:	50,0	000	Your New	York Stat	e tax is:
44,000 44,050 44,100 44,150	44,050 44,100 44,150 44,200	2,619 2,622 2,626 2,629	2,222 2,225 2,229 2,232	2,453 2,456 2,460 2,463	47,000 47,050 47,100 47,150	47,050 47,100 47,150 47,200	2,824 2,828 2,831 2,834	2,427 2,431 2,434 2,437	2,658 2,662 2,665 2,668	50,050 50,100	50,050 50,100 50,150 50,200	3,030 3,033 3,037 3,040	2,633 2,636 2,640 2,643	2,864 2,867 2,871 2,874
44,200 44,250 44,300 44,350	44,250 44,300 44,350 44,400	2,632 2,636 2,639 2,643	2,235 2,239 2,242 2,246	2,466 2,470 2,473 2,477	47,200 47,250 47,300 47,350	47,250 47,300 47,350 47,400	2,838 2,841 2,845 2,848	2,441 2,444 2,448 2,451	2,672 2,675 2,679 2,682	50,250	50,250 50,300 50,350 50,400	3,043 3,047 3,050 3,054	2,646 2,650 2,653 2,657	2,877 2,881 2,884 2,888
44,400 44,450 44,500 44,550	44,450 44,500 44,550 44,600	2,646 2,650 2,653 2,656	2,249 2,253 2,256 2,259	2,480 2,484 2,487 2,490	47,400 47,450 47,500 47,550	47,450 47,500 47,550 47,600	2,852 2,855 2,858 2,862	2,455 2,458 2,461 2,465	2,686 2,689 2,692 2,696	50,400	50,450 50,500 50,550 50,600	3,057 3,061 3,064 3,067	2,660 2,664 2,667 2,670	2,891 2,895 2,898 2,901
44,600 44,650 44,700 44,750	44,650 44,700 44,750 44,800	2,660 2,663 2,667 2,670	2,263 2,266 2,270 2,273	2,494 2,497 2,501 2,504	47,600 47,650 47,700 47,750	47,650 47,700 47,750 47,800	2,865 2,869 2,872 2,876	2,468 2,472 2,475 2,479	2,699 2,703 2,706 2,710	50,600 50,650 50,700 50,750	50,650 50,700 50,750 50,800	3,071 3,074 3,078 3,081	2,674 2,677 2,681 2,684	2,905 2,908 2,912 2,915
44,800 44,850 44,900	44,850 44,900 44,950 45,000	2,674 2,677 2,680 2,684	2,277 2,280 2,283 2,287	2,508 2,511 2,514 2,518	47,800 47,850 47,900	47,850 47,900	2,879 2,882 2,886 2,889	2,482 2,485 2,489 2,492	2,713 2,716 2,720 2,723	50,800 50,850 50,900	50,850 50,900 50,950 51,000	3,085 3,088 3,091 3,095	2,688 2,691 2,694 2,698	2,919 2,922 2,925 2,929



~					2002	. IACAA	TOTK Stat	e iax ia	DIC			\$51,000 - \$	959,999	71
If line 3 (taxable income	е	And y	ou are -		If line 3 (taxable income	•	And y	ou are -		If line 3 (taxable income	•	And y	ou are -	
At least	But less than	Single or Married filing separately	Married filing jointly *	Head of a house- hold	At least	But less than	Single or Married filing separately	Married filing jointly *	Head of a house- hold	At least	But less than	Single or Married filing separately	Married filing jointly *	Head of a house- hold
51,	,000	Your New	York Stat	e tax is:	54,	000	Your New	York Stat	e tax is:	57,	000	Your New	York Stat	e tax is:
51,000	51,050	3,098	2,701	2,932	54,000	54,050	3,304	2,907	3,138	57,000	57,050	3,509	3,112	3,343
51,050	51,100	3,102	2,705	2,936	54,050	54,100	3,307	2,910	3,141	57,050	57,100	3,513	3,116	3,347
51,100	51,150	3,105	2,708	2,939	54,100	54,150	3,311	2,914	3,145	57,100	57,150	3,516	3,119	3,350
51,150	51,200	3,108	2,711	2,942	54,150	54,200	3,314	2,917	3,148	57,150	57,200	3,519	3,122	3,353
51,200	51,250	3,112	2,715	2,946	54,200	54,250	3,317	2,920	3,151	57,200	57,250	3,523	3,126	3,357
51,250	51,300	3,115	2,718	2,949	54,250	54,300	3,321	2,924	3,155	57,250	57,300	3,526	3,129	3,360
51,300	51,350	3,119	2,722	2,953	54,300	54,350	3,324	2,927	3,158	57,300	57,350	3,530	3,133	3,364
51,350	51,400	3,122	2,725	2,956	54,350	54,400	3,328	2,931	3,162	57,350	57,400	3,533	3,136	3,367
51,400	51,450	3,126	2,729	2,960	54,400	54,450	3,331	2,934	3,165	57,400	57,450	3,537	3,140	3,371
51,450	51,500	3,129	2,732	2,963	54,450	54,500	3,335	2,938	3,169	57,450	57,500	3,540	3,143	3,374
51,500	51,550	3,132	2,735	2,966	54,500	54,550	3,338	2,941	3,172	57,500	57,550	3,543	3,146	3,377
51,550	51,600	3,136	2,739	2,970	54,550	54,600	3,341	2,944	3,175	57,550	57,600	3,547	3,150	3,381
51,600	51,650	3,139	2,742	2,973	54,600	54,650	3,345	2,948	3,179	57,600	57,650	3,550	3,153	3,384
51,650	51,700	3,143	2,746	2,977	54,650	54,700	3,348	2,951	3,182	57,650	57,700	3,554	3,157	3,388
51,700	51,750	3,146	2,749	2,980	54,700	54,750	3,352	2,955	3,186	57,700	57,750	3,557	3,160	3,391
51,750	51,800	3,150	2,753	2,984	54,750	54,800	3,355	2,958	3,189	57,750	57,800	3,561	3,164	3,395
51,800	51,850	3,153	2,756	2,987	54,800	54,850	3,359	2,962	3,193	57,800	57,850	3,564	3,167	3,398
51,850	51,900	3,156	2,759	2,990	54,850	54,900	3,362	2,965	3,196	57,850	57,900	3,567	3,170	3,401
51,900	51,950	3,160	2,763	2,994	54,900	54,950	3,365	2,968	3,199	57,900	57,950	3,571	3,174	3,405
51,950	52,000	3,163	2,766	2,997	54,950	55,000	3,369	2,972	3,203	57,950	58,000	3,574	3,177	3,408
52,	,000	Your New	York Stat	e tax is:	55	,000	Your New	York Stat	e tax is:	58,	000	Your New	York Stat	e tax is:
52,000	52,050	3,167	2,770	3,001	55,000	55,050	3,372	2,975	3,206	58,000	58,050	3,578	3,181	3,412
52,050	52,100	3,170	2,773	3,004	55,050	55,100	3,376	2,979	3,210	58,050	58,100	3,581	3,184	3,415
52,100	52,150	3,174	2,777	3,008	55,100	55,150	3,379	2,982	3,213	58,100	58,150	3,585	3,188	3,419
52,150	52,200	3,177	2,780	3,011	55,150	55,200	3,382	2,985	3,216	58,150	58,200	3,588	3,191	3,422
52,200	52,250	3,180	2,783	3,014	55,200	55,250	3,386	2,989	3,220	58,200	58,250	3,591	3,194	3,425
52,250	52,300	3,184	2,787	3,018	55,250	55,300	3,389	2,992	3,223	58,250	58,300	3,595	3,198	3,429
52,300	52,350	3,187	2,790	3,021	55,300	55,350	3,393	2,996	3,227	58,300	58,350	3,598	3,201	3,432
52,350	52,400	3,191	2,794	3,025	55,350	55,400	3,396	2,999	3,230	58,350	58,400	3,602	3,205	3,436
52,400	52,450	3,194	2,797	3,028	55,400	55,450	3,400	3,003	3,234	58,400	58,450	3,605	3,208	3,439
52,450	52,500	3,198	2,801	3,032	55,450	55,500	3,403	3,006	3,237	58,450	58,500	3,609	3,212	3,443
52,500	52,550	3,201	2,804	3,035	55,500	55,550	3,406	3,009	3,240	58,500	58,550	3,612	3,215	3,446
52,550	52,600	3,204	2,807	3,038	55,550	55,600	3,410	3,013	3,244	58,550	58,600	3,615	3,218	3,449
52,600	52,650	3,208	2,811	3,042	55,600	55,650	3,413	3,016	3,247	58,600	58,650	3,619	3,222	3,453
52,650	52,700	3,211	2,814	3,045	55,650	55,700	3,417	3,020	3,251	58,650	58,700	3,622	3,225	3,456
52,700	52,750	3,215	2,818	3,049	55,700	55,750	3,420	3,023	3,254	58,700	58,750	3,626	3,229	3,460
52,750	52,800	3,218	2,821	3,052	55,750	55,800	3,424	3,027	3,258	58,750	58,800	3,629	3,232	3,463
52,800 52,850 52,900 52,950	52,900 52,950	3,222 3,225 3,228 3,232	2,825 2,828 2,831 2,835	3,056 3,059 3,062 3,066	55,800 55,850 55,900 55,950	55,850 55,900 55,950 56,000	3,427 3,430 3,434 3,437	3,030 3,033 3,037 3,040	3,261 3,264 3,268 3,271	58,800 58,850 58,900 58,950	58,850 58,900 58,950 59,000	3,633 3,636 3,639 3,643	3,236 3,239 3,242 3,246	3,467 3,470 3,473 3,477
53,	,000	Your New	York Stat	e tax is:	56,	000	Your New	York Stat	e tax is:	59,	000	Your New	York Stat	e tax is:
53,000		3,235	2,838	3,069	56,000	56,050	3,441	3,044	3,275	59,000	59,050	3,646	3,249	3,480
53,050		3,239	2,842	3,073	56,050	56,100	3,444	3,047	3,278	59,050	59,100	3,650	3,253	3,484
53,100		3,242	2,845	3,076	56,100	56,150	3,448	3,051	3,282	59,100	59,150	3,653	3,256	3,487
53,150		3,245	2,848	3,079	56,150	56,200	3,451	3,054	3,285	59,150	59,200	3,656	3,259	3,490
53,200	53,350	3,249	2,852	3,083	56,200	56,250	3,454	3,057	3,288	59,200	59,250	3,660	3,263	3,494
53,250		3,252	2,855	3,086	56,250	56,300	3,458	3,061	3,292	59,250	59,300	3,663	3,266	3,497
53,300		3,256	2,859	3,090	56,300	56,350	3,461	3,064	3,295	59,300	59,350	3,667	3,270	3,501
53,350		3,259	2,862	3,093	56,350	56,400	3,465	3,068	3,299	59,350	59,400	3,670	3,273	3,504
53,400	53,450	3,263	2,866	3,097	56,400	56,450	3,468	3,071	3,302	59,400	59,450	3,674	3,277	3,508
53,450	53,500	3,266	2,869	3,100	56,450	56,500	3,472	3,075	3,306	59,450	59,500	3,677	3,280	3,511
53,500	53,550	3,269	2,872	3,103	56,500	56,550	3,475	3,078	3,309	59,500	59,550	3,680	3,283	3,514
53,550	53,600	3,273	2,876	3,107	56,550	56,600	3,478	3,081	3,312	59,550	59,600	3,684	3,287	3,518
53,600	53,650	3,276	2,879	3,110	56,600	56,650	3,482	3,085	3,316	59,600	59,650	3,687	3,290	3,521
53,650	53,700	3,280	2,883	3,114	56,650	56,700	3,485	3,088	3,319	59,650	59,700	3,691	3,294	3,525
53,700	53,750	3,283	2,886	3,117	56,700	56,750	3,489	3,092	3,323	59,700	59,750	3,694	3,297	3,528
53,750	53,800	3,287	2,890	3,121	56,750	56,800	3,492	3,095	3,326	59,750	59,800	3,698	3,301	3,532
53,800	53,850	3,290	2,893	3,124	56,800	56,850	3,496	3,099	3,330	59,800	59,850	3,701	3,304	3,535
53,850	53,900	3,293	2,896	3,127	56,850	56,900	3,499	3,102	3,333	59,850	59,900	3,704	3,307	3,538
53,900	53,950	3,297	2,900	3,131	56,900	56,950	3,502	3,105	3,336	59,900	59,950	3,708	3,311	3,542
53,950	54,000	3,300	2,903	3,134	56,950	57,000	3,506	3,109	3,340	59,950	60,000	3,711	3,314	3,545



12	, .	00 +			2002	- 11011	TORK Stat	o iux iu						—
If line 3 (taxable income	е	And y	ou are -		If line 3 (taxable income	е	And y	ou are -		If line 3 (taxable income	•	And y	ou are -	
At least	But less than	Single or Married filing separately	Married filing jointly *	Head of a house- hold	At least	But less than	Single or Married filing separately	Married filing jointly *	Head of a house- hold	At least	But less than	Single or Married filing separately	Married filing jointly *	Head of a house- hold
60,	000	Your New	York Stat	e tax is:	62,	000	Your New	/ York Stat	e tax is:	64,	000	Your Nev	v York Stat	e tax is:
60,000 60,050 60,100 60,150	60,050 60,100 60,150 60,200	3,715 3,718 3,722 3,725	3,318 3,321 3,325 3,328	3,549 3,552 3,556 3,559	62,000 62,050 62,100 62,150	62,050 62,100 62,150 62,200	3,852 3,855 3,859 3,862	3,455 3,458 3,462 3,465	3,686 3,689 3,693 3,696	64,000 64,050 64,100 64,150	64,050 64,100 64,150 64,200	3,989 3,992 3,996 3,999	3,592 3,595 3,599 3,602	3,823 3,826 3,830 3,833
60,200 60,250 60,300 60,350	60,250 60,300 60,350 60,400	3,728 3,732 3,735 3,739	3,331 3,335 3,338 3,342	3,562 3,566 3,569 3,573	62,200 62,250 62,300 62,350	62,250 62,300 62,350 62,400	3,865 3,869 3,872 3,876	3,468 3,472 3,475 3,479	3,699 3,703 3,706 3,710	64,200 64,250 64,300 64,350	64,250 64,300 64,350 64,400	4,002 4,006 4,009 4,013	3,605 3,609 3,612 3,616	3,836 3,840 3,843 3,847
60,400 60,450 60,500 60,550	60,450 60,500 60,550 60,600	3,742 3,746 3,749 3,752	3,345 3,349 3,352 3,355	3,576 3,580 3,583 3,586	62,400 62,450 62,500 62,550	62,450 62,500 62,550 62,600	3,879 3,883 3,886 3,889	3,482 3,486 3,489 3,492	3,713 3,717 3,720 3,723	64,400 64,450 64,500 64,550	64,450 64,500 64,550 64,600	4,016 4,020 4,023 4,026	3,619 3,623 3,626 3,629	3,850 3,854 3,857 3,860
60,600 60,650 60,700 60,750	60,650 60,700 60,750 60,800	3,756 3,759 3,763 3,766	3,359 3,362 3,366 3,369	3,590 3,593 3,597 3,600	62,600 62,650 62,700 62,750	62,650 62,700 62,750 62,800	3,893 3,896 3,900 3,903	3,496 3,499 3,503 3,506	3,727 3,730 3,734 3,737	64,600 64,650 64,700 64,750	64,650 64,700 64,750 64,800	4,030 4,033 4,037 4,040	3,633 3,636 3,640 3,643	3,864 3,867 3,871 3,874
60,800 60,850 60,900 60,950	60,850 60,900 60,950 61,000	3,770 3,773 3,776 3,780	3,373 3,376 3,379 3,383	3,604 3,607 3,610 3,614	62,800 62,850 62,900 62,950	62,850 62,900 62,950 63,000	3,907 3,910 3,913 3,917	3,510 3,513 3,516 3,520	3,741 3,744 3,747 3,751	64,800 64,850 64,900 64,950	64,850 64,900 64,950 65,000	4,044 4,047 4,050 4,054	3,647 3,650 3,653 3,657	3,878 3,881 3,884 3,888
61,	000	Your New	York Stat	e tax is:	63,	000	Your New	/ York Stat	e tax is:	\$65,00	0 or m	ore** u	use schedu	ıle below
61,000 61,050 61,100 61,150	61,050 61,100 61,150 61,200	3,783 3,787 3,790 3,793	3,386 3,390 3,393 3,396	3,617 3,621 3,624 3,627	63,000 63,050 63,100 63,150	63,050 63,100 63,150 63,200	3,920 3,924 3,927 3,930	3,523 3,527 3,530 3,533	3,754 3,758 3,761 3,764	If you a	re:	Your New '	York State	tax is:
61.200 61,250 61.300 61,350	61.250 61,300 61.350 61,400	3,797 3,800 3,804 3,807	3,400 3,403 3,407 3,410	3,631 3,634 3,638 3,641	63.200 63,250 63.300 63,350	63.250 63,300 63.350 63,400	3,934 3,937 3,941 3,944	3,537 3,540 3,544 3,547	3,768 3,771 3,775 3,778	Single or		\$4,056 plus 6.85% (.0685	5) of	
61,400 61,450 61,500 61,550	61,450 61,500 61,550 61,600	3,811 3,814 3,817 3,821	3,414 3,417 3,420 3,424	3,645 3,648 3,651 3,655	63,400 63,450 63,500 63,550	63,450 63,500 63,550 63,600	3,948 3,951 3,954 3,958	3,551 3,554 3,557 3,561	3,782 3,785 3,788 3,792	Married filing separatel	у	amount over		
61,600 61,650 61,700 61,750	61,650 61,700 61,750 61,800	3,824 3,828 3,831 3,835	3,427 3,431 3,434 3,438	3,658 3,662 3,665 3,669	63,600 63,650 63,700 63,750	63,650 63,700 63,750 63,800	3,961 3,965 3,968 3,972	3,564 3,568 3,571 3,575	3,795 3,799 3,802 3,806	Married filing jointly		\$3,659 plus 6.85% (.0685 amount over	,	
61,900	61,850 61,900 61,950 62,000	3,838 3,841 3,845 3,848	3,441 3,444 3,448 3,451	3,672 3,675 3,679 3,682	63,800 63,850 63,900 63,950	63,900 63,950	3,975 3,978 3,982 3,985	3,578 3,581 3,585 3,588	3,809 3,812 3,816 3,819	Head of a Househo	ld	\$3,890 plus 6.85% (.0685 amount over		
		nust also be								adjust is more it sched computant co	ed gross e than \$ 7 of Forrate your I ule abovutation womplete to New Yo han \$10 or says from the arraneet 1," I brksheet. New Yo han \$15 or k State you han \$15 or k State you han work you han \$15 or k State you han work you han \$15 or k State you had not have you have you had not have you had not have you have you have you have you had not have you had not have you have yo	If your New income (line 100,000, and IT-201) is New York Stree, transfer the orksheet 1," the worksheet good,000, and you the tax table rount to "Tax ine 4 on pag ark adjusted \$\omega\$ 0,000, compers adjusted \$\omega\$ 2" o ax table or the same and the same and the same ark adjusted \$\omega\$ 2.000, compers adjusted \$\omega\$ 2" o ax table or the same and the same ark adjusted \$\omega\$ 2.000, compers and the same ark adjusted \$\omega\$ 2.0000, compers ark adjusted \$\omega\$ 2.00000, compers ark adjusted \$\omega\$ 2.0000, compers ark adjusted \$\omega\$ 2.00000, compers ark adjusted \$\omega\$ 2.0000,	a 33 of Form I your taxab \$65,000 or ate tax from e amount to line 4, on pa et. gross incom our taxable our taxable c computation e 27 and co gross incom ute your pleting "Tax on page 27;	le income more, the "Tax age 27 e is income is through 7 on omplete e is d do not

Based on Taxable Income - line 37 of Form IT-201

(or line 18 of Form IT-200)

Example: Mr. and Mrs. Jones are filing a joint return. Their taxable income on line 37 of Form IT-201 is \$38,275. First, they find the 38,250 - 38,300 income line. Next, they find the column for Married filing jointly and read down the column. The amount shown where the income line and filing status column meet is \$1,217. This is the tax amount they must write on line 45 of Form IT-201.

At least	But less than	Single or Married filing separately Your City o	Married filing jointly * f New York	Head of a house- hold
38,200	38,250	1,283	1,216	1,265
38,250	38,300	1,285	1,217	1,267
38,300	38,350	1,287	1,219	1,269
38,350	38,400	1,288	1,221	1,271

(taxabl	f line 37 taxable And you are - ncome) is -		ou are - (ta		If line 37 (taxable income) is -				If line 3 (taxable income	е	And	you are -		
At least	But less than	Single or Married filing separately	Married filing jointly *	Head of a house- hold	At least	But less than	Single or Married filing separately	Married filing jointly *	Head of a house- hold	At least	But less than	Single or Married filing separately	Married filing jointly *	Head of a house- hold
		Your City o	of New Yorl	k tax is:										
\$0	\$18	\$0	\$0	\$0	2,0	00	Your City o	f New Yorl	k tax is:	4,00	00	Your City o	f New York	tax is:
18 25 50 100 150	25 50 100 150 200	1 1 2 4 5	1 1 2 4 5	1 1 2 4 5	2,000 2,050 2,100 2,150	2,050 2,100 2,150 2,200	59 60 62 63	59 60 62 63	59 60 62 63	4,000 4,050 4,100 4,150	4,050 4,100 4,150 4,200	117 118 120 121	117 118 120 121	117 118 120 121
200	250	7	7	7	2,200	2,250	65	65	65	4,200	4,250	123	123	123
250	300	8	8	8	2,250	2,300	66	66	66	4,250	4,300	124	124	124
300	350	9	9	9	2,300	2,350	68	68	68	4,300	4,350	126	126	126
350	400	11	11	11	2,350	2,400	69	69	69	4,350	4,400	127	127	127
400	450	12	12	12	2,400	2,450	70	70	70	4,400	4,450	129	129	129
450	500	14	14	14	2,450	2,500	72	72	72	4,450	4,500	130	130	130
500	550	15	15	15	2,500	2,550	73	73	73	4,500	4,550	132	132	132
550	600	17	17	17	2,550	2,600	75	75	75	4,550	4,600	133	133	133
600	650	18	18	18	2,600	2,650	76	76	76	4,600	4,650	134	134	134
650	700	20	20	20	2,650	2,700	78	78	78	4,650	4,700	136	136	136
700	750	21	21	21	2,700	2,750	79	79	79	4,700	4,750	137	137	137
750	800	23	23	23	2,750	2,800	81	81	81	4,750	4,800	139	139	139
800	850	24	24	24	2,800	2,850	82	82	82	4,800	4,850	140	140	140
850	900	25	25	25	2,850	2,900	84	84	84	4,850	4,900	142	142	142
900	950	27	27	27	2,900	2,950	85	85	85	4,900	4,950	143	143	143
950	1000	28	28	28	2,950	3,000	86	86	86	4,950	5,000	145	145	145
1,0	000	Your City o	of New Yorl	k tax is:	3,0	000	Your City o	f New York	k tax is:	5,0	00	Your City o	f New York	tax is:
1000	1050	30	30	30	3,000	3,050	88	88	88	5,000	5,050	146	146	146
1050	1100	31	31	31	3,050	3,100	89	89	89	5,050	5,100	148	148	148
1100	1150	33	33	33	3,100	3,150	91	91	91	5,100	5,150	149	149	149
1150	1200	34	34	34	3,150	3,200	92	92	92	5,150	5,200	150	150	150
1200	1250	36	36	36	3,200	3,250	94	94	94	5,200	5,250	152	152	152
1250	1300	37	37	37	3,250	3,300	95	95	95	5,250	5,300	153	153	153
1300	1350	39	39	39	3,300	3,350	97	97	97	5,300	5,350	155	155	155
1350	1400	40	40	40	3,350	3,400	98	98	98	5,350	5,400	156	156	156
1400	1450	41	41	41	3,400	3,450	100	100	100	5,400	5,450	158	158	158
1450	1500	43	43	43	3,450	3,500	101	101	101	5,450	5,500	159	159	159
1500	1550	44	44	44	3,500	3,550	102	102	102	5,500	5,550	161	161	161
1550	1600	46	46	46	3,550	3,600	104	104	104	5,550	5,600	162	162	162
1600	1650	47	47	47	3,600	3,650	105	105	105	5,600	5,650	164	164	164
1650	1700	49	49	49	3,650	3,700	107	107	107	5,650	5,700	165	165	165
1700	1750	50	50	50	3,700	3,750	108	108	108	5,700	5,750	166	166	166
1750	1800	52	52	52	3,750	3,800	110	110	110	5,750	5,800	168	168	168
1800	1850	53	53	53	3,800	3,850	111	111	111	5,800	5,850	169	169	169
1850	1900	55	55	55	3,850	3,900	113	113	113	5,850	5,900	171	171	171
1900	1950	56	56	56	3,900	3,950	114	114	114	5,900	5,950	172	172	172
1950	2000	57	57	57	3,950	4,000	116	116	116	5,950	6,000	174	174	174

74	\$6,000	- \$14,999			2002 City of New York Tax Table								City	
(taxable	f line 37 (taxable And you are - income) is -			If line 3 (taxable income	9	And y	ou are -		If line 3 (taxable income	•	And y	ou are -		
At least	But less than	Single or Married filing separately	Married filing jointly *	Head of a house- hold	At least	But less than	Single or Married filing separately	Married filing jointly *	Head of a house- hold	At least	But less than	Single or Married filing separately	Married filing jointly *	Head of a house- hold
6,	000	Your City	of New Yor	k tax is:	9,	000	Your City	of New Yor	k tax is:	12,	000	Your City o	of New Yo	rk tax is:
6,000	6,050	175	175	175	9,000	9,050	262	262	262	12,000	12,050	350	350	350
6,050	6,100	177	177	177	9,050	9,100	264	264	264	12,050	12,100	352	351	351
6,100	6,150	178	178	178	9,100	9,150	265	265	265	12,100	12,150	353	352	352
6,150	6,200	180	180	180	9,150	9,200	267	267	267	12,150	12,200	355	354	354
6,200	6,250	181	181	181	9,200	9,250	268	268	268	12,200	12,250	357	355	355
6,250	6,300	182	182	182	9,250	9,300	270	270	270	12,250	12,300	359	357	357
6,300	6,350	184	184	184	9,300	9,350	271	271	271	12,300	12,350	360	358	358
6,350	6,400	185	185	185	9,350	9,400	273	273	273	12,350	12,400	362	360	360
6,400	6,450	187	187	187	9,400	9,450	274	274	274	12,400	12,450	364	361	361
6,450	6,500	188	188	188	9,450	9,500	275	275	275	12,450	12,500	366	363	363
6,500	6,550	190	190	190	9,500	9,550	277	277	277	12,500	12,550	368	364	364
6,550	6,600	191	191	191	9,550	9,600	278	278	278	12,550	12,600	369	366	366
6,600	6,650	193	193	193	9,600	9,650	280	280	280	12,600	12,650	371	367	367
6,650	6,700	194	194	194	9,650	9,700	281	281	281	12,650	12,700	373	368	368
6,700	6,750	195	195	195	9,700	9,750	283	283	283	12,700	12,750	375	370	370
6,750	6,800	197	197	197	9,750	9,800	284	284	284	12,750	12,800	376	371	371
6,800	6,850	198	198	198	9,800	9,850	286	286	286	12,800	12,850	378	373	373
6,850	6,900	200	200	200	9,850	9,900	287	287	287	12,850	12,900	380	374	374
6,900	6,950	201	201	201	9,900	9,950	289	289	289	12,900	12,950	382	376	376
6,950	7,000	203	203 *	203	9,950	10,000	290	290	290	12,950	13,000	383	377	377
7,	000	Your City	of New Yor	k tax is:	10,	000	Your City	of New Yor	k tax is:	13,	000	Your City of	of New Yo	rk tax is:
7,000	7,050	204	204	204	10,000	10,050	291	291	291	13,000	13,050	385	379	379
7,050	7,100	206	206	206	10,050	10,100	293	293	293	13,050	13,100	387	380	380
7,100	7,150	207	207	207	10,100	10,150	294	294	294	13,100	13,150	389	382	382
7,150	7,200	209	209	209	10,150	10,200	296	296	296	13,150	13,200	391	383	383
7,200	7,250	210	210	210	10,200	10,250	297	297	297	13,200	13,250	392	384	384
7,250	7,300	211	211	211	10,250	10,300	299	299	299	13,250	13,300	394	386	386
7,300	7,350	213	213	213	10,300	10,350	300	300	300	13,300	13,350	396	387	387
7,350	7,400	214	214	214	10,350	10,400	302	302	302	13,350	13,400	398	389	389
7,400	7,450	216	216	216	10,400	10,450	303	303	303	13,400	13,450	399	390	390
7,450	7,500	217	217	217	10,450	10,500	305	305	305	13,450	13,500	401	392	392
7,500	7,550	219	219	219	10,500	10,550	306	306	306	13,500	13,550	403	393	393
7,550	7,600	220	220	220	10,550	10,600	307	307	307	13,550	13,600	405	395	395
7,600	7,650	222	222	222	10,600	10,650	309	309	309	13,600	13,650	406	396	396
7,650	7,700	223	223	223	10,650	10,700	310	310	310	13,650	13,700	408	398	398
7,700	7,750	225	225	225	10,700	10,750	312	312	312	13,700	13,750	410	399	399
7,750	7,800	226	226	226	10,750	10,800	313	313	313	13,750	13,800	412	400	400
7,800	7,850	227	227	227	10,800	10,850	315	315	315	13,800	13,850	413	402	402
7,850	7,900	229	229	229	10,850	10,900	316	316	316	13,850	13,900	415	403	403
7,900	7,950	230	230	230	10,900	10,950	318	318	318	13,900	13,950	417	405	405
7,950	8,000	232	232	232	10,950	11,000	319	319	319	13,950	14,000	419	406	406
8,	000	Your City	of New Yor	k tax is:	11,	000	Your City	of New Yor	k tax is:	14,	000	Your City of	of New Yo	rk tax is:
8,000 8,050 8,100 8,150	8,050 8,100 8,150 8,200	233 235 236 238	233 235 236 238	233 235 236 238	11,050 11,100	11,050 11,100 11,150 11,200	320 322 323 325	320 322 323 325	320 322 323 325	14,000 14,050 14,100 14,150	14,050 14,100 14,150 14,200	421 422 424 426	408 409 411 412	408 409 411 412
8,200	8,250	239	239	239	11,200	11,250	326	326	326	14,200	14,250	428	414	414
8,250	8,300	241	241	241	11,250	11,300	328	328	328	14,250	14,300	429	415	415
8,300	8,350	242	242	242	11,300	11,350	329	329	329	14,300	14,350	431	416	416
8,350	8,400	243	243	243	11,350	11,400	331	331	331	14,350	14,400	433	418	418
8,400	8,450	245	245	245	11,400	11,450	332	332	332	14,400	14,450	435	419	420
8,450	8,500	246	246	246	11,450	11,500	334	334	334	14,450	14,500	436	421	422
8,500	8,550	248	248	248	11,500	11,550	335	335	335	14,500	14,550	438	422	423
8,550	8,600	249	249	249	11,550	11,600	336	336	336	14,550	14,600	440	424	425
8,600	8,650	251	251	251	11,600	11,650	338	338	338	14,600	14,650	442	425	427
8,650	8,700	252	252	252	11,650	11,700	339	339	339	14,650	14,700	444	427	429
8,700	8,750	254	254	254	11,700	11,750	341	341	341	14,700	14,750	445	428	430
8,750	8,800	255	255	255	11,750	11,800	342	342	342	14,750	14,800	447	430	432
8,800 8,850 8,900 8,950	8,850 8,900 8,950 9,000	257 258 259 261	257 258 259 261	257 258 259 261	11,800 11,850 11,900	11,850 11,900 11,950 12,000	344 345 347 348	344 345 347 348	344 345 347 348	14,800 14,850 14,900 14,950	14,850 14,900 14,950 15,000	449 451 452 454	431 432 434 435	434 436 438 439

City					If line 37						\$15,000 - \$25,999		75	
If line 3' (taxable income	€	And y	ou are -		If line 3 (taxable income	•	And y	ou are -		If line 3 (taxable income	9	And y	ou are -	
At least	But less than	Single or Married filing separately	Married filing jointly *	Head of a house- hold	At least	But less than	Single or Married filing separately	Married filing jointly *	Head of a house- hold	At least	But less than	Single or Married filing separately	Married filing jointly *	Head of a house- hold
15,	000	Your City o	of New Yor	k tax is:	18,	000	Your City	of New Yor	k tax is:	21,	000	Your City o	of New Yor	k tax is:
15,050	15,050 15,100 15,150 15,200	456 458 459 461	437 438 440 441	441 443 445 446	18,000 18,050 18,100 18,150	18,050 18,100 18,150 18,200	562 564 565 567	524 525 527 528	547 549 551 552	21,000 21,050 21,100 21,150	21,050 21,100 21,150 21,200	668 670 671 673	611 613 614 616	653 655 657 658
15,200 15,250 15,300 15,350	15,250 15,300 15,350 15,400	463 465 467 468	443 444 445 447	448 450 452 453	18,200 18,250 18,300 18,350	18,250 18,300 18,350 18,400	569 571 573 574	530 531 533 534	554 556 558 559	21,200 21,250 21,300 21,350	21,250 21,300 21,350 21,400	675 677 679 680	617 618 620 621	660 662 664 665
15,400 15,450 15,500 15,550	15,450 15,500 15,550 15,600	470 472 474 475	448 450 451 453	455 457 459 461	18,400 18,450 18,500 18,550	18,450 18,500 18,550 18,600	576 578 580 581	536 537 539 540	561 563 565 567	21,400 21,450 21,500 21,550	21,450 21,500 21,550 21,600	682 684 686 687	623 624 626 627	667 669 671 673
15,600 15,650 15,700 15,750	15,650 15,700 15,750 15,800	477 479 481 482	454 456 457 459	462 464 466 468	18,600 18,650 18,700 18,750	18,650 18,700 18,750 18,800	583 585 587 588	541 543 544 546	568 570 572 574	21,600 21,650 21,700 21,750	21,650 21,700 21,750 21,800	689 691 693 694	629 631 632 634	674 676 678 680
	15,850 15,900 15,950 16,000	484 486 488 489	460 461 463 464	469 471 473 475	18,800 18,850 18,900 18,950	18,850 18,900 18,950 19,000	590 592 594 595	547 549 550 552	575 577 579 581	21,800 21,850 21,900 21,950	21,850 21,900 21,950 22,000	696 698 700 702	636 638 639 641	681 683 685 687
16,	000	Your City o	of New Yor	k tax is:	19,	000	Your City	of New Yor	k tax is:	22,	000	Your City o	of New Yor	k tax is:
16,000 16,050 16,100 16,150	16,050 16,100 16,150 16,200	491 493 495 497	466 467 469 470	476 478 480 482	19,000 19,050 19,100 19,150	19,050 19,100 19,150 19,200	597 599 601 603	553 555 556 557	582 584 586 588	22,000 22,050 22,100 22,150	22,050 22,100 22,150 22,200	703 705 707 709	643 645 647 648	688 690 692 694
16,200 16,250 16,300 16,350	16,250 16,300 16,350 16,400	498 500 502 504	472 473 475 476	483 485 487 489	19,200 19,250 19,300 19,350	19,250 19,300 19,350 19,400	604 606 608 610	559 560 562 563	590 591 593 595	22,200 22,250 22,300 22,350	22,250 22,300 22,350 22,400	710 712 714 716	650 652 654 655	696 697 699 701
16,400 16,450 16,500 16,550	16,450 16,500 16,550 16,600	505 507 509 511	477 479 480 482	491 492 494 496	19,400 19,450 19,500 19,550	19,450 19,500 19,550 19,600	611 613 615 617	565 566 568 569	597 598 600 602	22,400 22,450 22,500 22,550	22,450 22,500 22,550 22,600	717 719 721 723	657 659 661 662	703 704 706 708
16,600 16,650 16,700 16,750	16,650 16,700 16,750 16,800	512 514 516 518	483 485 486 488	498 499 501 503	19,600 19,650 19,700 19,750		618 620 622 624	570 572 573 575	604 605 607 609		22,650 22,700 22,750 22,800	724 726 728 730	664 666 668 670	710 711 713 715
16,850 16,900	16,850 16,900 16,950 17,000	520 521 523 525	489 491 492 493	505 506 508 510	19,800 19,850 19,900 19,950	19,900 19,950	626 627 629 631	576 578 579 581	611 612 614 616	22,850 22,900	22,850 22,900 22,950 23,000	732 733 735 737	671 673 675 677	717 719 720 722
17,	000	Your City o	of New Yor	k tax is:	20,	000	Your City	of New Yor	k tax is:	23,	000	Your City o	of New Yor	k tax is:
17,000 17,050 17,100 17,150	17,150	527 528 530 532	495 496 498 499	512 514 515 517	20,000 20,050 20,100 20,150	20,100	633 634 636 638	582 584 585 586	618 620 621 623	23,050	23,050 23,100 23,150 23,200	739 740 742 744	678 680 682 684	724 726 727 729
17,200 17,250 17,300 17,350	17,350	534 535 537 539	501 502 504 505	519 521 522 524	20,200 20,250 20,300 20,350	20,250 20,300 20,350 20,400	640 641 643 645	588 589 591 592	625 627 628 630	23,200 23,250 23,300 23,350	23,250 23,300 23,350 23,400	746 747 749 751	685 687 689 691	731 733 734 736
17,450	17,550	541 542 544 546	507 508 509 511	526 528 529 531	20,400 20,450 20,500 20,550	20,450 20,500 20,550 20,600	647 649 650 652	594 595 597 598	632 634 635 637	23,400 23,450 23,500 23,550	23,450 23,500 23,550 23,600	753 755 756 758	692 694 696 698	738 740 741 743
17,600 17,650 17,700 17,750	17,750	548 550 551 553	512 514 515 517	533 535 537 538	20,600 20,650 20,700 20,750	20,650 20,700 20,750 20,800	654 656 657 659	600 601 602 604	639 641 643 644	23,600 23,650 23,700 23,750	23,650 23,700 23,750 23,800	760 762 763 765	700 701 703 705	745 747 749 750
17,850 17,900		555 557 558 560	518 520 521 523	540 542 544 545	20,800 20,850 20,900 20,950		661 663 664 666	605 607 608 610	646 648 650 651	23,800 23,850 23,900 23,950	23,850 23,900 23,950 24,000	767 769 770 772	707 708 710 712	752 754 756 757
		_	_	_	_	_	_	-		_			_	_

^{*} This column must also be used by a qualifying widow(er)

	, ,	. ,				•								Oity
If line 3 (taxable income	e	And y	ou are -		If line 3 (taxable income	•	And y	ou are -		If line 3 (taxable income	9	And y	ou are -	
At least	But less than	Single or Married filing separately	Married filing jointly *	Head of a house- hold	At least	But less than	Single or Married filing separately	Married filing jointly *	Head of a house- hold	At least	But less than	Single or Married filing separately	Married filing jointly *	Head of a house- hold
24,	000	Your City o	of New Yor	k tax is:	27,	000	Your City o	of New Yor	k tax is:	30,	000	Your City o	of New Yor	k tax is:
24,000	24,050	774	714	759	27,000	27,050	881	820	865	30,000	30,050	988	926	971
24,050	24,100	776	715	761	27,050	27,100	883	821	867	30,050	30,100	990	928	973
24,100	24,150	777	717	763	27,100	27,150	884	823	869	30,100	30,150	992	929	974
24,150	24,200	779	719	764	27,150	27,200	886	825	870	30,150	30,200	994	931	976
24,200	24,250	781	721	766	27,200	27,250	888	827	872	30,200	30,250	996	933	978
24,250	24,300	783	723	768	27,250	27,300	890	829	874	30,250	30,300	997	935	980
24,300	24,350	785	724	770	27,300	27,350	891	830	876	30,300	30,350	999	936	982
24,350	24,400	786	726	772	27,350	27,400	893	832	878	30,350	30,400	1,001	938	983
24,400	24,450	788	728	773	27,400	27,450	895	834	879	30,400	30,450	1,003	940	985
24,450	24,500	790	730	775	27,450	27,500	897	836	881	30,450	30,500	1,005	942	987
24,500	24,550	792	731	777	27,500	27,550	899	837	883	30,500	30,550	1,006	943	989
24,550	24,600	793	733	779	27,550	27,600	900	839	885	30,550	30,600	1,008	945	991
24,600	24,650	795	735	780	27,600	27,650	902	841	886	30,600	30,650	1,010	947	992
24,650	24,700	797	737	782	27,650	27,700	904	843	888	30,650	30,700	1,012	949	994
24,700	24,750	799	738	784	27,700	27,750	906	844	890	30,700	30,750	1,014	950	996
24,750	24,800	800	740	786	27,750	27,800	908	846	892	30,750	30,800	1,015	952	998
24,800	24,850	802	742	787	27,800	27,850	909	848	893	30,800	30,850	1,017	954	1,000
24,850	24,900	804	744	789	27,850	27,900	911	850	895	30,850	30,900	1,019	956	1,001
24,900	24,950	806	746	791	27,900	27,950	913	852	897	30,900	30,950	1,021	958	1,003
24,950	25,000	808	747	793	27,950	28,000	915	853	899	30,950	31,000	1,023	959	1,005
25,	000	Your City o	of New Yor	k tax is:	28,	000	Your City o	of New Yor	k tax is:	31,	000	Your City o	of New Yor	k tax is:
25,000	25,050	809	749	794	28,000	28,050	917	855	901	31,000	31,050	1,024	961	1,007
25,050	25,100	811	751	796	28,050	28,100	918	857	902	31,050	31,100	1,026	963	1,009
25,100	25,150	812	753	798	28,100	28,150	920	859	904	31,100	31,150	1,028	965	1,010
25,150	25,200	814	754	800	28,150	28,200	922	860	906	31,150	31,200	1,030	966	1,012
25,200	25,250	816	756	802	28,200	28,250	924	862	908	31,200	31,250	1,032	968	1,014
25,250	25,300	818	758	803	28,250	28,300	926	864	909	31,250	31,300	1,033	970	1,016
25,300	25,350	820	760	805	28,300	28,350	927	866	911	31,300	31,350	1,035	972	1,018
25,350	25,400	821	761	807	28,350	28,400	929	867	913	31,350	31,400	1,037	973	1,019
25,400	25,450	823	763	809	28,400	28,450	931	869	915	31,400	31,450	1,039	975	1,021
25,450	25,500	825	765	810	28,450	28,500	933	871	916	31,450	31,500	1,041	977	1,023
25,500	25,550	827	767	812	28,500	28,550	935	873	918	31,500	31,550	1,042	979	1,025
25,550	25,600	829	768	814	28,550	28,600	936	874	920	31,550	31,600	1,044	981	1,027
25,600	25,650	830	770	816	28,600	28,650	938	876	922	31,600	31,650	1,046	982	1,028
25,650	25,700	832	772	817	28,650	28,700	940	878	923	31,650	31,700	1,048	984	1,030
25,700	25,750	834	774	819	28,700	28,750	942	880	925	31,700	31,750	1,049	986	1,032
25,750	25,800	836	776	821	28,750	28,800	944	882	927	31,750	31,800	1,051	988	1,034
25,800	25,900	838	777	823	28,800	28,850	945	883	929	31,800	31,850	1,053	989	1,036
25,850		839	779	825	28,850	28,900	947	885	931	31,850	31,900	1,055	991	1,037
25,900		841	781	826	28,900	28,950	949	887	932	31,900	31,950	1,057	993	1,039
25,950		843	783	828	28,950	29,000	951	889	934	31,950	32,000	1,058	995	1,041
26,	000	Your City o	of New Yor	k tax is:	29,	000	Your City o	of New Yor	k tax is:	32,	000	Your City o	of New Yor	k tax is:
26,000	26,100	845	784	830	29,000	29,050	953	890	936	32,000	32,050	1,060	996	1,043
26,050		847	786	832	29,050	29,100	954	892	938	32,050	32,100	1,062	998	1,045
26,100		848	788	833	29,100	29,150	956	894	939	32,100	32,150	1,064	1,000	1,046
26,150		850	790	835	29,150	29,200	958	896	941	32,150	32,200	1,066	1,002	1,048
26,200	26,250	852	791	837	29,200	29,250	960	897	943	32,200	32,250	1,067	1,003	1,050
26,250	26,300	854	793	839	29,250	29,300	962	899	945	32,250	32,300	1,069	1,005	1,052
26,300	26,350	856	795	840	29,300	29,350	963	901	946	32,300	32,350	1,071	1,007	1,053
26,350	26,400	857	797	842	29,350	29,400	965	903	948	32,350	32,400	1,073	1,009	1,055
26,400	26,450	859	799	844	29,400	29,450	967	905	950	32,400	32,450	1,075	1,011	1,057
26,450	26,500	861	800	846	29,450	29,500	969	906	952	32,450	32,500	1,076	1,012	1,059
26,500	26,550	863	802	847	29,500	29,550	970	908	954	32,500	32,550	1,078	1,014	1,061
26,550	26,600	865	804	849	29,550	29,600	972	910	955	32,550	32,600	1,080	1,016	1,062
26,600	26,650	866	806	851	29,600	29,650	974	912	957	32,600	32,650	1,082	1,018	1,064
26,650	26,700	868	807	853	29,650	29,700	976	913	959	32,650	32,700	1,084	1,019	1,066
26,700	26,750	870	809	855	29,700	29,750	978	915	961	32,700	32,750	1,085	1,021	1,068
26,750	26,800	872	811	856	29,750	29,800	979	917	962	32,750	32,800	1,087	1,023	1,070
26,800	26,850	874	813	858	29,800	29,850	981	919	964	32,800	32,850	1,089	1,025	1,071
26,850	26,900	875	814	860	29,850	29,900	983	920	966	32,850	32,900	1,091	1,026	1,073
26,900	26,950	877	816	862	29,900	29,950	985	922	968	32,900	32,950	1,093	1,028	1,075
26,950	27,000	879	818	863	29,950	30,000	987	924	969	32,950	33,000	1,094	1,030	1,077

City					2002	City	of New 10	JIK I AX I	able			\$33,000 - \$	41,999	11
If line 3 (taxable income	е	And y	ou are -		If line 3 (taxable income	•	And y	ou are -		If line 3 (taxable income	9	And y	ou are -	
At least	But less than	Single or Married filing separately	Married filing jointly *	Head of a house- hold	At least	But less than	Single or Married filing separately	Married filing jointly *	Head of a house- hold	At least	But less than	Single or Married filing separately	Married filing jointly *	Head of a house- hold
33,	000	Your City o	of New Yor	k tax is:	36,	000	Your City o	of New Yor	k tax is:	39,	000	Your City o	of New You	k tax is:
33,000	33,050	1,096	1,032	1,079	36,000	36,050	1,204	1,138	1,186	39,000	39,050	1,312	1,244	1,294
33,050	33,100	1,098	1,034	1,080	36,050	36,100	1,206	1,140	1,188	39,050	39,100	1,313	1,246	1,296
33,100	33,150	1,100	1,035	1,082	36,100	36,150	1,207	1,141	1,190	39,100	39,150	1,315	1,247	1,298
33,150	33,200	1,102	1,037	1,084	36,150	36,200	1,209	1,143	1,192	39,150	39,200	1,317	1,249	1,299
33,200	33,250	1,103	1,039	1,086	36,200	36,250	1,211	1,145	1,194	39,200	39,250	1,319	1,251	1,301
33,250	33,300	1,105	1,041	1,088	36,250	36,300	1,213	1,147	1,195	39,250	39,300	1,321	1,253	1,303
33,300	33,350	1,107	1,042	1,089	36,300	36,350	1,215	1,148	1,197	39,300	39,350	1,322	1,254	1,305
33,350	33,400	1,109	1,044	1,091	36,350	36,400	1,216	1,150	1,199	39,350	39,400	1,324	1,256	1,307
33,400	33,450	1,111	1,046	1,093	36,400	36,450	1,218	1,152	1,201	39,400	39,450	1,326	1,258	1,308
33,450	33,500	1,112	1,048	1,095	36,450	36,500	1,220	1,154	1,203	39,450	39,500	1,328	1,260	1,310
33,500	33,550	1,114	1,049	1,097	36,500	36,550	1,222	1,155	1,204	39,500	39,550	1,330	1,261	1,312
33,550	33,600	1,116	1,051	1,098	36,550	36,600	1,224	1,157	1,206	39,550	39,600	1,331	1,263	1,314
33,600	33,650	1,118	1,053	1,100	36,600	36,650	1,225	1,159	1,208	39,600	39,650	1,333	1,265	1,316
33,650	33,700	1,120	1,055	1,102	36,650	36,700	1,227	1,161	1,210	39,650	39,700	1,335	1,267	1,317
33,700	33,750	1,121	1,056	1,104	36,700	36,750	1,229	1,163	1,211	39,700	39,750	1,337	1,269	1,319
33,750	33,800	1,123	1,058	1,106	36,750	36,800	1,231	1,164	1,213	39,750	39,800	1,339	1,270	1,321
33,800	33,850	1,125	1,060	1,107	36,800	36,850	1,233	1,166	1,215	39,800	39,850	1,340	1,272	1,323
33,850	33,900	1,127	1,062	1,109	36,850	36,900	1,234	1,168	1,217	39,850	39,900	1,342	1,274	1,325
33,900	33,950	1,128	1,064	1,111	36,900	36,950	1,236	1,170	1,219	39,900	39,950	1,344	1,276	1,326
33,950	34,000	1,130	1,065	1,113	36,950	37,000	1,238	1,171	1,220	39,950	40,000	1,346	1,277	1,328
34,	000	Your City o	of New Yor	k tax is:	37,	000	Your City o	of New Yor	k tax is:	40,	000	Your City o	of New You	k tax is:
34,000	34,050	1,132	1,067	1,115	37,000	37,050	1,240	1,173	1,222	40,000	40,050	1,348	1,279	1,330
34,050	34,100	1,134	1,069	1,116	37,050	37,100	1,242	1,175	1,224	40,050	40,100	1,349	1,281	1,332
34,100	34,150	1,136	1,071	1,118	37,100	37,150	1,243	1,177	1,226	40,100	40,150	1,351	1,283	1,334
34,150	34,200	1,137	1,072	1,120	37,150	37,200	1,245	1,178	1,228	40,150	40,200	1,353	1,284	1,335
34,200	34,250	1,139	1,074	1,122	37,200	37,250	1,247	1,180	1,229	40,200	40,250	1,355	1,286	1,337
34,250	34,300	1,141	1,076	1,124	37,250	37,300	1,249	1,182	1,231	40,250	40,300	1,357	1,288	1,339
34,300	34,350	1,143	1,078	1,125	37,300	37,350	1,251	1,184	1,233	40,300	40,350	1,358	1,290	1,341
34,350	34,400	1,145	1,079	1,127	37,350	37,400	1,252	1,185	1,235	40,350	40,400	1,360	1,292	1,343
34,400	34,450	1,146	1,081	1,129	37,400	37,450	1,254	1,187	1,237	40,400	40,450	1,362	1,293	1,344
34,450	34,500	1,148	1,083	1,131	37,450	37,500	1,256	1,189	1,238	40,450	40,500	1,364	1,295	1,346
34,500	34,550	1,150	1,085	1,132	37,500	37,550	1,258	1,191	1,240	40,500	40,550	1,366	1,297	1,348
34,550	34,600	1,152	1,087	1,134	37,550	37,600	1,260	1,193	1,242	40,550	40,600	1,367	1,299	1,350
34,600	34,650	1,154	1,088	1,136	37,600	37,650	1,261	1,194	1,244	40,600	40,650	1,369	1,300	1,352
34,650	34,700	1,155	1,090	1,138	37,650	37,700	1,263	1,196	1,246	40,650	40,700	1,371	1,302	1,353
34,700	34,750	1,157	1,092	1,140	37,700	37,750	1,265	1,198	1,247	40,700	40,750	1,373	1,304	1,355
34,750	34,800	1,159	1,094	1,141	37,750	37,800	1,267	1,200	1,249	40,750	40,800	1,374	1,306	1,357
34,850 34,900	34,850 34,900 34,950 35,000	1,161 1,163 1,164 1,166	1,095 1,097 1,099 1,101	1,143 1,145 1,147 1,149	37,800 37,850 37,900 37,950	37,900	1,269 1,270 1,272 1,274	1,201 1,203 1,205 1,207	1,251 1,253 1,255 1,256	40,850 40,900	40,850 40,900 40,950 41,000	1,376 1,378 1,380 1,382	1,307 1,309 1,311 1,313	1,359 1,361 1,362 1,364
35,	000	Your City o	of New Yor	k tax is:	38,	000	Your City o	of New Yor	k tax is:	41,	000	Your City o	of New You	k tax is:
35,050	35,050 35,100 35,150 35,200	1,168 1,170 1,172 1,173	1,102 1,104 1,106 1,108	1,150 1,152 1,154 1,156	38,000 38,050 38,100 38,150	38,050 38,100 38,150 38,200	1,276 1,278 1,279 1,281	1,208 1,210 1,212 1,214	1,258 1,260 1,262 1,264	41,050	41,050 41,100 41,150 41,200	1,383 1,385 1,387 1,389	1,314 1,316 1,318 1,320	1,366 1,368 1,369 1,371
35,200 35,250 35,300 35,350	35,300 35,350	1,175 1,177 1,179 1,181	1,110 1,111 1,113 1,115	1,158 1,159 1,161 1,163	38,200 38,250 38,300 38,350	38,250 38,300 38,350 38,400	1,283 1,285 1,287 1,288	1,216 1,217 1,219 1,221	1,265 1,267 1,269 1,271	41,200 41,250 41,300 41,350	41,250 41,300 41,350 41,400	1,391 1,392 1,394 1,396	1,322 1,323 1,325 1,327	1,373 1,375 1,377 1,378
35,400	35,450	1,182	1,117	1,165	38,400	38,450	1,290	1,223	1,273	41,400	41,450	1,398	1,329	1,380
35,450	35,500	1,184	1,118	1,167	38,450	38,500	1,292	1,224	1,274	41,450	41,500	1,400	1,330	1,382
35,500	35,550	1,186	1,120	1,168	38,500	38,550	1,294	1,226	1,276	41,500	41,550	1,401	1,332	1,384
35,550	35,600	1,188	1,122	1,170	38,550	38,600	1,295	1,228	1,278	41,550	41,600	1,403	1,334	1,386
35,600		1,190	1,124	1,172	38,600	38,650	1,297	1,230	1,280	41,600	41,650	1,405	1,336	1,387
35,650		1,191	1,125	1,174	38,650	38,700	1,299	1,231	1,282	41,650	41,700	1,407	1,337	1,389
35,700		1,193	1,127	1,176	38,700	38,750	1,301	1,233	1,283	41,700	41,750	1,409	1,339	1,391
35,750		1,195	1,129	1,177	38,750	38,800	1,303	1,235	1,285	41,750	41,800	1,410	1,341	1,393
	35,850	1,197	1,131	1,179	38,800	38,850	1,304	1,237	1,287	41,800	41,850	1,412	1,343	1,395
	35,900	1,199	1,132	1,181	38,850	38,900	1,306	1,238	1,289	41,850	41,900	1,414	1,345	1,396
	35,950	1,200	1,134	1,183	38,900	38,950	1,308	1,240	1,290	41,900	41,950	1,416	1,346	1,398
	36,000	1,202	1,136	1,185	38,950	39,000	1,310	1,242	1,292	41,950	42,000	1,418	1,348	1,400
* Thin					-					-		•	ad an nav	

	. ,	,					0							Oity
If line 3 (taxable income	е	And y	ou are -		If line 3 (taxable income	•	And y	ou are -		If line 3 (taxable income	9	And y	ou are -	
At least	But less than	Single or Married filing separately	Married filing jointly *	Head of a house- hold	At least	But less than	Single or Married filing separately	Married filing jointly *	Head of a house- hold	At least	But less than	Single or Married filing separately	Married filing jointly *	Head of a house- hold
42,	000	Your City o	of New Yor	k tax is:	45,	000	Your City o	of New Yor	k tax is:	48,	000	Your City o	f New Yor	k tax is:
42,000	42,050	1,419	1,350	1,402	45,000	45,050	1,527	1,456	1,510	48,000	48,050	1,635	1,564	1,617
42,050	42,100	1,421	1,352	1,404	45,050	45,100	1,529	1,458	1,511	48,050	48,100	1,637	1,565	1,619
42,100	42,150	1,423	1,353	1,405	45,100	45,150	1,531	1,459	1,513	48,100	48,150	1,638	1,567	1,621
42,150	42,200	1,425	1,355	1,407	45,150	45,200	1,532	1,461	1,515	48,150	48,200	1,640	1,569	1,623
42,200	42,350	1,427	1,357	1,409	45,200	45,250	1,534	1,463	1,517	48,200	48,250	1,642	1,571	1,624
42,250		1,428	1,359	1,411	45,250	45,300	1,536	1,465	1,519	48,250	48,300	1,644	1,573	1,626
42,300		1,430	1,360	1,413	45,300	45,350	1,538	1,467	1,520	48,300	48,350	1,646	1,574	1,628
42,350		1,432	1,362	1,414	45,350	45,400	1,540	1,468	1,522	48,350	48,400	1,647	1,576	1,630
42,400 42,450 42,500 42,550	42,550 42,600	1,434 1,436 1,437 1,439	1,364 1,366 1,367 1,369	1,416 1,418 1,420 1,422	45,400 45,450 45,500 45,550	45,450 45,500 45,550 45,600	1,541 1,543 1,545 1,547	1,470 1,472 1,474 1,476	1,524 1,526 1,528 1,529	48,400 48,450 48,500 48,550	48,450 48,500 48,550 48,600	1,649 1,651 1,653 1,655	1,578 1,580 1,582 1,583	1,632 1,633 1,635 1,637
42,600		1,441	1,371	1,423	45,600	45,650	1,549	1,477	1,531	48,600	48,650	1,656	1,585	1,639
42,650		1,443	1,373	1,425	45,650	45,700	1,550	1,479	1,533	48,650	48,700	1,658	1,587	1,641
42,700		1,445	1,375	1,427	45,700	45,750	1,552	1,481	1,535	48,700	48,750	1,660	1,589	1,642
42,750		1,446	1,376	1,429	45,750	45,800	1,554	1,483	1,536	48,750	48,800	1,662	1,591	1,644
42,800	42,850	1,448	1,378	1,431	45,800	45,850	1,556	1,485	1,538	48,800	48,850	1,664	1,592	1,646
42,850	42,900	1,450	1,380	1,432	45,850	45,900	1,558	1,486	1,540	48,850	48,900	1,665	1,594	1,648
42,900	42,950	1,452	1,382	1,434	45,900	45,950	1,559	1,488	1,542	48,900	48,950	1,667	1,596	1,650
42,950	43,000	1,453	1,383	1,436	45,950	46,000	1,561	1,490	1,544	48,950	49,000	1,669	1,598	1,651
43,	000	Your City	of New Yo	rk tax is:	46,	000	Your City	of New Yo	rk tax is:	49,	000	Your City o	of New Yor	k tax is:
43,000	43,050	1,455	1,385	1,438	46,000	46,050	1,563	1,492	1,545	49,000	49,050	1,671	1,600	1,653
43,050	43,100	1,457	1,387	1,440	46,050	46,100	1,565	1,494	1,547	49,050	49,100	1,673	1,601	1,655
43,100	43,150	1,459	1,389	1,441	46,100	46,150	1,567	1,495	1,549	49,100	49,150	1,674	1,603	1,657
43,150	43,200	1,461	1,390	1,443	46,150	46,200	1,568	1,497	1,551	49,150	49,200	1,676	1,605	1,659
43,200	43,250	1,462	1,392	1,445	46,200	46,250	1,570	1,499	1,553	49,200	49,250	1,678	1,607	1,660
43,250	43,300	1,464	1,394	1,447	46,250	46,300	1,572	1,501	1,554	49,250	49,300	1,680	1,609	1,662
43,300	43,350	1,466	1,396	1,449	46,300	46,350	1,574	1,503	1,556	49,300	49,350	1,682	1,610	1,664
43,350	43,400	1,468	1,398	1,450	46,350	46,400	1,576	1,504	1,558	49,350	49,400	1,683	1,612	1,666
43,400	43,450	1,470	1,399	1,452	46,400	46,450	1,577	1,506	1,560	49,400	49,450	1,685	1,614	1,668
43,450	43,500	1,471	1,401	1,454	46,450	46,500	1,579	1,508	1,562	49,450	49,500	1,687	1,616	1,669
43,500	43,550	1,473	1,403	1,456	46,500	46,550	1,581	1,510	1,563	49,500	49,550	1,689	1,617	1,671
43,550	43,600	1,475	1,405	1,457	46,550	46,600	1,583	1,512	1,565	49,550	49,600	1,690	1,619	1,673
43,600	43,650	1,477	1,406	1,459	46,600	46,650	1,585	1,513	1,567	49,600	49,650	1,692	1,621	1,675
43,650	43,700	1,479	1,408	1,461	46,650	46,700	1,586	1,515	1,569	49,650	49,700	1,694	1,623	1,677
43,700	43,750	1,480	1,410	1,463	46,700	46,750	1,588	1,517	1,571	49,700	49,750	1,696	1,625	1,678
43,750	43,800	1,482	1,412	1,465	46,750	46,800	1,590	1,519	1,572	49,750	49,800	1,698	1,626	1,680
43,850 43,900	43,850 43,900 43,950 44,000	1,484 1,486 1,488 1,489	1,413 1,415 1,417 1,419	1,466 1,468 1,470 1,472	46,850 46,900	46,850 46,900 46,950 47,000	1,592 1,594 1,595 1,597	1,521 1,522 1,524 1,526	1,574 1,576 1,578 1,580	49,800 49,850 49,900 49,950	49,850 49,900 49,950 50,000	1,699 1,701 1,703 1,705	1,628 1,630 1,632 1,634	1,682 1,684 1,686 1,687
44,	000	Your City o	of New Yor	k tax is:	47,	000	Your City of	of New Yor	k tax is:	50,	000	Your City o	of New Yor	k tax is:
44,050	44,050 44,100 44,150 44,200	1,491 1,493 1,495 1,497	1,420 1,422 1,424 1,426	1,474 1,475 1,477 1,479	47,000 47,050 47,100 47,150	47,100	1,599 1,601 1,603 1,604	1,528 1,530 1,531 1,533	1,581 1,583 1,585 1,587	50,000 50,050 50,100 50,150	50,050 50,100 50,150 50,200	1,707 1,709 1,711 1,712	1,635 1,637 1,639 1,641	1,689 1,691 1,693 1,694
44,200	44,250	1,498	1,428	1,481	47,200	47,250	1,606	1,535	1,589	50,200	50,250	1,714	1,643	1,696
44,250	44,300	1,500	1,429	1,483	47,250	47,300	1,608	1,537	1,590	50,250	50,300	1,716	1,644	1,698
44,300	44,350	1,502	1,431	1,484	47,300	47,350	1,610	1,538	1,592	50,300	50,350	1,718	1,646	1,700
44,350	44,400	1,504	1,433	1,486	47,350	47,400	1,611	1,540	1,594	50,350	50,400	1,720	1,648	1,702
44,400	44,500	1,506	1,435	1,488	47,400	47,450	1,613	1,542	1,596	50,400	50,450	1,722	1,650	1,703
44,450		1,507	1,436	1,490	47,450	47,500	1,615	1,544	1,598	50,450	50,500	1,723	1,652	1,705
44,500		1,509	1,438	1,492	47,500	47,550	1,617	1,546	1,599	50,500	50,550	1,725	1,653	1,707
44,550		1,511	1,440	1,493	47,550	47,600	1,619	1,547	1,601	50,550	50,600	1,727	1,655	1,709
44,600 44,650 44,700 44,750	44,700 44,750	1,513 1,515 1,516 1,518	1,442 1,443 1,445 1,447	1,495 1,497 1,499 1,501	47,600 47,650 47,700 47,750	47,650 47,700 47,750 47,800	1,620 1,622 1,624 1,626	1,549 1,551 1,553 1,555	1,603 1,605 1,607 1,608	50,600 50,650 50,700 50,750	50,650 50,700 50,750 50,800	1,729 1,731 1,732 1,734	1,657 1,659 1,661 1,662	1,711 1,712 1,714 1,716
44,800	44,900	1,520	1,449	1,502	47,800	47,850	1,628	1,556	1,610	50,800	50,850	1,736	1,664	1,718
44,850		1,522	1,451	1,504	47,850	47,900	1,629	1,558	1,612	50,850	50,900	1,738	1,666	1,720
44,900		1,524	1,452	1,506	47,900	47,950	1,631	1,560	1,614	50,900	50,950	1,740	1,668	1,721
44,950		1,525	1,454	1,508	47,950	48,000	1,633	1,562	1,615	50,950	51,000	1,742	1,670	1,723

City					2002	. Oity	OI NEW I	JIK I AX I	abie			\$51,000 - \$	959,999	79
If line 3 (taxable income	е	And y	ou are -		If line 3 (taxable income	•	And y	ou are -		If line 3 (taxable income	е	And y	ou are -	
At least	But less than	Single or Married filing separately	Married filing jointly *	Head of a house- hold	At least	But less than	Single or Married filing separately	Married filing jointly *	Head of a house- hold	At least	But less than	Single or Married filing separately	Married filing jointly *	Head of a house- hold
51,	000	Your City o	of New Yor	k tax is:	54,	000	Your City	of New Yor	rk tax is:	57,	000	Your City o	of New Yor	k tax is:
51,000	51,050	1,743	1,671	1,725	54,000	54,050	1,853	1,779	1,833	57,000	57,050	1,962	1,887	1,940
51,050	51,100	1,745	1,673	1,727	54,050	54,100	1,855	1,781	1,835	57,050	57,100	1,964	1,889	1,942
51,100	51,150	1,747	1,675	1,729	54,100	54,150	1,856	1,783	1,836	57,100	57,150	1,966	1,890	1,944
51,150	51,200	1,749	1,677	1,730	54,150	54,200	1,858	1,784	1,838	57,150	57,200	1,968	1,892	1,946
51,200	51,250	1,751	1,679	1,732	54,200	54,250	1,860	1,786	1,840	57,200	57,250	1,970	1,894	1,948
51,250	51,300	1,753	1,680	1,734	54,250	54,300	1,862	1,788	1,842	57,250	57,300	1,971	1,896	1,949
51,300	51,350	1,754	1,682	1,736	54,300	54,350	1,864	1,790	1,844	57,300	57,350	1,973	1,898	1,951
51,350	51,400	1,756	1,684	1,738	54,350	54,400	1,866	1,792	1,845	57,350	57,400	1,975	1,899	1,953
51,400	51,450	1,758	1,686	1,739	54,400	54,450	1,867	1,793	1,847	57,400	57,450	1,977	1,901	1,955
51,450	51,500	1,760	1,688	1,741	54,450	54,500	1,869	1,795	1,849	57,450	57,500	1,979	1,903	1,957
51,500	51,550	1,762	1,689	1,743	54,500	54,550	1,871	1,797	1,851	57,500	57,550	1,981	1,905	1,958
51,550	51,600	1,763	1,691	1,745	54,550	54,600	1,873	1,799	1,852	57,550	57,600	1,982	1,907	1,960
51,600	51,650	1,765	1,693	1,747	54,600	54,650	1,875	1,801	1,854	57,600	57,650	1,984	1,908	1,962
51,650	51,700	1,767	1,695	1,748	54,650	54,700	1,877	1,802	1,856	57,650	57,700	1,986	1,910	1,964
51,700	51,750	1,769	1,696	1,750	54,700	54,750	1,878	1,804	1,858	57,700	57,750	1,988	1,912	1,966
51,750	51,800	1,771	1,698	1,752	54,750	54,800	1,880	1,806	1,860	57,750	57,800	1,990	1,914	1,967
51,800	51,850	1,773	1,700	1,754	54,800	54,850	1,882	1,808	1,861	57,800	57,850	1,991	1,916	1,969
51,850	51,900	1,774	1,702	1,756	54,850	54,900	1,884	1,810	1,863	57,850	57,900	1,993	1,917	1,971
51,900	51,950	1,776	1,704	1,757	54,900	54,950	1,886	1,811	1,865	57,900	57,950	1,995	1,919	1,973
51,950	52,000	1,778	1,705	1,759	54,950	55,000	1,887	1,813	1,867	57,950	58,000	1,997	1,921	1,975
52 ,	000	Your City o	of New Yor	k tax is:	55,	000	Your City	of New Yo	rk tax is:	58,	000	Your City o	of New Yor	k tax is:
52,000	52,050	1,780	1,707	1,761	55,000	55,050	1,889	1,815	1,869	58,000	58,050	1,999	1,923	1,976
52,050	52,100	1,782	1,709	1,763	55,050	55,100	1,891	1,817	1,870	58,050	58,100	2,001	1,925	1,978
52,100	52,150	1,784	1,711	1,765	55,100	55,150	1,893	1,819	1,872	58,100	58,150	2,002	1,926	1,980
52,150	52,200	1,785	1,713	1,766	55,150	55,200	1,895	1,820	1,874	58,150	58,200	2,004	1,928	1,982
52,200	52,250	1,787	1,714	1,768	55,200	55,250	1,897	1,822	1,876	58,200	58,250	2,006	1,930	1,984
52,250	52,300	1,789	1,716	1,770	55,250	55,300	1,898	1,824	1,878	58,250	58,300	2,008	1,932	1,985
52,300	52,350	1,791	1,718	1,772	55,300	55,350	1,900	1,826	1,879	58,300	58,350	2,010	1,934	1,987
52,350	52,400	1,793	1,720	1,773	55,350	55,400	1,902	1,828	1,881	58,350	58,400	2,012	1,935	1,989
52,400	52,450	1,794	1,722	1,775	55,400	55,450	1,904	1,829	1,883	58,400	58,450	2,013	1,937	1,991
52,450	52,500	1,796	1,723	1,777	55,450	55,500	1,906	1,831	1,885	58,450	58,500	2,015	1,939	1,993
52,500	52,550	1,798	1,725	1,779	55,500	55,550	1,908	1,833	1,887	58,500	58,550	2,017	1,941	1,994
52,550	52,600	1,800	1,727	1,781	55,550	55,600	1,909	1,835	1,888	58,550	58,600	2,019	1,942	1,996
52,600	52,650	1,802	1,729	1,782	55,600	55,650	1,911	1,837	1,890	58,600	58,650	2,021	1,944	1,998
52,650	52,700	1,804	1,731	1,784	55,650	55,700	1,913	1,838	1,892	58,650	58,700	2,022	1,946	2,000
52,700	52,750	1,805	1,732	1,786	55,700	55,750	1,915	1,840	1,894	58,700	58,750	2,024	1,948	2,002
52,750	52,800	1,807	1,734	1,788	55,750	55,800	1,917	1,842	1,896	58,750	58,800	2,026	1,950	2,003
52,850 52,900	52,850 52,900 52,950 53,000	1,809 1,811 1,813 1,815	1,736 1,738 1,740 1,741	1,790 1,791 1,793 1,795	55,800 55,850 55,900 55,950	55,900	1,918 1,920 1,922 1,924	1,844 1,846 1,847 1,849	1,897 1,899 1,901 1,903	58,800 58,850 58,900 58,950	58,900	2,028 2,030 2,032 2,033	1,951 1,953 1,955 1,957	2,005 2,007 2,009 2,010
53,	000	Your City o	of New Yor	k tax is:	56,	000	Your City	of New Yor	rk tax is:	59,	000	Your City o	of New Yor	k tax is:
53,050 53,100	53,050 53,100 53,150 53,200	1,816 1,818 1,820 1,822	1,743 1,745 1,747 1,749	1,797 1,799 1,800 1,802	56,000 56,050 56,100 56,150	56,050 56,100 56,150 56,200	1,926 1,928 1,929 1,931	1,851 1,853 1,854 1,856	1,905 1,906 1,908 1,910	59,000 59,050 59,100 59,150		2,035 2,037 2,039 2,041	1,959 1,960 1,962 1,964	2,012 2,014 2,016 2,018
53,250 53,300	53,250 53,300 53,350 53,400	1,824 1,825 1,827 1,829	1,750 1,752 1,754 1,756	1,804 1,806 1,808 1,809	56,200 56,250 56,300 56,350	56,250 56,300 56,350 56,400	1,933 1,935 1,937 1,939	1,858 1,860 1,862 1,863	1,912 1,914 1,915 1,917	59,200 59,250 59,300 59,350	59,250 59,300 59,350 59,400	2,043 2,044 2,046 2,048	1,966 1,968 1,969 1,971	2,019 2,021 2,023 2,025
53,450 53,500	53,550	1,831 1,833 1,835 1,836	1,758 1,759 1,761 1,763	1,811 1,813 1,815 1,817	56,400 56,450 56,500 56,550	56,450 56,500 56,550 56,600	1,940 1,942 1,944 1,946	1,865 1,867 1,869 1,871	1,919 1,921 1,923 1,924	59,400 59,450 59,500 59,550	59,450 59,500 59,550 59,600	2,050 2,052 2,053 2,055	1,973 1,975 1,977 1,978	2,027 2,028 2,030 2,032
53,600	53,750	1,838	1,765	1,818	56,600	56,650	1,948	1,872	1,926	59,600	59,650	2,057	1,980	2,034
53,650		1,840	1,767	1,820	56,650	56,700	1,950	1,874	1,928	59,650	59,700	2,059	1,982	2,036
53,700		1,842	1,768	1,822	56,700	56,750	1,951	1,876	1,930	59,700	59,750	2,061	1,984	2,037
53,750		1,844	1,770	1,824	56,750	56,800	1,953	1,878	1,931	59,750	59,800	2,063	1,986	2,039
53,900	53,850	1,846	1,772	1,826	56,800	56,850	1,955	1,880	1,933	59,800	59,850	2,064	1,987	2,041
	53,900	1,847	1,774	1,827	56,850	56,900	1,957	1,881	1,935	59,850	59,900	2,066	1,989	2,043
	53,950	1,849	1,775	1,829	56,900	56,950	1,959	1,883	1,937	59,900	59,950	2,068	1,991	2,045
	54,000	1,851	1,777	1,831	56,950	57,000	1,960	1,885	1,939	59,950	60,000	2,070	1,993	2,046
					•					•				

If line 3 (taxable income	е	And y	ou are -		If line 3 (taxable income	•	And y	ou are -		If line 3 (taxable income	Э	And you are		
At least	But less than	Single or Married filing separately	Married filing jointly *	Head of a house- hold	At least	But less than	Single or Married filing separately	Married filing jointly *	Head of a house- hold	At least	But less than	Single or Married filing separately	Married filing jointly *	Head of a house- hold
60,	000	Your City o	of New York	k tax is:	62,	000	Your City o	of New Yorl	k tax is:	64,	000	Your City	of New Yo	ork tax is:
60,000 60,050 60,100 60,150	60,050 60,100 60,150 60,200	2,072 2,074 2,075 2,077	1,995 1,996 1,998 2,000	2,048 2,050 2,052 2,053	62,000 62,050 62,100 62,150	62,050 62,100 62,150 62,200	2,145 2,146 2,148 2,150	2,066 2,068 2,070 2,072	2,121 2,123 2,125 2,126	64,000 64,050 64,100 64,150	64,050 64,100 64,150 64,200	2,218 2,219 2,221 2,223	2,138 2,140 2,142 2,144	2,194 2,196 2,197 2,199
60,200 60,250 60,300 60,350	60,250 60,300 60,350 60,400	2,079 2,081 2,083 2,084	2,002 2,004 2,005 2,007	2,055 2,057 2,059 2,061	62,200 62,250 62,300 62,350	62,250 62,300 62,350 62,400	2,152 2,154 2,156 2,157	2,074 2,075 2,077 2,079	2,128 2,130 2,132 2,134	64,200 64,250 64,300 64,350	64,250 64,300 64,350 64,400	2,225 2,227 2,229 2,230	2,145 2,147 2,149 2,151	2,201 2,203 2,205 2,207
60,400 60,450 60,500 60,550	60,450 60,500 60,550 60,600	2,086 2,088 2,090 2,092	2,009 2,011 2,013 2,014	2,063 2,064 2,066 2,068	62,400 62,450 62,500 62,550	62,450 62,500 62,550 62,600	2,159 2,161 2,163 2,165	2,081 2,083 2,084 2,086	2,135 2,137 2,139 2,141	64,400 64,450 64,500 64,550	64,450 64,500 64,550 64,600	2,232 2,234 2,236 2,238	2,153 2,154 2,156 2,158	2,208 2,210 2,212 2,214
60,600 60,650 60,700 60,750	60,650 60,700 60,750 60,800	2,094 2,095 2,097 2,099	2,016 2,018 2,020 2,021	2,070 2,072 2,073 2,075	62,600 62,650 62,700 62,750	62,650 62,700 62,750 62,800	2,167 2,168 2,170 2,172	2,088 2,090 2,092 2,093	2,143 2,145 2,146 2,148	64,600 64,650 64,700 64,750	64,650 64,700 64,750 64,800	2,240 2,241 2,243 2,245	2,160 2,162 2,163 2,165	2,216 2,218 2,219 2,221
60,800 60,850 60,900 60,950	60,850 60,900 60,950 61,000	2,101 2,103 2,105 2,106	2,023 2,025 2,027 2,029	2,077 2,079 2,081 2,083	62,800 62,850 62,900 62,950	62,850 62,900 62,950 63,000	2,174 2,176 2,178 2,179	2,095 2,097 2,099 2,100	2,150 2,152 2,154 2,156	64,800 64,850 64,900 64,950	64,850 64,900 64,950 65,000	2,247 2,249 2,250 2,252	2,167 2,169 2,171 2,172	2,223 2,225 2,227 2,228
61,	000	Your City o	f New Yorl	k tax is:	63,	000	Your City o	f New Yorl	k tax is:	\$65,0	00 or n	nore use	schedul	e below:
61,000 61,050 61,100 61,150	61,050 61,100 61,150 61,200	2,108 2,110 2,112 2,114	2,030 2,032 2,034 2,036	2,084 2,086 2,088 2,090	63,000 63,050 63,100 63,150	63,050 63,100 63,150 63,200	2,181 2,183 2,185 2,187	2,102 2,104 2,106 2,108	2,157 2,159 2,161 2,163	If you are:		is at	but less	Your City of New York tax is:
61,200 61,250 61,300 61,350	61,250 61,300 61,350 61,400	2,115 2,117 2,119 2,121	2,038 2,039 2,041 2,043	2,092 2,094 2,095 2,097	63,200 63,250 63,300 63,350	63,250 63,300 63,350 63,400	2,188 2,190 2,192 2,194	2,109 2,111 2,113 2,115	2,165 2,166 2,168 2,170	Single or		65,000		\$2,253 plus 648% (.03648)
61,450	61,450 61,500 61,550 61,600	2,123 2,125 2,126 2,128	2,045 2,047 2,048 2,050	2,099 2,101 2,103 2,104	63,400 63,450 63,500 63,550	63,450 63,500 63,550 63,600	2,196 2,198 2,199 2,201	2,117 2,118 2,120 2,122	2,172 2,174 2,176 2,177	Married filing separate	ly		of	amount er \$65,000
61,650 61,700	61,650 61,700 61,750 61,800	2,130 2,132 2,134 2,136	2,052 2,054 2,056 2,057	2,106 2,108 2,110 2,112	63,600 63,650 63,700 63,750	63,750	2,203 2,205 2,207 2,209	2,124 2,126 2,127 2,129	2,179 2,181 2,183 2,185	Married filing jointly		65,000	3.5 of	\$2,173 plus 591% (.03591) amount er \$65,000
61,800 61,850 61,900	61,850 61,900 61,950 62,000	2,137 2,139 2,141 2,143	2,059 2,061 2,063 2,065	2,114 2,115 2,117 2,119	63,800 63,850 63,900	63,850 63,900	2,210 2,212 2,214 2,216	2,131 2,133 2,135 2,136	2,187 2,188 2,190 2,192			90,000	3.6 of	\$3,071 plus 648% (.03648) amount er \$90,000
* This	column r	nust also be	e used by	a qualifyir	ng widow((er)				-				
										Head of a househo	ld	65,000	3.6 of	\$2,229 plus 548% (.03648) amount er \$65,000
													31	



Albany - Erie

Use this list to find the name and code number of the public school district located in the county where you were a resident on December 31, 2002. (If you are a New York City resident, look for your listing after Nassau County.) Enter the school district name and code number at the top of the front of your return in the white spaces and boxes provided. If you do not know the name of your school district, contact your nearest public school.

Caution: You must enter your school district and code number even if you were absent temporarily, if the school your children attended was not in your school district, or if you had no children attending school. School aid may be affected if the school district or code number is not correct.

School district name School district code number

Albany

Albany 005
Berne-Knox-Westerlo 050
Bethlehem 051
Cairo-Durham 076
Cohoes 122
Duanesburg 153
Green Island 236
Greenville 240
Guilderland 246
Maplewood (Colonie) 371
Menands 388
Middleburgh 393
Mohonasen-Draper
(Rotterdam) 402
Niskayuna 439
North Colonie 443
Ravena-Coeymans-Selkirk 524
Schalmont (Rotterdam) 568
Schoharie 572
South Colonie 595
Voorheesville 660
Watervliet 674

Allegany

Alfred Almond 010
Andover 017
Arkport 021
Belfast 044
Bolivar-Richburg 054
Canaseraga 083
Cuba-Rushford 138
Fillmore 192
Friendship 209
Genesee Valley
(Angelica-Belmont) 018
Greenwood 242
Hinsdale 277
Keshequa (Dalton-Nunda) 320
Letchworth (Gainesville) 339
Pioneer (Yorkshire) 498
Portville 512
Scio 575
Wellsville 683
Whitesville 702

Broome

Afton 003
Bainbridge Guilford 031
Binghamton 053
Chenango Forks 107
Chenango Valley 108
Cincinnatus 113
Deposit 146
Greene 238
Harpursville 259
Johnson City 313
Maine Endwell 364
Marathon 372
Newark Valley 432
South Mountain-Hickory 720
Susquehanna Valley 627
Union-Endicott 651
Vestal 658
Whitney Point 703
Windsor 710

Cattaraugus

Allegany-Limestone 011 Cattaraugus-Little Valley 094

School district name School district code number

Cattaraugus (Cont'd)

Cuba-Rushford 138
Ellicottville 181
Forestville 198
Franklinville 205
Frewsburg 208
Gowanda 230
Griffith Institute
(Springville) 244
Hinsdale 277
Olean 462
Pine Valley (South Dayton) 497
Pioneer (Yorkshire) 498
Portville 512
Randolph 522
Randolph Academy 723
Salamanca 556
West Valley 690

Cayuga

Auburn 025 Cato Meridian 092 Groton 245 Hannibal 257 Homer 281 Jordan Elbridge 315 Moravia 407 Oswego 472 Port Byron 507 Red Creek 525 Skaneateles 588 Southern Cayuga 609 Union Springs 650 Weedsport 681

Chautauqua

Bemus Point 048
Brocton 067
Cassadaga Valley 091
Chautauqua Lake
(Mayville) 104
Clymer 119
Dunkirk 155
Falconer 189
Forestville 198
Fredonia 206
Frewsburg 208
Gowanda 230
Jamestown 306
Panama 479
Pine Valley (South Dayton) 497
Randolph 522
Ripley 536
Sherman 583
Silver Creek 587
Southwestern at Jamestown 611
Westfield 692

Chemung

Corning 132 Elmira 182 Elmira Heights 183 Horseheads 287 Newfield 436 Odessa Montour 460 Spencer Van Etten 613 Watkins Glen 675 Waverly 676

School district name School district code number

Chenango

Afton 003
Bainbridge Guilford 031
Brookfield 070
Chenango Forks 107
Cincinnatus 113
De Ruyter 141
Gilbertsville-Mt. Upton 222
Greene 238
Harpursville 259
Norwich 455
Otselic Valley (Georgetown-South Otselic) 606
Oxford 475
Sherburne-Earlville 582
Sidney 586
Unadilla Valley (New Berlin-South New Berlin) 422
Whitney Point 703

Clinton

Ausable Valley (Keeseville) 026 Beekmantown 043 Chateaugay 102 Chazy 105 N. Eastern Clinton 418 Northern Adirondack 453 Peru 492 Plattsburgh 503 Saranac (Dannemora) 560 Saranac Lake 561

Columbia

Chatham 103
East Greenbush 158
Germantown 221
Hudson 289
Kinderhook (Ichabod Crane) 294
New Lebanon 426
Pine Plains 496
Red Hook 526
Schodack 571
Taconic Hills (Copake) 632
Webutuck (Northeast) 680

Cortland

Cincinnatus 113
Cortland 134
De Ruyter 141
Dryden 152
Fabius-Pompey 187
Greene 238
Groton 245
Homer 281
Marathon 372
McGraw 385
Newark Valley 432
Tully 646
Whitney Point 703

Delaware

Andes 016
Bainbridge Guilford 031
Charlotte Valley 101
Delhi 144
Deposit 146
Downsville 150
Franklin 203
Gilboa Conesville 223
Hancock 256
Jefferson 310
Livingston Manor 349

School district name School district code number

Delaware (Cont'd)

Margaretville 375
Oneonta 464
Roscoe 545
Roxbury 547
Sidney 586
South Kortright 601
Stamford 620
Sullivan West (Delaware
Valley-Jeff YoungsvilleNarrowsburg) 143
Unatego (Otego-Unadilla) 649
Walton 663
Worcester 711

Dutchess

Arlington 022
Beacon 040
Carmel 089
Dover Union Free 149
Haldane (Philipstown) 249
Hyde Park 293
Millbrook 396
Pawling 483
Pine Plains 496
Poughkeepsie 514
Red Hook 526
Rhinebeck 531
Spackenkill 612
Taconic Hills (Copake) 632
Wappingers Falls 665
Webutuck (Northeast) 680

Erie

Akron 004 Alden 007 Amherst 719 Attica 024 Buffalo 073 Cheektowaga 106 Cheektowaga-Maryvale 378 Cheektowaga-Sloan 589 Clarence 114 Cleveland Hill 115 Depew 145 East Aurora 156 Eden 171 Frontier 210 Gowanda 230 Grand Island 232 Griffith Institute (Springville) 244 Hamburg 251 Holland 278 Iroquois 300 Kenmore-Town of Tonawanda 319 Lackawanna 326 Lackawanna 326 Lake-Shore (Evans-Brant) 330 Lancaster 332 Maryvale (Cheektowaga) 378 North Collins 442 Orchard Park 468 Pioneer (Yorkshire) 498 Silver Creek 587 Sloan (Cheektowaga) 589 Sweet Home 628 Tonawanda (City of) 638 West Seneca 689 Williamsville 706



School district name School district code number

Essex

Ausable Valley (Keeseville) 026 Crown Point 137 Elizabethtown-Lewis 179 Keene 317 Lake Placid 328 Minerva 399 Moriah 408 Newcomb 434 Putnam 517 Saranac Lake 561 Schroon Lake 573 Ticonderoga 636 Westport 696 Willsboro 707

Franklin

Ausable Valley (Keeseville) 026 Brasher Falls (St. Lawrence) 058 Brushton Moira 072 Chateaugay 102 Malone 365 Northern Adirondack 453 Salmon River 558 Saranac Lake 561 St. Regis Falls 619 Tupper Lake 647

Fulton

Amsterdam 015
Broadalbin-Perth 065
Dolgeville 148
Edinburg 173
Fonda Fultonville 197
Fort Plain 201
Galway 212
Gloversville 227
Johnstown 314
Mayfield 383
Northville 454
Oppenheim Ephratah 467
St. Johnsville 618
Wheelerville 698

Genesee

Akron 004 Albion 006 Alden 007 Alexander 008 Attica 024 Batavia 036 Brockport 066 Byron Bergen 075 Caledonia Mumford 077 Elba 177 Le Roy 338 Medina 387 Oakfield Alabama 458 Pavilion 482 Pembroke 487 Royalton Hartland 548

Greene

Wyoming 714

Cairo-Durham 076
Catskill 093
Coxsackie Athens 135
Gilboa Conesville 223
Greenville 240
Hunter Tannersville 291
Margaretville 375
Onteora 466
Ravena-Coeymans-Selkirk 524
Windham-Ashland-Jewett 709

School district name School district code number

Hamilton

Indian Lake 296 Inlet 298 Lake Pleasant 329 Long Lake 354 Northville 454 Piseco (Morehouse) 499 Poland 506 Raquette Lake 523 Wells 682

Herkimer

Adirondack (Boonville) 002
Cherry Valley-Springfield 616
Dolgeville 148
Fort Plain 201
Frankfort-Schuyler 202
Herkimer 268
Holland Patent 279
Ilion 295
Little Falls 346
Mohawk 401
Mount Markham (Bridgewater-W. Winfield) 412
New Hartford 424
Oppenheim Ephratah 467
Owen D. Young
(Hornesville) 474
Poland 506
Remsen 528
Richfield Springs 533
Sauquoit Valley 564
St. Johnsville 618
Town of Webb 639
West Canada Valley 685
Whitesboro 701

Jefferson

Alexandria Bay (Alexandria) 009 Belleville-Henderson 045 Carthage 090 Copenhagen 129 General Brown 217 Gouverneur 229 Hammond (Alexandria Common) 253 Indian River 297 La Fargeville 324 Lyme 356 Sackets Harbor (Hounsfield) 288 Sandy Creek 559 South Jefferson 600 Thousand Islands 634 Watertown 672

Lawis

Adirondack (Boonville) 002 Beaver River 041 Camden 079 Carthage 090 Copenhagen 129 Harrisville 261 Lowville 355 Sandy Creek 559 South Jefferson 600 South Lewis 602

Livingston

Avon 029 Caledonia Mumford 077 Canaseraga 083 Dansville 140 Geneseo 218

School district name School district code number

Livingston (Cont'd)

Honeoye 282 Honeoye Falls-Lima 283 Keshequa (Dalton-Nunda) 320 Le Roy 338 Livonia 350 Mount Morris 413 Naples 420 Pavilion 482 Perry 490 Wayland-Cohocton 677 Wheatland Chili 697 York 716

Madison

Brookfield 070
Canastota 084
Cazenovia 095
Chittenango 111
De Ruyter 141
East Syracuse-Minoa 167
Edmeston 174
Fabius-Pompey 187
Fayetteville-Manlius 370
Hamilton 252
Madison 361
Morrisville Eaton 411
Mount Markham (Bridgewater-W. Winfield) 412
Oneida (Sylvan Beach) 463
Otselic Valley (Georgetown-South Otselic) 606
Sherburne-Earlville 582
Sherrill 584
Stockbridge Valley 624
Unadilla Valley (New Berlin-South New Berlin) 422
Waterville 673

Monroe

Avon 029 Brighton 063 Brockport 066 Byron Bergen 075 Caledonia Mumford 077 Churchville Chili 112 East Irondequoit 160 East Rochester 165 Fairport 188 Gates Chili 216 Greece 235 Hilton 276 Holley 280 Honeoye Falls-Lima 283 Irondequoit (West Irondequoit) 299 East Irondequoit 160 Kendall 318 Penfield 488 Pittsford 500 Rochester 538 East Rochester 165 Rush Henrietta 549 Spencerport 614 Victor 659 Wayne 678 Webster 679 Wheatland Chili 697

Montgomery

Amsterdam 015 Broadalbin-Perth 065 Canajoharie 081 Cherry Valley-Springfield 616 Cobleskill-Richmondville 120 Duanesburg 153

School district name School district code number

Montgomery (Cont'd)

Fonda Fultonville 197
Fort Plain 201
Galway 212
Johnstown 314
Owen D. Young
(Hornesville) 474
Schalmont (Rotterdam) 568
Schoharie 572
Scotia Glenville 576
Sharon Springs 579
St. Johnsville 618

Nassau

Amityville 014 Baldwin 032 Bellmore 046 Bellmore-Merrick CHS* Bethpage 052 Carle Place 088
Cold Spring Harbor 123 East Meadow 162 East Rockaway 166 East Williston 168 Elmont 184 Farmingdale 191 Floral Park (Bellerose) 195 Franklin Square 204 Freeport 207 Garden City 214 Glen Cove 224 Great Neck 234 Hempstead 265 West Hempstead 687 Herricks 270 Hewlett Woodmere 272 Hicksville 273 Island Park 302 Island Trees 303 Jericho 311 Lawrence 337 Levittown 340 Locust Valley 352 Long Beach 353 Lynbrook 357 Malverne 366 Manhasset 368 Massapequa 379 Merrick 389 North Merrick 444 Mineola 398 New Hyde Park-Garden City Park 425 North Bellmore 441 North Merrick 444 North Shore (Sea Cliff) 448 Oceanside 459 Oyster Bay-East Norwich 476 Plainedge 501 Plainview-Old Bethpage 502 Port Washington 511 Rockville Centre 539 Roosevelt 544 Roslyn 546 Seaford 577 Sewanhaka* Svosset 630 Uniondale 652 Valley Stream CHS* Valley Stream Hempstead-13 655 Valley Stream Hempstead-24 656 Valley Stream Hempstead-30 657 Wantagh 664

West Hempstead 687

Westbury 691

Do not use a high school district (CHS) in Bellmore-Merrick, Sewanhaka or Valley Stream. Use the code number for the elementary school district where you live.



New York City - Schuyler

School district name School district code number

New York City

Bronx 068 Brooklyn (Kings County) 071 Manhattan (NY County) 369 Queens 519 Staten Island (Richmond County) 622

Niagara

Akron 004 Barker 035 Lewiston Porter 341 Lockport 351 Medina 387 Newfane 435 Niagara Falls 437 Niagara Wheatfield 438 North Tonawanda 450 Royalton Hartland 548 Star Point 621 Wilson 708

Oneida

Adirondack (Boonville) 002 Brookfield 070 Camden 079 Central Square 098 Clinton 117 Holland Patent 279 Madison 361 Mount Markham (Bridgewater-W. Winfield) 412 New Hartford 424 New York Mills 430 Oneida (Sylvan Beach) 463 Oriskany 469 Poland 506 Remsen 528 Rome 541 Sauquoit Valley 564
Sherrill (Vernon-Verona) 584
Stockbridge Valley 624
Town of Webb 639 Utica 653 Waterville 673 West Canada Valley 685 Westmoreland 695 Whitesboro 701

Onondaga

Baldwinsville 033 Cato Meridian 092 Cazenovia 095 Central Square 098 Chittenango 111 De Ruyter 141 East Syracuse-Minoa 167
Fabius-Pompey 187
Fayetteville-Manlius 370
Homer 281 Jamesville-Dewitt 307 James Ville-Dewitt 307 Jordan Elbridge 315 La Fayette 325 Liverpool 348 Lyncoultry 338 Marcellus 373 Moravia 407 North Syracuse 449 Onondaga 465 Phoenix 494 Skaneateles 588 Solvay 593 Syracuse 631 East Syracuse (Minoa) 167 North Syracuse 449 Tully 646 West Genesee (Camillus) 686 Westhill 694

School district name School district code number

Canandaigua 082 East Bloomfield (Bloomfield) 157 Geneva 219 Honeoye 282 Honeoye Falls-Lima 283 Livonia 350 Lyons 360 Manchester-Shortsville (Red Jacket) 527 Marcus Whitman (Gorham-Middlesex) 374 Naples 420 Newark 431 Palmyra-Macedon 478 Penn Yan 489 Phelps-Clifton Springs 493 Pittsford 500 Victor 659 Wayland-Cohocton 677

Orange

Chester 110 Cornwall 133 Eldred 178 Florida (S.S. Seward) 196 Goshen 228 Greenwood Lake 243 Haverstraw-Stony Point (North Rockland) 445 Highland Falls 275 Kiryas Joel Village 725 Marlboro 377 Middletown 394 Minisink Valley 400 Monroe Woodbury 403 Newburgh 433 Pine Bush 495 Port Jervis 510 Ramapo (Suffern) 626 Tuxedo 648 Valley (Montgomery) 405 Wallkill 662 Warwick Valley 668 Washingtonville 669

Orleans

Albion 006 Barker 035 Brockport 066 Byron Bergen 075 Holley 280 Kendall 318 Lyndonville 359 Medina 387 Oakfield Alabama 458 Royalton Hartland 548

Altmar Parish-Williamstown 012 Camden 079 Cato Meridian 092 Central Square 098 Fulton 211 Hannibal 257 Mexico 390 Oswego 472 Phoenix 494 Pulaski 516 Sandy Creek 559 South Jefferson 600

Otsego

Bainbridge Guilford 031 Charlotte Valley 101 Cherry Valley-Springfield 616 Cobleskill-Richmondville 120

School district name School district code number

Otsego (Cont'd)

Cooperstown 128 Edmeston 174 Franklin 203 Gilbertsville-Mt. Upton 222 Laurens 336 Milford 395 Morris 409 Mount Markham (Bridgewater-W. Winfield) 412 Oneonta 464 Owen D. Young (Hornesville) 474 Richfield Springs 533 Schenevus (Andrew S. Draper) 570 Sharon Springs 579 Sidney 586 Unadilla Valley (New Berlin-South New Berlin) 422 Unatego (Otego-Unadilla) 649 Worcester 711

Putnam

Brewster 060 Carmel 089 Carmei 089 Garrison 215 Haldane (Philipstown) 249 Lakeland (Shrub Oak) 331 Mahopac 363 North Salem 447 Pawling 483 Putnam Valley 518 Wappingers Falls 665

Rensselaer

Averill Park (George Washington) 027 Berlin 049 Berittonkill (Brunswick Central) 064 Cambridge 078 East Greenbush 158 Hoosic Valley 284 Hoosick Falls 285 Kinderhook (Ichabod Crane) 294 Lansingburgh 334 Mechanicville 386 New Lebanon 426 North Greenbush (Williams) 704 Rensselaer 530 Schodack 571 Stillwater 623 Troy 642 Wynantskill 713

Rockland

Clarkstown (New City) 423 East Ramapo (Spring Valley) 615 Haverstraw-Stony Point (North Rockland) 445 Nanuet 419 Nyack 457 Pearl River 484 Ramapo (Suffern) 626 S. Orangètown 605

St. Lawrence

Alexandria Bay (Alexandria) 009 Brasher Falls (St. Lawrence) 058 Brushton Moirá 072 Canton 087 Clifton Fine 116 Colton Pierrepont 124 Edwards-Knox 724 Gouverneur 229

School district name School district code number

St. Lawrence (Cont'd)

Hammond (Alexandria Common) 253 Harrisville 261 Hermon Dekalb 269 Heuvelton 271 Indian River 297 Lisbon 345 Madrid Waddington 362 Massena 380 Morristown 410 Norwood Norfolk 456 Ogdensburg 461 Parishville-Hopkinton 480 Potsdam 513 Salmon River 558 St. Regis Falls 619 Tupper Lake 647

Saratoga

Amsterdam 015 Ballston Spa 034
Broadalbin-Perth 065 Burnt Hills-Ballston Lake 074 Corinth 131 Edinburg 173
Galway 212
Hadley Luzerne 247
Hudson Falls 290
Mechanicville 386 Niskayuna 439 Northville 454 Saratoga Springs 562 Schuylerville 574 Scotia Glenville 576 Shenendehowa 581 South Glens Falls 597 Stillwater 623 Waterford-Halfmoon 670

Schenectady

Amsterdam 015 Burnt Hills-Ballston Lake 074 Duanesburg 153 Galway 212 Mohonasen-Draper (Rotterdam) 402 Niskayuna 439 Schalmont (Rotterdam) 568 Schenectady 569 Schoharie 572 Scotia Glenville 576 South Colonie 595

Schoharie

Berne-Knox-Westerlo 050 Cairo-Durham 076 Canajoharie 081 Charlotte Valley 101 Cobleskill-Richmondville 120 Duanesburg 153 Fonda Fultonville 197 Gilboa Conesville 223 Greenville 240 Jefferson 310 Middleburgh 393 Schoharie 572 Sharon Springs 579 Stamford 620

Schuyler

Bradford 057 Corning 132 Dundee 154 Hammondsport 254 Horseheads 287 Odessa Montour 460 South Seneca 607



School district name School district code number

Schuyler (Cont'd)

Spencer Van Etten 613 Trumansburg 643 Watkins Glen 675

Seneca

Clyde-Savannah 118 Geneva 219 Lyons 360 Phelps-Clifton Springs 493 Romulus 542 Seneca Falls 578 South Seneca 607 Trumansburg 643 Waterloo (Border City) 671

Steuben

Addison 001 Alfred Almond 010 Andover 017 Arkport 021 Avoca 028 Bath (Haverling) 037 Bradford 057 Campbell-Savona 080 Canaseraga 083 Canisteo 086 Corning 132
Dansville 140 Elmira 182 Greenwood 242 Hammondsport 254 Hornell 286 Jasper-Troupsburg 308 Naples 420 Penn Yan 489 Prattsburg 515 Wayland-Cohocton 677 Whitesville 702

Suffolk

Amagansett 013 Amityville 014 Babylon 030 North Babylon 440 West Babylon 684 Bay Shore 038 Bayport Blue Point 039 Brentwood 059 Bridgehampton 062 Center Moriches 096 Central Islip 097 Cold Spring Harbor 123 Commack 125 Comsewogue (Brookhaven) 126 Connetquot 127 Copiague 130
Deer Park 142
East Hampton 159 East Islip 161 East Moriches 163 East Quogue 164
Eastport 170
Eastport-South Manor CHS* Elwood 186 Farmingdale 191 Fire Island (Ocean Beach) 193 Fishers Island 194 Greenport 239 Half Hollow Hills 250 Hampton Bays 255 Harborfields 258 Hauppauge 264 Huntington 292 South Huntington 599 Islip 304 Central Islip 097

East Islip 161

School district name School district code number

Suffolk (Cont'd)

West Islip 688 Kings Park 321 Lindenhurst 344
Longwood (Middle Island) 392
Mattituck (Cutchogue) 382
Middle Country 391
Miller Place 397
Montauk 404 Montauk 404 Mount Sinai 414 New Suffolk 429 North Babylon 440 Northport-East Northport 452 Oysterponds 477
Patchogue-Medford 481
Port Jefferson 509 Quogue 521 East Quogue 164 Remsenburg-Speonk 529 Riverhead 537 Rocky Point 540 Sachem (Holbrook) 553 Sag Harbor 554
Sagaponack 555
Sayville 566
Shelter Island 580 Shoreham-Wading River 585 Smithtown 590 South Country (South Haven) 596
South Huntington 599
South Manor (West Manor) 603
Southold 610 Springs 617 Three Village 635 Tuckahoe Common (Southampton) 645 Wainscott 661 West Babylon 684 West Islip 688 Westhampton Beach 693 William Floyd (Mastic Beach) 381 Wyandanch 712

Sullivan

Eldred 178
Ellenville 180
Fallsburgh 190
Liberty 342
Livingston Manor 349
Minisink Valley 400
Monticello 406
Pine Bush 495
Port Jervis 510
Sullivan West (Delaware Valley-Jeff Youngsville-Narrowsburg) 143
Roscoe 545
Tri Valley 640

Tioga

Candor 085 Dryden 152 Ithaca 305 Maine Endwell 364 Marathon 372 Newark Valley 432 Owego-Apalachin 473 Spencer Van Etten 613 Tioga 637 Union-Endicott 651 Vestal 658 Waverly 676 Whitney Point 703

Tompkins

Candor 085

School district name School district code number

Tompkins (Cont'd)

Cortland 134 Dryden 152 Groton 245 Homer 281 Ithaca 305 Lansing 333 Moravia 407 Newark Valley 432 Newfield 436 Odessa Montour 460 Southern Cayuga 609 Spencer Van Etten 613 Trumansburg 643

Ulster

Ellenville 180
Fallsburgh 190
Highland 274
Kingston 322
Livingston Manor 349
Margaretville 375
Marlboro 377
New Paltz 427
Onteora 466
Pine Bush 495
Rondout Valley 543
Saugerties 563
Tri Valley (Montgomery) 405
Wallkill 662

Warren

Bolton 055 Corinth 131 Glens Falls 225 Glens Falls Common (Abraham Wing) 226 Hadley Luzerne 247 Hudson Falls 290 Johnsburg 312 Lake George 327 Minerva 399 North Warren 451 Queensbury 520 Schroon Lake 573 Ticonderoga 636 Warrensburg 666

Washington

Argyle 020 Cambridge 078 Fort Ann 199 Fort Edward 200 Granville 233 Greenwich 241 Hartford 262 Hoosick Valley 284 Hoosick Falls 285 Hudson Falls 290 Lake George 327 Putnam 517 Salem 557 Schuylerville 574 Stillwater 623 Whitehall 700

Wayne

Cato Meridian 092 Clyde-Savannah 118 Gananda 213 Lyons 360 Marion 376 North Rose-Wolcott 446 Newark 431 Palmyra-Macedon 478 Penfield 488 Phelps-Clifton Springs 493 Port Byron 507

School district name School district code number

Wayne (Cont'd)

Red Creek 525 Sodus 592 Victor 659 Wayne 678 Webster 679 Williamson 705

Westchester

Ardsley 019 Armonk (Byram Hills) 023 Bedford (Mt. Kisco) 042 Blind Brook-Rye (Ridge Street) 535 Briarcliff Manor 061 Bronxville 069 Chappaqua 100 Croton Harmon 136 Dobbs Ferry 147 Eastchester 169 Edgemont 172 Elmsford 185 Greenburgh 237 Harrison 260 Hastings-on-Hudson 263 Hendrick Hudson 267 Irvington 301 Katonah Lewisboro 316 Lakeland (Shrub Oak) 331 Mamaroneck 367 Mt. Pleasant Central 417 Mount Vernon 416 New Rochelle 428 North Salem 447 Ossining 471 Peekskill 485 Pelham 486 Pleasantville 504 Pocantico Hills 505 Port Chester-Rye 508 Putnam Valley 518 Rye 551 Rye Neck 552 Scarsdale 567 Somers 594 Tarrytown 633 Tuckahoe 644 Valhalla 654 White Plains 699 Yonkers 715 Yorktown Heights (Yorktown) 717

Wyoming

Alden 007 Alexander 008 Attica 024 Fillmore 192 Holland 278 Iroquois 300 Keshequa (Dalton-Nunda) 320 Letchworth (Gainesville) 339 Pavilion 482 Perry 490 Pioneer (Yorkshire) 498 Warsaw 667 Wyoming 714 York 716

Yates

Dundee 154 Geneva 219 Marcus Whitman (Gorham-Middlesex) 374 Naples 420 Penn Yan 489 Prattsburg 515



Employee's Withholding Allowance Certificate

New York State • City of New York • City of Yonkers

	First name and middle initial	Last name		Your social security numb	er	
					1	
l g	Permanent mailing address (number and street or rural route)	Apartment number	1_		_
Print or type	Termanent maning address (number and sireet or rurar route	,	Apartment namber	☐ Single/Head of house	hold	☐ Married
2				Marriad but withhold	at biadaan	ainala rata
] <u>:</u>				Married, but withhold	at nigner	single rate
۱"	City, village, or post office	State	ZIP code	☐ Qualifying widow(er)		
				Note: If married but legally	senarateo	d check the
				Single/Head of house		
	Complete	the worksheet on pa	ge 3 before making ar	ny entries.		
١						
1	Total number of allowances you are claiming		•	• •		
	(from line 20)				1.	
Lin	es 2 and 3 apply only to city of New York t	avnavere				
	es 2 and 6 apply only to only of New York t	axpayers.				
2 /	Allowances for New York State credits, if appl	icable (from lines 8 th	rough 13 on page 3)		2.	
3 -	Fotal number of allowances for city of New Yo	rk (subtract line 2 fron	n line 1)		3.	
		(- /		0.	
Us	e lines 4, 5, and 6 below to have additional	withholding per pay	period under special	agreement with your en	nploye	r.
4 1	New York State amount				4.	
5 (City of New York amount				5.	
6 (City of Vankara amount					
0 (City of Yonkers amount				6.	
	rtify that I am entitled to the number of withholding	allowances claimed on	this certificate.			
Em	ployee's signature			Date		
	ployer's name and address			Employer identification nur	nber	
(Em	ployer: complete this section only if you must send a copy of this	form to the NYS Tax Departmer	nt.)			
Emi	ployers only: Please check the appropriate	box(es) to indicate wh	v vou are sending a co	py of this form to New Yor	k State):
		,	, ,			
	Employee is a new hire					
	Employee claims more that	n 14 exemption allow	ances for New York Sta	tο		
	Limployee claims more the	ar i a exemplion allow	unossion insw tolk sla			
_						

Need help?

Tax information: 1 800 225-5829
Forms and publications: 1 800 462-8100

Refund status: Access our Web site or call 1 800 443-3200

Electronically filed: 1 800 353-0708 Direct deposit refunds: 1 800 321-3213

From areas outside the U.S. and outside Canada: (518) 485-6800

Fax-on-demand forms: 1 800 748-3676

Hearing and speech impaired (telecommunications device for the

deaf (TDD) callers only): 1 800 634-2110.

Internet access: www.tax.state.ny.us

Estimated tax: Access our Web site to check your balance and reconcile your account.

Privacy notification

The Commissioner of Taxation and Finance may collect and maintain personal information pursuant to the New York State Tax Law, including but not limited to, sections 171, 171-a, 287, 308, 429, 475, 505, 697, 1096, 1142, and 1415 of that Law; and may require disclosure of social security numbers pursuant to 42 USC 405(c)(2)(C)(i).

This information will be used to determine and administer tax liabilities and, when authorized by law, for certain tax offset and exchange of tax information programs as well as for any other lawful purpose.

Information concerning quarterly wages paid to employees is provided to certain state agencies for purposes of fraud prevention, support enforcement, evaluation of the effectiveness of certain employment and training programs and other purposes authorized by law.

Failure to provide the required information may subject you to civil or criminal penalties, or both, under the Tax Law.

This information is maintained by the Director of Records Management and Data Entry, NYS Tax Department, W A Harriman Campus, Albany NY 12227; telephone 1 800 225-5829. From areas outside the United States and outside Canada, call (518) 485-6800.

This page was intentionally left blank.

Employee's Withholding Allowance Certificate Worksheet

Part I - Complete this part to figure your withholding allowances.

7	Enter the number of dependents that you will claim on your state return (do not include yourself or, if married, your spouse)	7.
For lin	nes 8, 9, and 10, enter "1" for each credit you expect to claim on your state return.	
8	College tuition credit	8. —
9	New York State household credit	
10	Real property tax credit	10.
For lin	nes 11 and 12, enter "3" for each credit you expect to claim on your state return.	
11	Child and dependent care credit	
12	Earned income credit	12.
13	Other credits (see instructions)	13.
For lin	nes 14 and 15, enter "2" if either situation applies.	
14	Head of household status and only one job	
15	Married couples with only one spouse working and only one job	15
16	Enter an estimate of your federal adjustments to income, such as alimony you will pay for the tax year and deductible IRA	
	contributions you will make for the tax year. Total estimate \$ Divide this estimate by \$1,000. Drop any fraction	and
	enter the number	16. ————
17	If you expect to itemize deductions on your state tax return, complete Part II	
	below and enter the number from line 26. All others enter "0"	17.
18	Add lines 7 through 17	18.
19		
	appropriate number from Part III below. All others enter "0"	19.
20	Subtract line 19 from line 18. Enter the result, including negative amounts, here and on line 1. If your	
	employer cannot accommodate negative allowances, enter "0" here and on line 1 and see Withholding allowances in the	
	instructions. (If you have more than one job, or if you and your spouse both work, see instructions.)	20.

Part II - Complete this part only if you expect to itemize deductions on your state return.

	Enter your estimated federal itemized deductions for the tax year		
	Subtract line 22 from line 21		
24	Based on your federal filing status, enter the applicable amount from the table below	24.	
	Standard deduction table		
	Single (cannot be claimed as a dependent) \$ 7,500 Qualifying widow(er)		
25	Subtract line 24 from line 23 (if line 24 is larger than line 23, enter "0" here and on line 17 above)	25.	
26	Divide line 25 by \$1,000. Drop any fraction and enter the result here and on line 17 above	26.	

Part III - Chart for married couples with both spouses working whose combined income from all sources is between \$100,000 and \$150,000. Use this chart to compute either the number of allowances to transfer to Part I, line 19, or the dollar amount to transfer to line 4 of Form IT-2104 to request additional withholding. All others do not have to use this chart.

Total income of both spouses	\$100,000 to 105,000	\$105,000 to 110,000	\$110,000 to 115,000	\$115,000 to 120,000	\$120,000 to 125,000	\$125,000 to 130,000	\$130,000 to 135,000	\$135,000 to 140,000	\$140,000 to 145,000	\$145,000 to 150,000
Allowances for higher wage earner with wages under \$90,000,*or additional withholding per week **	1 \$1.50	2 \$3.00	3 \$4.50	4 \$6.00	5 \$7.50	6 \$9.00	7 \$10.50	8 \$12.00	9 \$13.50	10 \$15.00
Allowances for higher wage earner with wages between \$90,000 and \$110 or additional withholding per week **	,000, *		1 \$1.50	2 \$3.00	3 \$4.50	4 \$6.00	5 \$7.50	6 \$9.00	7 \$10.50	8 \$12.00
Allowances for higher wage earner with wages between \$110,000 and \$12 or additional withholding per week **	0,000, *						. 1 \$1.50	2 \$3.00	3 \$4.50	4 \$6.00
Allowances for higher wage earner with wages between \$120,000 and \$130 or additional withholding per week**	0,000, *								1 \$1.50	2 \$3.00
Higher wage earner with wages over \$130,000 * Transfer the number of allowances to Part I, line 19, above. ** Transfer the dollar amount to line 4 of Form IT-2104. If paid other	than weekl	v adjust this	amount acc	ordingly				no additiona	al withholdin	g is require

Who should file this form

The certificate, Form IT-2104, is completed by an employee and given to the employer to instruct the employer how much New York State (and New York City and Yonkers) tax to withhold from the employee's pay. The more allowances claimed, the lower the amount of tax withheld

If you do not file Form IT-2104, your employer may use the same number of allowances you claimed on federal Form W-4. Due to differences in tax law, this may result in the wrong amount of tax withheld for New York State, New York City, and Yonkers. Complete Form IT-2104 each year and file it with your employer if the number of allowances you may claim is different than on federal Form W-4 or has changed. Common reasons for completing a new Form IT-2104 each year include the following:

- you started a new job;
- you are no longer a dependent;
- your individual circumstances may have changed (for example, you were married or have an additional child);
- you itemize your deductions on your personal income tax return;
- you claim allowances for New York State credits;
- you owed tax or received a large refund when you filed your personal income tax return for the past year;
- you have significantly more or less income from other sources or from another job;
- you no longer qualify for exemption from withholding; or
- you have been advised by the Internal Revenue Service that you are entitled to fewer allowances than claimed on your original federal Form W-4, and the disallowed allowances were claimed on your original Form IT-2104.

Employee: detach and give first page to your employer; retain pages 3 and 4 for your records.

Exemption from withholding

You cannot use this Form IT-2104 to claim exemption from withholding.

To claim exemption from income tax withholding, you **must** file Form IT-2104-E, *Certificate of Exemption from Withholding*, with your employer. You must file a new certificate each year that you qualify for exemption. This exemption from withholding is allowable only if you had no New York income tax liability in the prior year, you expect none in the current year, **and** you are over 65 years of age, under 18, or a full-time student under 25. If you are a dependent who is under 18 or a full-time student, you may owe tax if your income is more than \$3,000.

Withholding allowances

You may **not** claim a withholding allowance for yourself or, if married, your spouse. Claim the number of withholding

Instructions

allowances you figure in Part I on page 3 of this form. If you want more tax withheld, you may claim fewer allowances. If you arrive at negative allowances (less than zero) on lines 1, 3, or 20, and your employer cannot accommodate negative allowances, enter "0" and ask your employer to withhold an additional dollar amount each pay period by completing lines 4, 5, and 6 on the allowance certificate. For each negative allowance claimed, you should have an additional \$2 of tax withheld each week. You may also consider filing estimated tax, especially if you have significant amounts of non-wage income. Estimated tax requires that payments be made by the employee directly to the Tax Department on a quarterly basis. For more information, see the instructions for Form IT-2105, Estimated Income Tax Payment Voucher. If you need assistance, see Need help? on page 1. If you claim more than 14 allowances, your employer must send a copy of your Form IT-2104 to the New York State Tax **Department.** You may then be asked to verify your allowances.

Income from sources other than wages — If you have more than \$1,000 of income from sources other than wages (such as interest, dividends, or alimony received), reduce the number of allowances claimed on line 1 of the IT-2104 certificate by one for each \$1,000 of nonwage income. If you arrive at negative allowances (less than zero), see Withholding allowances above.

Other credits (line 13) — If you will be eligible to claim any credits other than the credits listed, such as an investment tax credit, you may claim additional allowances as follows:

If you expect your New York adjusted gross income to be less than \$50,000, divide the amount of the expected credit by 60 and enter the result (round to the nearest whole number) on line 13.

If you expect your New York adjusted gross income to be more than \$50,000, divide the amount of the expected credit by 70 and enter the result (round to the nearest whole number) on line 13.

Example: You expect your New York adjusted gross income to exceed \$50,000. In addition, you expect to receive a flow-through of an investment tax credit from the S corporation of which you are a shareholder. The investment tax credit will be \$160. Divide the expected credit by 70. 160/70 = 2.2857. The additional withholding allowance(s) would be 2. Enter 2 on line 13.

Married couples with both spouses working — If you and your spouse both work, you should each file a separate IT-2104 certificate with your respective employers. You should each check the box Married, but withhold at higher single rate on the certificate front, and divide the total number of allowances that you compute on line 20 between you and your working spouse. Your withholding will better match your total tax if the higher wage-earning spouse claims all of the couple's allowances and the lower wage-earning spouse claims zero allowances. Do not

claim more total allowances than you are entitled to. If the total income of you and your spouse is between \$100,000 and \$150,000, use the chart in Part III to compute the number of allowances to transfer to Part I, line 19.

Taxpayers with more than one job — If you have more than one job, file a separate IT-2104 certificate with each of your employers. Be sure to claim only the total number of allowances that you are entitled to. Your withholding will better match your total tax if you claim all of your allowances at your higher-paying job and zero allowances at the lower-paying job. In addition, to make sure that you have enough tax withheld, if you are a single taxpayer or head of household with two or more jobs, reduce the number of allowances by two on line 1 on the certificate you file with your higher-paying job employer. If you arrive at negative allowances (less than zero), see Withholding allowances above.

Dependents — If you are a dependent of another taxpayer and expect your income to exceed \$3,000, you should reduce your withholding allowances by one for each \$1,000 of income over \$2,500. This will ensure that your employer withholds enough tax.

Following the above instructions will help to ensure that you will not owe additional tax when you file your return.

Heads of households with only one job

If you will use the head-of-household filing status on your state income tax return, check the *Single/Head of household* box on the front of the certificate. If you have only one job, you may also wish to claim two additional withholding allowances on Part I, line 14.

Married couples with only one spouse working

If your spouse does not work and has no income subject to state income tax, check the *Married* box on the front of the certificate. You may also wish to claim two additional allowances on Part I, line 15.

Avoid underwithholding

Form IT-2104, together with your employer's withholding tables, is designed to ensure that the correct amount of tax is withheld from your pay.

If you fail to have enough tax withheld during the entire year, you may have a large tax liability when you file your return. The Tax Department must assess interest and may impose penalties in certain situations in addition to the tax liability. Even if you do not file a return, we may determine that you owe personal income tax, and we may assess interest and penalties on the amount of tax that you should have paid during the year.

Penalty - A penalty of \$500 may be imposed for any false statement you make that decreases the amount of money you have withheld from your wages. You may also be subject to criminal penalties.

Index to Instructions

Accumulation distribution credit 43 ACRS deduction 20, 24
Additions 18, 19, 20, 21, 40
Alternative fuels credit 42, 44
Alzheimer's Disease Assistance Fund 31, 36 Amended return 11 Americans with Disabilities Act 2, back cover Armed forces, members of 6

В

Beneficiaries (estates and trusts) 5, 11, 18 Breast Cancer Research and Education

Change of resident status (see Nonresidents and part-year residents 6) Changes in your federal income (see Amended Resident Income Tax Return 11)
Checklist 38
Child and dependent care credit 6, 32, 59
Child's investment income 5
City of NY taxes 5, 6, 29, 30, 43
City of Yonkers taxes 5, 6, 30
Claim of right credit 46
Collection of debts from refund 34
College choice tuition savings deduction/earnings distributions 22
College choice tuition savings distributions 19
College tuition credit 4, 6, 32, 41, 63
Computer filled-in returns 13 Resident Income Tax Return 11) Computer filled-in returns 13
Credit add-backs 42
Credits against tax 4, 13, 28 - 30, 32, 33
Credit card payment option 35

Deceased taxpayers 6, 16, 37 Deductions NY itemized 8, 11, 26, 39, 40 standard 2, 4, 8, 17, 26 standard 2, 4, 8, 17, 26
Deferred compensation; government distributions 4, 22
Defibrillator credit 43
Dependents, exemptions for 2, 26
Depreciation 11, 20, 24
Direct deposit 34
Direct deposit 34 Disability income exclusion 11 Disclaiming of spouse's debt 6, 34

Ε

Earned income credit 4, 6, 32, 57
E-file 7, 8, 10
Electronic funds withdrawal 10
Electronic services 7, 13, 15, 33
Electronic signatures 10
Empire zone (EZ) credits 13, 33, 42 - 46
Estates and trusts 5, 11, 18 Estates and trusts 5, 11, 18
Estimated income tax 11, 13, 33, 35
Extension of time to file 12

Farmers school tax credit 5, 21
Fax-on-demand forms ordering system back cover (see Need help?) Federal (IRS) changes 11 income and adjustments 17 pensions 22 Filing requirements 5, 6, 7 Filing status 16 Filling in your tax return 16 Financial services industry (FSI) credits 42, 44, 45 Fraudulent returns 14

G

Green building credit 45

Hearing and speech impaired hotline; TTD back cover (see *Need help?*)
Historic barns rehabilitation credit 43 Household credit City of NY 29 NY State 28 How to avoid mistakes 2 How to get New York City forms 5, 18, 30

Industrial or manufacturing business (IMB) credit 46 Innocent spouse relief 6, 16 Installment payments 35 Interest and penalties 14 Investment credit 42, 43, 45 IRC 125 amount 2, 21

Lake Placid Olympic Fund 31
Line instructions
Form IT-200 47 through 53
Form IT-201 16 through 38
Form IT-201-ATT 39 through 46
Form IT-214 54 through 56
Form IT-215 57, 58
Form IT-216 59 through 62
Form IT-272 63, 64
Living quarters in NYC 16
Long-term care insurance credit 4 Long-term care insurance credit 4, 45
Long-term residential care deduction 25
Lottery distributions (see *Wage and tax statements* 13) 33
Low-income housing credit 45

MABSTOA pensions 2, 19, 21 Minimum income tax 11, 43 Missing and exploited children clearinghouse fund (MECC) 31

Name, address, and social security number 13, 16, 37 Nonobligated spouse 2, 6, 34 Nonrefundable credits: New York City 30, 45 New York State 28, 43 - 45 Nonresident; New York State, New York City, Yonkers 5, 6, 7

Optional retirement program 2, 19, 22 Other forms you may have to file 11 Other NY State/City of New York taxes 28, 30, 42, 43

Paid preparers 13, 14, 38
Partnerships/limited liability companies 5, 18, 39
Part-year NY State resident 6, 7
Past-due support/legally enforceable debt 34
Payments 33 - 35
Peel-off label 2, 4, 37
Pensions and annuities 22
Permanent home address 37
Privacy notification 14
Private delivery services 12, 38
Public employee 414(h) retirement contributions 2, 19

Q
QETC - qualified emerging technology company credits 5, 9, 13, 42, 44
QETI - qualified emerging technology
investments 21, 25
QEZE credit for real property taxes 4, 42, 43, 46
Capitate by bridge bloods 42, 44 Qualified hybrid vehicles 42, 44

Real property tax credit (see also *Homeowners and renters* 5) 32, 54 - 56 Refundable credits 13, 32, 33, 45, 46 Refunds 13, 34 collection of debts 34 direct deposit 34 disclaiming of spouse's debt 34 Reminders 2, 13 Resident credit 43 Resident credit against separate tax on lump-sum distributions 42

Resident; New York State, New York City, Yonkers 5, 6, 7, 16 Residential fuel oil storage tank credit 4, 45 Resolving tax problems back cover Return a Gift to Wildlife 31, 36 Return assembly 38

S
S corporations 18, 19, 21, 24, 25
School district names and codes 37, 81 through 84
School tax credit, City of NY only 6, 17, 32, 33
Separate tax on lump-sum distributions 11, 42, 43
Simplified instructions with worksheet 17
Signatures 13, 37, 38
Social security numbers 2, 13, 16, 37
Solar and wind energy systems 20, 44
Solar electric generating equipment 43
Special additional mortgage recording tax credit carryover 44
Statute of limitations 12
Subtractions 22 through 25 Subtractions 22 through 25

2D barcode page 35, 38 2D barcode page 35, 38
Tables
contents 3
household credit
City of NY 29
New York State 28
school tax credit (NY City only) 32, 33
standard deduction 26
tax - City of NY 73 through 80
tax - New York State 65 through 72
Tax computation 26, 27
Tax due (amount you owe) 2, 35
Tax rates 72, 80 Tax rates 72, 80 Tax races 72, 80
Tax records 13, 15
Tax relief for 9/11 victims 4
Tax withheld 33
Telephone assistance back cover (see Need help?)
Third-party designee 4, 36

Unincorporated business tax (UBT) credit for New York U.S. citizens abroad 7, 12

Victims of Nazi persecution 25 Voluntary gifts/contributions 31, 36

Wage and tax statements 13, 15, 33, 38 Web site (Internet access) back cover (see *Need help?*)
When to file 12
Which form to file 8, 9, 10 Whole dollar amounts 13, 16 Who must file 5, 6, 7 Withholding allowance for 2003 13 (see Form IT-2104) Worksheets Worksheet 5 41 college choice tuition savings deduction/earnings distributions 22 distributions 22
dependent exemption 26
itemized deduction adjustment
Worksheets 3 and 4 40
long-term care adjustment 39
simplified instructions 17
subtraction adjustment limitation 39 tax computation (1 and 2) 27 which deduction is larger 8

Yonkers 5, 30, 33 estimated tax 34 nonresident earnings tax 5, 6, 30 part-year income tax surcharge 30 resident income tax surcharge 5, 30 tax withheld 33 worksheet 30 Your rights under the Tax Law 7

Zone equivalent area (ZEA) 44, 46

Need help?

Need help?



Telephone assistance is available from 8 a.m. to 5:55 p.m. (eastern time), Monday through Friday.

For tax information:	1 800 225-5829			
To order forms and publications:	1 800 462-8100			
Refund status: (electronically filed)	1 800 353-0708			
(direct deposit)	1 800 321-3213			
(all others)	1 800 443-3200			
(Automated service for refund status is available				
24 hours a day, 7 days a week.)				
From areas outside the U.S. and				



Fax-on-demand forms: Forms are available 24 hours a day,

7 days a week. 1 800 748-3676

(518) 485-6800



Internet access: www.tax.state.nv.us

outside Canada:

(for forms, publications, your refund status, to check your estimated tax account, and other information)



Hotline for the hearing and speech impaired:

1 800 634-2110 from 8 a.m. to 5:55 p.m. (eastern time), Monday through Friday. If you do not own a telecommunications device for the deaf (TDD), check with independent living centers or community action programs to find out where machines are available for public use.



Persons with disabilities: In compliance with the Americans with Disabilities Act, we will ensure that our lobbies, offices, meeting rooms, and other facilities are accessible to persons with disabilities. If you have questions about special accommodations for persons with disabilities, please call 1 800 225-5829.



If you need to write, address your letter to:

NYS TAX DEPARTMENT TAXPAYER CONTACT CENTER W A HARRIMAN CAMPUS AI BANY NY 12227

Resolving tax problems

The best ways to avoid tax problems are to keep accurate tax records and to stay on top of current tax requirements. These instructions contain information that can help you do both; the instructions list free publications you can order and give toll-free numbers you can call for answers to your specific questions.

Most tax problems can be resolved informally. If your refund is late, call our toll-free refund information number; if you receive a tax deficiency notice that you think is in error, promptly call the number listed on the notice. These instructions also list a toll-free number for ordering any forms you might need.

If you have a problem with the Tax Department which you have not been able to resolve through normal channels, or if for any reason you have a complaint about the Tax Department, call toll free 1 800 225-5829. From areas outside the U.S. and Canada, call (518) 485-6800.

Our representatives will, depending upon the nature of your complaint, either give you the address and phone number of the Problem Resolution Officer in your area, or refer your complaint for further investigation and analysis.

Our Problem Resolution Officers are available to assist you when you have repeatedly attempted to clear up a difficulty and you have been unable to do so.

Problem Resolution Officers help remedy specific taxpayer circumstances that have not been resolved through routine department procedures.

If you have made two or more attempts to resolve your problem and feel that you aren't getting anywhere, you may want to turn to our Problem Resolution Program. The program is set up specifically for taxpayers who have tried to resolve their problems through the normal channels but have been unsuccessful.

Only a relative handful of tax problems fail to be resolved by these informal means. However, if you are issued a Notice of Deficiency or a refund denial and you feel that the Tax Department has made a mistake, you still have a number of options available to you:

- You can request a conciliation conference through the Bureau of Conciliation and Mediation Services. The conference is conducted informally by a conferee who issues an order that is binding on the Tax Department, but not on you (you can appeal by filing a petition for a formal hearing, as explained below). To set up a conference, get a Request for Conciliation Conference by calling toll free 1 800 462-8100 or by writing to the Bureau of Conciliation and Mediation Services, NYS Tax Department, W A Harriman Campus, Albany NY 12227.
- You can request a small claims hearing before an impartial presiding officer if the disputed amount is within certain dollar limitations set by the Rules of Practice and Procedure. The presiding officer's decision is final, but at any time before the end of the small claims hearing, you can request a transfer to a formal hearing before an administrative law judge. A copy of the Rules of Practice and Procedure will be sent to you when you request a petition form as explained below.
- You can file a petition for a tax appeals hearing. The hearing is held before an administrative law judge, and both you and the Tax Department may appeal the judge's decision to the Tax Appeals Tribunal. The Tax Department cannot seek a review of the Tribunal's decision, but you can by instituting an Article 78 proceeding in the Appellate Division of the State Supreme Court. You can get the petition forms by writing to the Division of Tax Appeals, Riverfront Professional Tower, 500 Federal Street, 4th Floor, Troy, NY 12180-2894

Regardless of which appeal option you exercise, you may appear on your own behalf or you may have an authorized representative present your case for review. An authorized representative must have Power of Attorney from you in order to appear on your behalf. Further, your representative must be in compliance with the Ethics in Government Act which restricts appearances by former Tax Department employees. A summary of these restrictions is included on the back of Form POA-1, *Power of Attorney*.

Mail your return and any attachments in the preaddressed envelope that came with your tax packet.* If you do not have one, address your envelope —

STATE PROCESSING CENTER PO BOX 61000 ALBANY NY 12261-0001

*If you use a private delivery service instead of the U.S. Postal Service, see Private delivery services on page 12.